

## ASSEMBLY INSTRUCTIONS COASTER FINE FURNITURE



Fine Furniture for every stage of life

706207(B1&B2) *End Table* 

REVISION 0: 02/04/2025

PAGE 1 OF 3

COASTERFURNITURE.COM

## ITEM: 706207(B1&B2)

#### **ASSEMBLY INSTRUCTIONS**



#### **ASSEMBLY TIPS:**

- 1. Remove hardware from box and sort by size.
- 2. Please check to see that all hardware and parts are present prior to start of assembly.
- 3. Please follow attached instructions in the same sequence as numbered to assure fast & easy assembly.



#### **WARNING!**

- 1. Don't attempt to repair or modify parts that are broken or defective. Please contact the store immediately.
- 2. This product is for home use only and not intended for commercial establishments.



ASSEMBLY TIME

10 MINUTES

### **PARTS IDENTIFICATION**

**B1 (BOX 1)** 

1

**TOP** 



1PC

**B2 (BOX 2)** 

B LEG FRAME WITH LABEL "B"



1PC

C LEG FRAME WITH LABEL "C"

LONG BOLT

(M8 x 16 mm - BLK)



1PC

6PCS

2PCS

6PCS

## **HARDWARE IDENTIFICATION**

### Z-B2 (BOX 2) - HARDWARE PACK IS LOCATED IN 706207(B2)

1	(M6 x 16mm - BLK)	(a) [[]]]]]]]]
2	SHORT BOLT (M6 x 12mm - BLK)	
3	FLAT WASHER	0

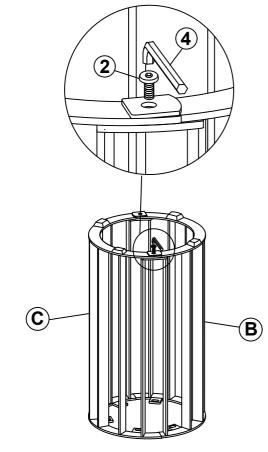


## ITEM: 706207(B1&B2)

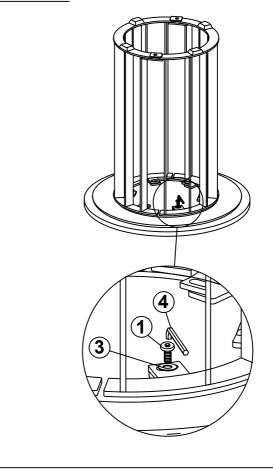
### **ASSEMBLY INSTRUCTIONS**



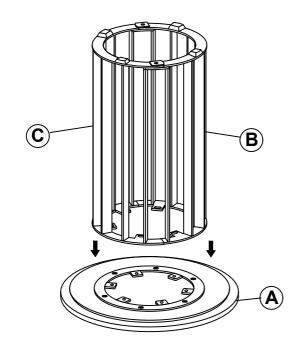




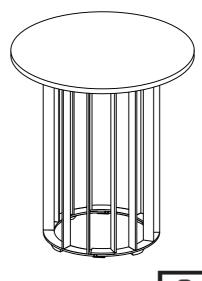
STEP 3



STEP 2



STEP 4



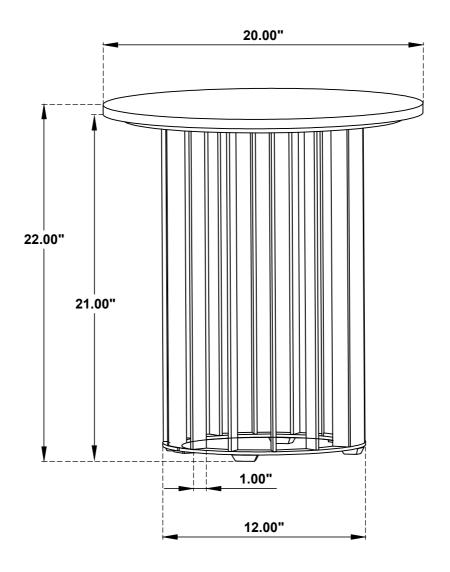


COASTERFURNITURE.COM

PAGE 3 OF 3

## ITEM: **706207(B1&B2)**





Note: Dimension tolerance ± 5%



## ASSEMBLY INSTRUCTIONS COASTER FINE FURNITURE



Fine Furniture for every stage of life

706208(B1&B2) *Coffee Table* 

REVISION 0: 02/04/2025

PAGE 1 OF 3

COASTERFURNITURE.COM

## ITEM: 706208(B1&B2)

#### **ASSEMBLY INSTRUCTIONS**



#### **ASSEMBLY TIPS:**

- 1. Remove hardware from box and sort by size.
- 2. Please check to see that all hardware and parts are present prior to start of assembly.
- 3. Please follow attached instructions in the same sequence as numbered to assure fast & easy assembly.



#### WARNING!

- 1. Don't attempt to repair or modify parts that are broken or defective. Please contact the store immediately.
- 2. This product is for home use only and not intended for commercial establishments.



ASSEMBLY TIME

**MINUTES** 10

### PARTS IDENTIFICATION

### **B1 (BOX 1)**

**TOP** 



1PC

#### B2 (BOX 2)

**LEG FRAME WITH LABEL "B"** В



1PC

**LEG FRAME WITH LABEL "C"** C

(4mm - BLK)



1PC

### HARDWARE IDENTIFICATION

### Z-B2 (BOX 2) - HARDWARE PACK IS LOCATED IN 706208(B2)

1	LONG BOLT (M6 x 16mm - BLK)	6PCS
2	SHORT BOLT (M6 x 12mm - BLK)	2PCS
3	FLAT WASHER (M8 x 16 mm - BLK)	6PCS
4	ALLEN WRENCH	1PC

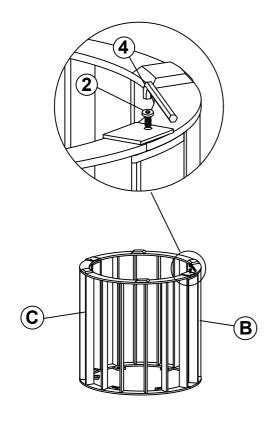
1PC

## ITEM: 706208(B1&B2)

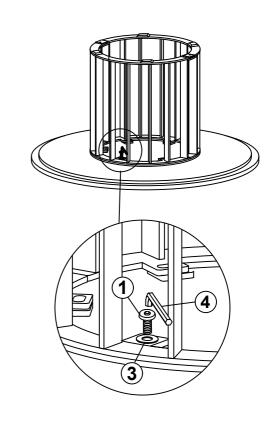
## **ASSEMBLY INSTRUCTIONS**

# COASTER

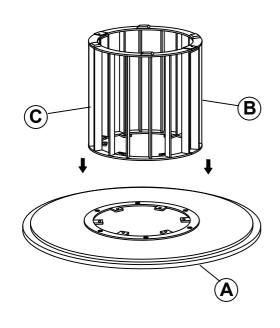
### STEP 1



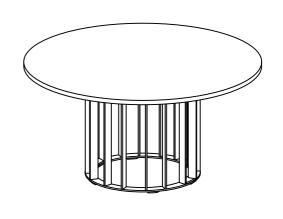
STEP 3



STEP 2



STEP 4



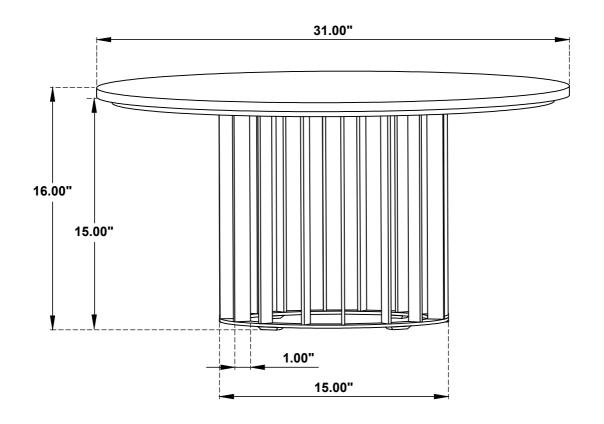


COASTERFURNITURE.COM

PAGE 3 OF 3

## ITEM: 706208(B1&B2)





Note: Dimension tolerance ± 5%