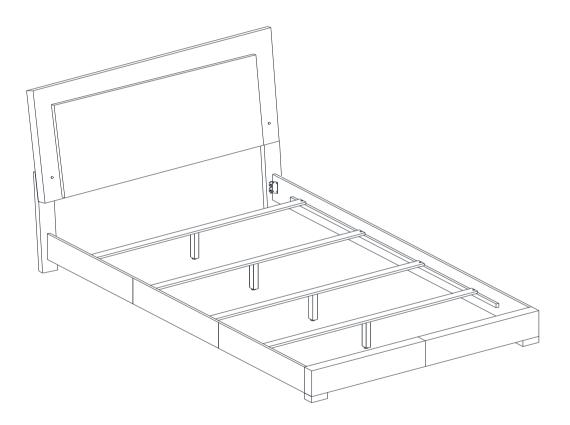


# ASSEMBLY INSTRUCTIONS COASTER FINE FURNITURE



Fine Furniture for every stage of life

203500Q (B1&B2) Queen Bed

REVISION 0: 07/09/2015 REVISOIN 1: 07/25/2019

# ITEM: 203500Q (B1&B2)



### **ASSEMBLY INSTRUCTIONS**

#### **ASSEMBLY TIPS:**

- 1. Remove hardware from box and sort by size.
- 2. Please check to see that all hardware and parts are present prior to start of assembly.
- 3. Please follow attached instructions in the same sequence as numbered to assure fast & easy assembly.



#### **WARNING!**

- 1. Don't attempt to repair or modify parts that are broken or defective. Please contact the store immediately.
- 2. This product is for home use only and not intended for commercial establishments.

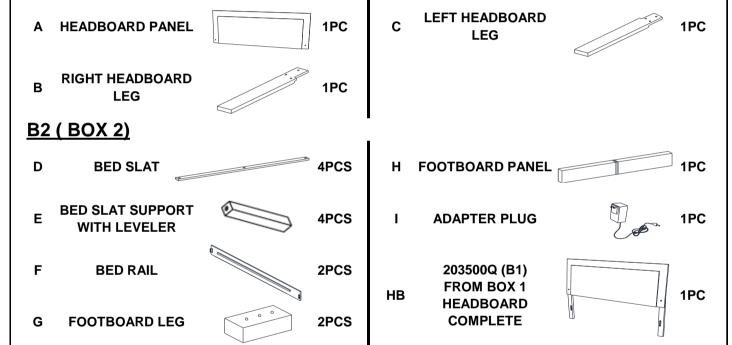


ASSEMBLY TIME

20 MINUTES

## **PARTS IDENTIFICATION**

### **B1 (BOX 1)**



#### NOTE:

Phillips head screw driver is required in the assembly process; however, manufacturer does not provide this item.

PAGE 2 OF 5

# ITEM: 203500Q (B1&B2)



#### **ASSEMBLY INSTRUCTIONS**

#### **ASSEMBLY TIPS:**

- 1. Remove hardware from box and sort by size.
- 2. Please check to see that all hardware and parts are present prior to start of assembly.
- 3. Please follow attached instructions in the same sequence as numbered to assure fast & easy assembly.



#### **WARNING!**

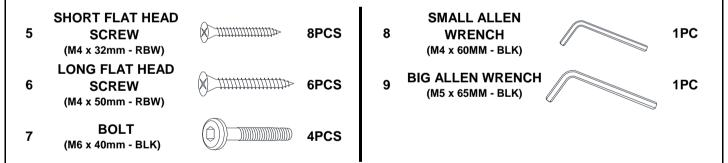
- 1. Don't attempt to repair or modify parts that are broken or defective. Please contact the store immediately.
- 2. This product is for home use only and not intended for commercial establishments.

### **HARDWARE IDENTIFICATION**

### Z-B1 (BOX 1) - HARDWARE PACK IS LOCATED IN 203500Q (B1)

1 BOLT (M6 x 30mm - BLK) 6PCS 3 FLAT WASHER (1/4" X 13mm - BLK) 6PCS
2 ALLEN WRENCH (M4 x 60mm - BLK) 1PC 4 LOCK WASHER (1/4" - BLK) 6PCS

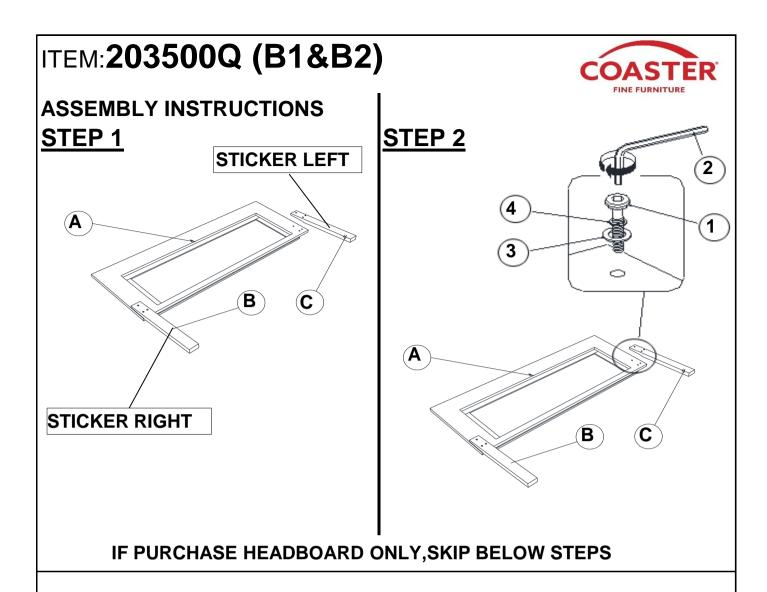
### Z-B2 (BOX 2) - HARDWARE PACK IS LOCATED IN 203500Q (B2)



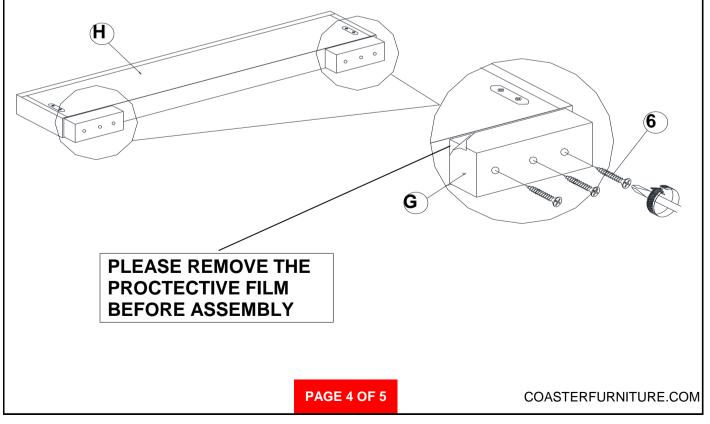
#### NOTE:

Phillips head screw driver is required in the assembly process; however, manufacturer does not provide this item.

PAGE 3 OF 5





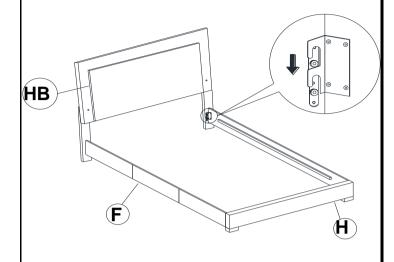


# ITEM:203500Q (B1&B2)

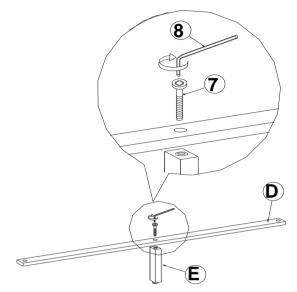
# COASTER

## **ASSEMBLY INSTRUCTIONS**

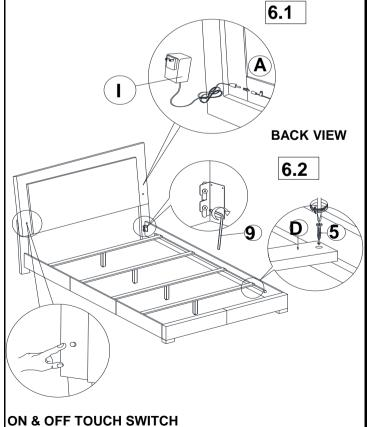
## STEP 4



## STEP 5

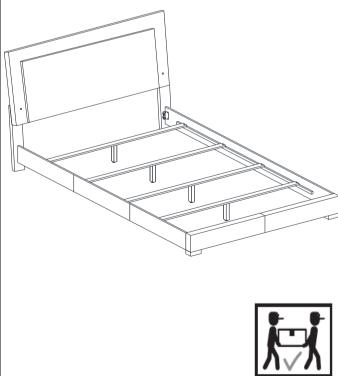


## STEP 6



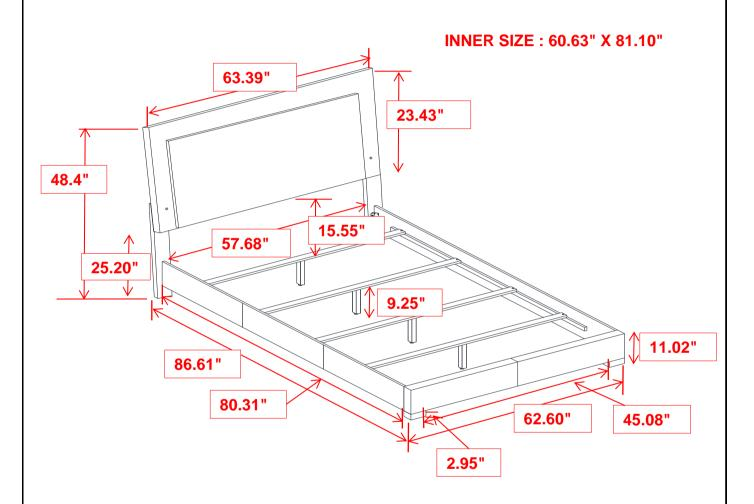
# STEP 7 COMPLETE

PAGE 5 OF 5



# ITEM:203500Q (B1&B2)





Note: Dimension tolerence ± 5%