Ideal WashStation™ 4D SPECIFICATIONS



IWA-4-D-BA



Natural Golden Bamboo / Exclusive Gray Resin

IWA-4-D-GT



IWA-4-D-WH



Designer White Resin

IWA-4-D-GR



Specifications

Double bowl Users: 1 Wash Tools included: Four Galley Tap recommended: One Outside dimensions: 45 1/2" x 19 1/2" x 10 5/16" Countertop cutout: 44 1/2" x 18" Basin area: 21 7/8", 21 7/8" x 16" Minimum cabinet size: 48" or 120cm

Basin (KSO-4-D-SS)

16GA 316L stainless steel indoor/outdoor SilentArmor™ sound reduction technology Angel finish Two tier design Star™ groove pattern Center drains Drain covers included Limited Lifetime Warranty Made in the USA ASME A112.19.3/CSA B45.4 certified

Wash Tools included (WKT-4T)



(1) Upper Tier

Drying Rack 9 1/4" x 18"

DR-09-U-xx







(1) Lower Tier Wash Caddy 6" x 17" WC-06-L-xx

(1) Lower Tier Wash Bowl 12" x 17" WB-12-L-xx

(1) Upper Tier Utensil Caddy 6" x 18" UC-06-U-xx

Personalize Your IWA-4-D


Add 7-12" length Add 1-6" length Add 18" DryDock Add 12" DryDock

Apron front 9" height

Galley Tap collection Optional Culinary Tools *Color coded labels available

Upper Deck™

Upper Deck cover set UD-4-2P-GT/BA/GR/WH Graphite, Bamboo, Gray or White Resin




Upper Deck sections Graphite, Bamboo, Gray or White Resin





UD-12-I-GT/BA/GR/WH





Bottom Grate set BG-4-D-2-SS Stainless Steel



Manual Strainer Basket M-DRN-MSS Angel Finish 304 Stainless Steel Disposal Flange Strainer Basket G-DRN-MSS Angel Finish 304 Stainless Steel





Auto Strainer Basket Angel Finish 304 Stainless Steel with Polished or Matte knob





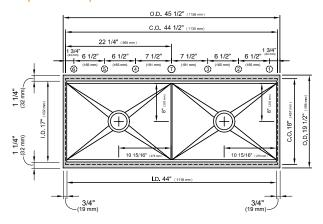


A-DRN-PSS A-DRN-MSS

Ideal WashStation™ 4D SPECIFICATIONS



Tap Hole Specifications



C.O. 18" (457 mm) 1/2" (13 mm) REVEAL FRONT AND BACK 10"(254 I.D. 16" (406 mm)

SUGGESTED GALLEY TAP AND TAP ACCESSORIES PLACEMENT GUIDE

SudaeSteu Gallettey TAP AND TAP ACCESSORIES PLACEMENT GDIDE

(Recommendations are based on installing 3 or more Tap accessories)

Suggested maximum inside corner radius of countertop cutout 3/8"

© Galley 1ap 1 3/8" min hole diameter (1 1/2" min hole diameter for fast water jet cut)

© Galley 1ap 1 3/8" min hole diameter for Galley Automatic Strainer Basket knob 1" min and 1 3/8" max hole diameter

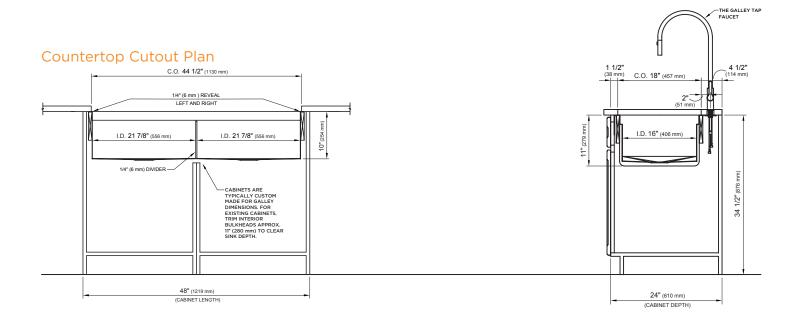
© Galley Hole & Cold Tap 1 3/8" min hole diameter or Galley Automatic Strainer Basket knob 1" min and 1 3/8" max hole diameter

© Galley Hole & Cold Tap 1 3/8" min hole diameter (1 1/2" min hole diameter for fast water jet cut)

Center Tap hole diameters 2" behind cutout

Note: Galley Hole & Cold Tap 1 accessives a minimum 8" (learance to center if installed to the right of the Galley Tap

Note: Galley Hot & Cold Tap requires a minimum 8" clearance to center if installed to the right of the Galley Tap
Note: For installation where the drain is on the left side, simply reverse placements of Tap and Tap Accessories



STAINLESS STEEL COMPLIANCE ASME A112. 19.3-2008/CSA B45.4-08

WE RESERVE THE RIGHT TO MAKE REVISIONS WITHOUT NOTICE IN THE DESIGN OF PRODUCTS OR IN PACKAGING UNLESS THIS RIGHT HAS SPECIFICALLY BEEN WAIVED AT THE TIME THE ORDER IS ACCEPTED.

DWG and DXF templates available on our website:

The Galley.com/specifications

Questions? For additional assistance, please contact The Galley's Customer Service Department at 800.375.4255