# IWS 4S + DryDock<sup>™</sup> 12 in stock THEGAL **SPECIFICATIONS**



#### IWS-4-S-DD-12-S-BA



# IWS-4-S-DD-12-S-GT



#### IWS-4-S-DD-12-S-WH



Designer White Resin\*

#### IWS-4-S-DD-12-S-GR



Exclusive Gray Resin\*

## **Specifications**

Single bowl Users: 1 Culinary Tools included: Five DryDock Tool included: One Galley Tap recommended: One Outside dimensions: 57 1/2" x 19 1/2" x 2 1/16" Countertop cutout: 56 1/2" x 18" Minimum cabinet size: 60" or 150cm Minimum clearance required for DryDock

below countertop: 2"

DryDock location: Drain side (S)

# Culinary Tools included (CKT-12)



(1) Upper Deck

Section<sup>†</sup> 12" x 19"

UD-12-I-xx



Drying Rack 12 1/4" x 18"

DR-12-U-xx



Cutting Board 12 1/4" x 18"

CB-12-U-xx



Platforms

P1-12-L-xx

12 1/4" x 17"



Colander

11" 7.2-qt

C1-11-0-ST



Mixing Bowl

11" 7.2-qt

B1-11-0-ST





**DryDock Tool** 

included (DR-12)

Drying Rack DR-12-L-xx

# Basin (KSO-4-S-DS-12-S-SS)

16GA 316L stainless steel indoor/outdoor SilentArmor™ sound reduction technology Angel finish Two tier design Star™ groove pattern Reversible side drain Drain cover included Limited Lifetime Warranty Made in the USA ASME A112.19.3/CSA B45.4 certified

<sup>†</sup> The Upper Deck requires a 1/4" clearance below the surface of the countertop. If the countertop thickness is 2cm or less, Bamboo Upper Deck sections will not have the needed clearance to function above the Upper Tier Culinary Tools.

Please refer to Culinary Kit Finish descriptions for planning.

Custom options are available for countertops that are 1/2" or less in thickness.

#### Personalize Your IWS-4-S-DD-12-S

Add 7-12" length Apron front 9" height Add 1-6" length Add 18" DryDock Center drain Add 12" DryDock

Galley Tap collection Optional Culinary Tools \*Color coded labels available

# Upper Deck™



(1) 12" Included in CKT

Upper Deck sections Graphite, Bamboo, Gray or White Resin





UD-12-I-GT/BA/GR/WH







Recommended Basin Accessories



Manual Strainer Basket M-DRN-MSS Angel Finish 304 Stainless Steel

Bottom Grate set BG-4-S-2-SS Stainless Steel

Disposal Flange Strainer Basket G-DRN-MSS Angel Finish 304 Stainless Steel





Auto Strainer Basket Angel Finish 304 Stainless Steel with Polished or Matte knob





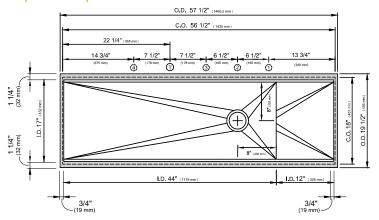


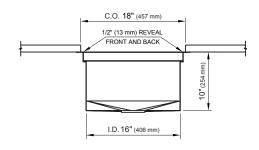
A-DRN-PSS A-DRN-MSS

# IWS 4S + DryDock™ 12 in stock THEGALI **SPECIFICATIONS**



### Tap Hole Specifications





#### SUGGESTED GALLEY TAP AND TAP ACCESSORIES PLACEMENT GUIDE

SUGGESTED GALLEY TAP AND TAP ACCESSORIES PLACEMENT GUIDE
(Recommendations are based on installing 3 or more Tap accessories. If installing a Galley Tap, Soap Dispenser, or Deck Switch only, use holes ① and ② Suggested maximum inside comer radius of countertop cutout 3/8"

③ Galley Tap 1 3/8" min hole diameter (1 1/2" min hole diameter for fast water jet cut)

③ Galley Deck Switch 1 3/8" min hole diameter or Galley Automatic Strainer Basket knob 1" min and 1 3/8" max hole diameter

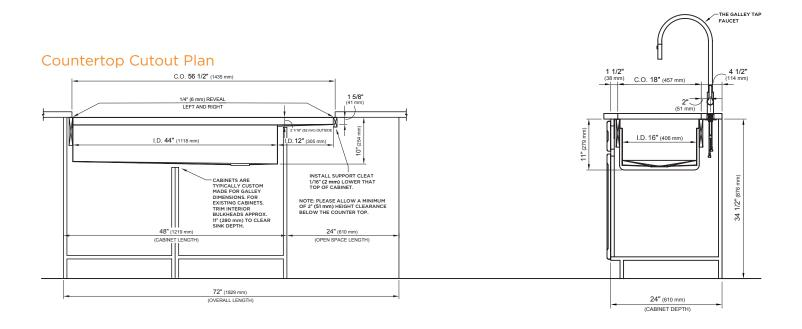
② Galley Hot & Cold Tap 1 3/8" min hole diameter (1 1/2" min hole diameter for fast water jet cut) or Galley Air Gap 1 3/8" min hole diameter

② Galley Soap Dispenser 1" min to 1 3/8" max hole diameter

Center Tap hole diameters 2" behind cutout

Note: Galley Hot & Cold Tap requires a minimum 8" clearance to center if installed to the right of the Galley Tap

**Note:** Galley Hot & Cold Tap requires a minimum 8" clearance to center if installed to the right of the Galley Tap Note: For installation where the drain is on the left side, simply reverse placements of Tap and Tap Accessories



#### STAINLESS STEEL COMPLIANCE ASME A112. 19.3-2008/CSA B45.4-08

WE RESERVE THE RIGHT TO MAKE REVISIONS WITHOUT NOTICE IN THE DESIGN OF PRODUCTS OR IN PACKAGING UNLESS THIS RIGHT HAS SPECIFICALLY BEEN WAIVED AT THE TIME THE ORDER IS ACCEPTED.

DWG and DXF templates available on our website:

The Galley.com/specifications