IWA 4S + DryDock™ 18 in stock THE **SPECIFICATIONS**



IWA-4-S-DD-18-S-BA



Natural Golden Bamboo / Exclusive Gray Resin

IWA-4-S-DD-18-S-GT



Graphite Wood Composite / Graphite Resin

IWA-4-S-DD-18-S-WH



IWA-4-S-DD-18-S-GR



Exclusive Gray Resin'

Specifications

Single bowl Users: 1 Wash Tools included: Four DryDock Tool included: One Galley Tap recommended: One Outside dimensions: 63 1/2" x 19 1/2" x 2 1/16" Countertop cutout: 62 1/2" x 18" Minimum cabinet size: 66" or 165cm Minimum clearance required for DryDock below countertop: 2" DryDock location: Drain side (S)

Wash Tools included (WKT-4T)



Drying Rack 9 1/4" x 18"

DR-09-U-xx



6" x 17"

WC-06-L-xx

(1) Lower Tier

Wash Caddy



Wash Bowl

WB-12-L-xx

12" x 17'



(1) Upper Tier

Utensil Caddy 6" x 18' UC-06-U-xx





(1) Dual Tier DR-18-D-xx

Basin (KSO-4-S-DS-18-S-SS)

16GA 316L stainless steel indoor/outdoor SilentArmor™ sound reduction technology Angel finish Two tier design Star™ groove pattern Reversible side drain Drain cover included Limited Lifetime Warranty Made in the USA ASME A112.19.3/CSA B45.4 certified

Personalize Your IWA-4-S-DD-18-S

Add 7-12" length Apron front Add 1-6" length 9" height Add 18" DryDock Center drain Add 12" DryDock

Galley Tap collection Optional Culinary Tools *Color coded labels available

Upper Deck™ Upper Deck cover set UD-4-18-3P-GT/BA/GR/WH Graphite, Bamboo, Gray or White Resin



Upper Deck sections Graphite, Bamboo, Gray or White Resin









UD-18-I-GT/BA/GR/WH UD-12-I-GT/BA/GR/WH

Recommended Basin Accessories

Bottom Grate set BG-4-S-2-SS Stainless Steel



Manual Strainer Basket M-DRN-MSS Angel Finish 304 Stainless Steel Disposal Flange Strainer Basket G-DRN-MSS Angel Finish 304 Stainless Steel





Auto Strainer Basket Angel Finish 304 Stainless Steel with Polished or Matte knob





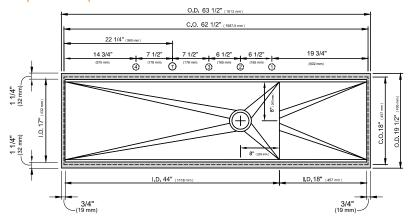


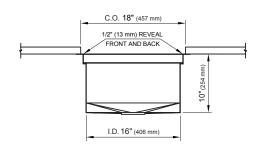
A-DRN-PSS A-DRN-MSS

IWA 4S + DryDock™ 18 in stock THEGALL **SPECIFICATIONS**



Tap Hole Specifications





SUGGESTED GALLEY TAP AND TAP ACCESSORIES PLACEMENT GUIDE

SUGGESTED GALLEY TAP AND TAP ACCESSORIES PLACEMENT GUIDE
(Recommendations are based on installing 3 or more Tap accessories. If installing a Galley Tap, Soap Dispenser, or Deck Switch only, use holes ① and ② Suggested maximum inside comer radius of countertop cutout 3/8"

③ Galley Tap 1 3/8" min hole diameter (1 1/2" min hole diameter for fast water jet cut)

③ Galley Deck Switch 1 3/8" min hole diameter or Galley Automatic Strainer Basket knob 1" min and 1 3/8" max hole diameter

② Galley Hot & Cold Tap 1 3/8" min hole diameter (1 1/2" min hole diameter for fast water jet cut) or Galley Air Gap 1 3/8" min hole diameter

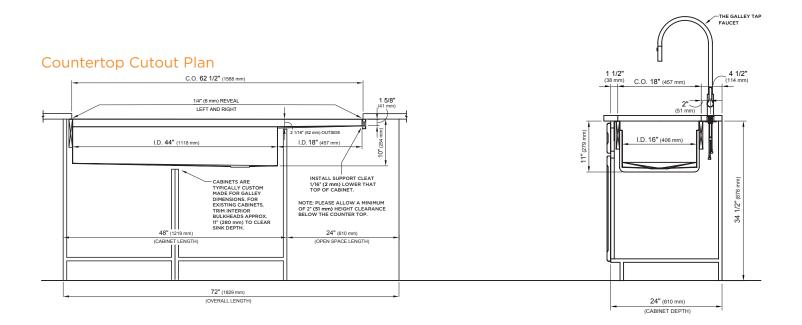
② Galley Soap Dispenser 1" min to 1 3/8" max hole diameter

Center Tap hole diameters 2" behind cutout

Note: Galley Hot & Cold Tap requires a minimum 8" clearance to center if installed to the right of the Galley Tap

Note: Galley Hot & Cold Tap requires a minimum 8" clearance to center if installed to the right of the Galley Tap

Note: For installation where the drain is on the left side, simply reverse placements of Tap and Tap Accessories



STAINLESS STEEL COMPLIANCE ASME A112. 19.3-2008/CSA B45.4-08

WE RESERVE THE RIGHT TO MAKE REVISIONS WITHOUT NOTICE IN THE DESIGN OF PRODUCTS OR IN PACKAGING UNLESS THIS RIGHT HAS SPECIFICALLY BEEN WAIVED AT THE TIME THE ORDER IS ACCEPTED.

DWG and DXF templates available on our website:

The Galley.com/specifications

Questions? For additional assistance, please contact The Galley's Customer Service Department at 800.375.4255