

XOU30BWDDGO

UNDERCOUNTER COMBO BEVERAGE CENTER & WINE COOLER **GLASS OVERLAY**





Zero clearance hinges for a flush installation

Fully extending telescoping racks and shelves

Individual digital touch contols

Individual door locks

30" UNDERCOUNTER COMBO UNIT with OVERLAY FRAME DOORS

THE ULTIMATE IN CONVENIENT ENTERTAINING -YOUR FAVORITE VINTAGES AND ICY COLD BEVERAGES READY TO SERVE, JUST WHERE YOU WANT THEM

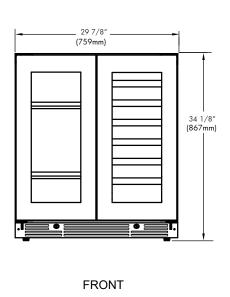
Your XO French Door Combo Unit has the ability to store both wine at 41° to 64° F ready to serve and icy cold beverages from 34° to 50°F in the same compact system. Designed to fit under a counter and where ever your life takes you.

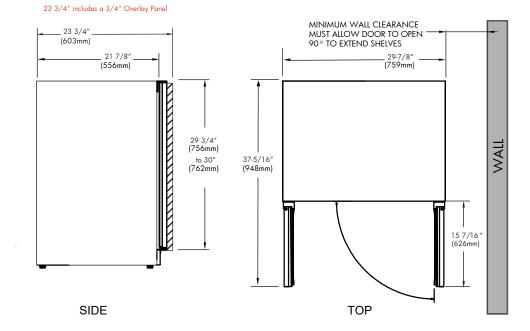
WORLD CLASS SERVICE | COMPREHENSIVE WARRANTIES OUR LASTING COMMITMENT TO YOU











FEATURES

CAPACITY

Full extension shelves and racks hold: (28) 750ml bottles at 41° to 64°F (66) 12oz cans at 34° to 50°F

Zero clearance hinges for flush integration* Secure door lock

Full extension shelves and racks

Library quiet 39 dBA operation

Elegant tri-color interior illumination

Intuative digital touch controls

6-1/2' Power Cord with low profile 90° flat plug

Low E Glass blocks harmful UV light

Alarm Functions

Energy Saver and Sabbath Mode

* Note: zero clearance hinges are visible just above and below the door panel



xoappliance.com | 800.966.8300

SPECIFICATIONS

ELECTRICAL 120V 60HZ 4.35 AMP*

DIMENSIONS H 34 1/8"

W 29 7/8"

D 23 3/4" (w 3/4" finish panel)

ROUGH IN H 34 1/4" min

W 30" D 24"

REFRIGERANT R600A

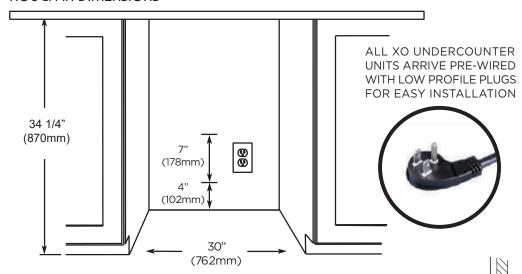


Watch the Video on YouTube CLICK ON THE IMAGE



XO is exclusively distributed by EASTERN MARKETING CORP. 24 Eisenhower Parkway Roseland, NJ 07068

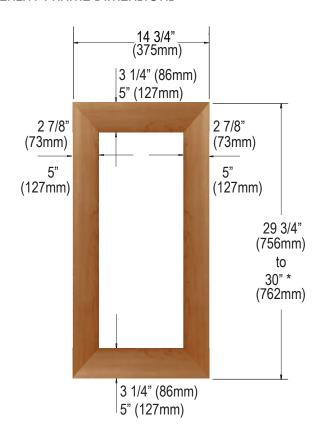
ROUGH IN DIMENSIONS



NEED MORE SPACE -CUT INTO AN ADJOINING CABINET TO REACH AN OUTLET THERE



OVERLAY FRAME DIMENSIONS

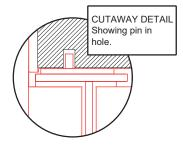


Door Swing

Clearance
Gap

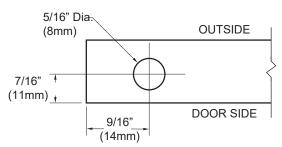
WHEN INSTALLING WITH
THE HINGE SIDE NEXT TO A WALL LEAVE ADEQUATE SPACE FOR
CABINET HANDLES

DOOR MUST BE ABLE TO OPEN A MINIMUM OF 90°.



TO ACCOMMODATE THE HINGE PINS ON THE HINGE SIDE OF THE PANEL Drill a hole at least 5/16" in diameter and 1" deep into the top and bottom of the frame in the location shown.

9/16" in from the edge and 7/16" out from the unfinisihed side facing the door.



THE DOOR STOP IS SET AT 110° BUT CAN BE RESET TO 90° OR 140°.

IF THE DOOR CANNOT OPEN FULLY YOU CANNOT EXTEND THE RACKS.



xoappliance.com | 800.966.8300