

UNDERCOUNTER REFRIGERATOR - OVERLAY

TUR-15-R-OG-A, TUR-15-L-OG-A - GLASS DOOR TUR-15-R-OP-A, TUR-15-L-OP-A - SOLID DOOR









Good things come in small packages. The True Professional Series® 15" Undercounter Refrigerators incorporate all the outstanding features of the 24" models, with the added flexibility of their compact size. The perfect combination of powerful performance with universal styling, the True Undercounter Refrigerator is an elegant addition to any space in your home.

Overlay Panel Left Hinged TUR-15-L-OP-A

Overlay Panel Right Hinged TUR-15-R-OP-A

TUR-15-L-OG-A

Overlay Glass Right Hinged TUR-15-R-OG-A

*Shown with custom panel & handle provided by others

SPECIFICATIONS

Width	Depth [†]	Height	Shelves	Opening Width	Opening Depth	Opening Height	Crated Weight
147⁄8	237⁄8	34¼	2	15"	24"	34½"	145

†Depth includes ¾ for overlay Panel (provided by others).

EXCEPTIONAL FEATURES

- Industry exclusive, 300-series stainless steel interior, black vinyl exterior.
- Zero-clearance hinging allows for integrated installation.
- Patented TriLumina® LED lighting gently illuminates your product and allows you to choose from white, amber, or blue with the push of a button.
- Low-E, double pane, UV tinted glass.
- True Precision Control® with steel touch technology and readout provides digital accuracy.
- Balanced, forced-air refrigeration system enables rapid product pull down and even temperature throughout.
- 2 adjustable/removable stainless steel encapsulated glass shelves.
- TrueFlex® shelving system allows convertibility to a beverage center or wine cabinet.
- Star-K compliant.
- UL rated for outdoor use.

ELECTRICAL REQUIREMENTS

Voltage: 115/60/1

Amps: 1.9

Power Cord Length: 8'

Annual kWh Consumption: 315





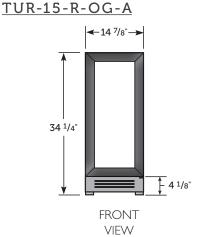
As we strive for continuous improvement, specifications are subject to change without notice.

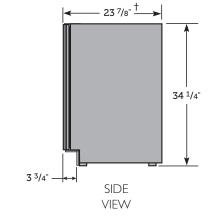


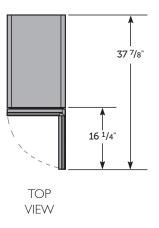
UNDERCOUNTER REFRIGERATOR - OVERLAY

TUR-15-R-OG-A, TUR-15-L-OG-A - GLASS DOOR TUR-15-R-OP-A, TUR-15-L-OP-A - SOLID DOOR

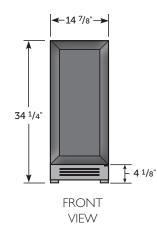
PLAN VIEWS

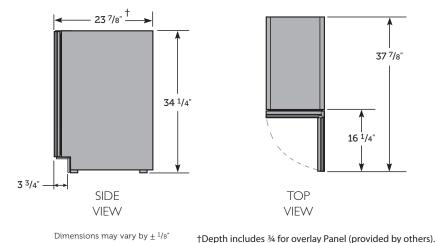


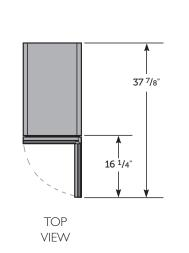




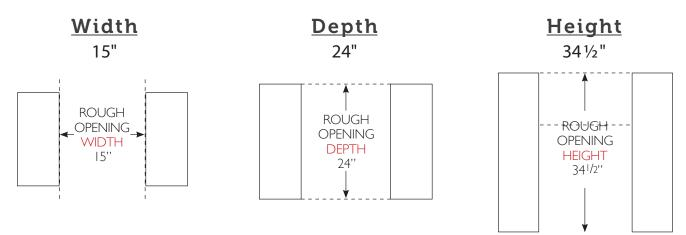
TUR-15-R-OP-A







OPENING DIMENSIONS



Additional information can be found on our website true-residential.com/support.