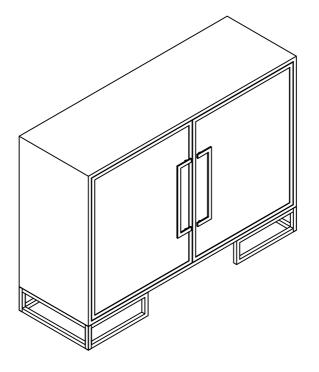


ASSEMBLY INSTRUCTIONS COASTER FINE FURNITURE



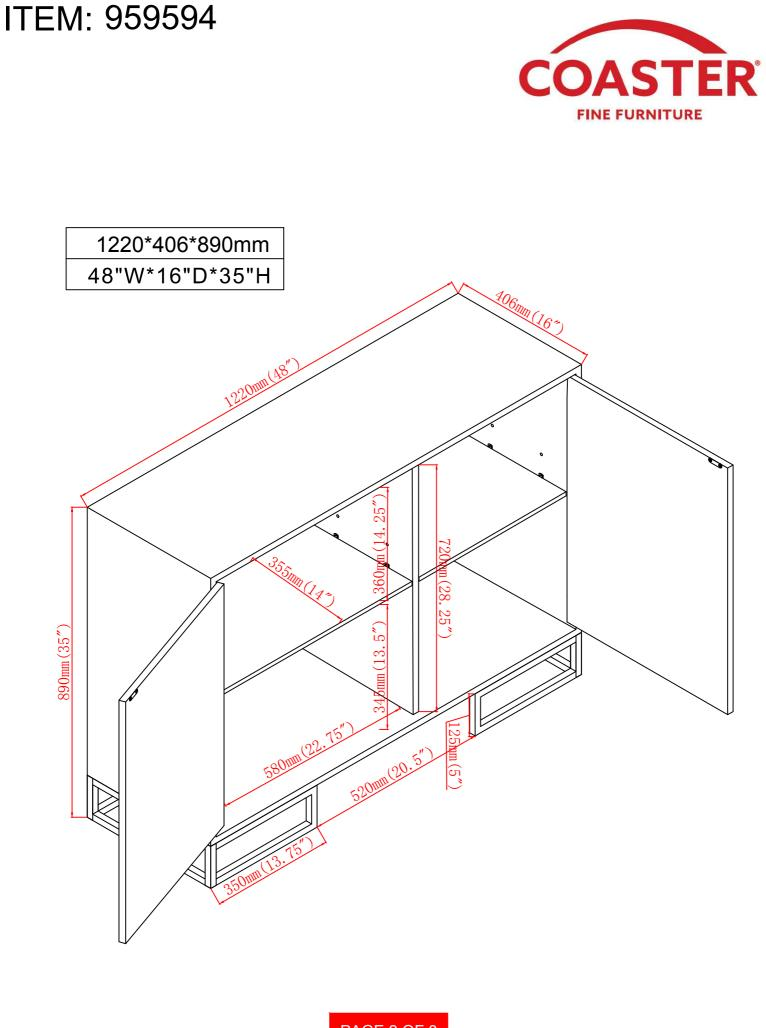
Fine Furniture for every stage of life



COASTERFURNITURE.COM

REVISION 0 : 07/06/2021

PAGE 1 OF 3



ITEM: 959594



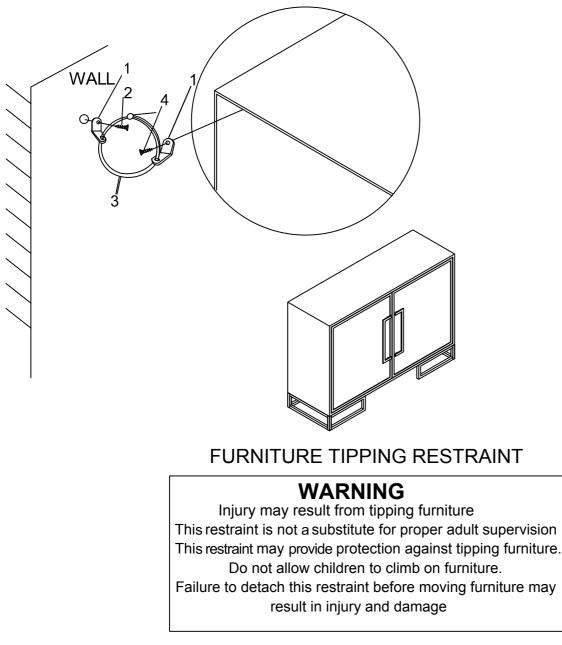
Please install the Anti tipping hardware as shown in the drawing - this can help to prevent any tipping issues.

NO.	DESCRIPTION	FIGURE	SIZE	Q'TY
1	PLUG	<u>چ</u>		2PCS
2	LARGE SCREW	} ™₩₩₩	Ø8x2"	1PC
3	TIGHTWIRE	0		1PC
4	SHORT SCREW	₿uuum	Ø8x3/4"	1PC

HARDWARE PACKAGE

Ζ

ATTENTION: Anti tipping safeguard



PAGE 3 OF 3

COASTERFURNITURE.COM