VCI6B30ZS 30-INCH CUSTOM INSERT

MASTERPIECE® SERIES







FEATURES & BENEFITS

- Suitable for standard cabinet depth applications
- Four fan speeds
- Built-in 'clean filter' reminder light illuminates after 40 hours of operation
- Auto mode allows the hood to adjust its speed according to the cooking style
- Delayed shut-off tackles lingering odors for up to 10 minutes
- Powerfully quiet® ventilation systems
- Equipped with the Thermador Connected Experience by Home $\mathsf{Connect}^{\scriptscriptstyle\mathsf{TM}}$

ACCESSORIES (OPTIONAL)	
Recirculation Kit	N/A
Replenishment Charcoal Filter Set	CHFVCI30ZS

Remote Control Panel

REMCPW - Ability to vertically install on cabinetry or wall to control hood in a convenient location





Installed in skirted cabinets

GENERAL PROPERTIES	
Operating Mode	Ducted or Recirculating
Maximum CFM (Blower)	600 CFM
Motor Location	Integrated Motor
Number of Speed Settings	4-Stage
CFM (HVI)	520 HS / 170 WS
Sones (HVI)	10.5 HS / 0.8 WS
Number of Lights	2
Bulb Type	LED
Light Lumens	100 – 150
Light Color	3500 – 4000°K
Total Power of the Lamps	6 W
Damper Included	Yes
Grease Filter Material	Dishwasher Safe Aluminum
Grease Filter Type	Perimetric
Home Connect™ (Wi-Fi Enabled)	Yes
TECHNICAL DETAILS	
Watts	338 W
Current	15 A
Volts	120 V
Frequency	60 Hz
Plug Type	Hardwire
Power Cord / Conduit Length	N/A
DIMENSIONS & WEIGHT	
DIMENSIONS & WEIGHT	
Overall Appliance Dimensions (Width of Canopy Included) (HxWxD) (in)	10 1/2 " × 26 1/2 " × 10 5/8 "
Overall Appliance Dimensions	
Overall Appliance Dimensions (Width of Canopy Included) (HxWxD) (in) Required Distance Above Gas / Electric Cooking	10 5/8"
Overall Appliance Dimensions (Width of Canopy Included) (HxWxD) (in) Required Distance Above Gas / Electric Cooking Surface	10 5/8" 24" Electric / 30" Gas
Overall Appliance Dimensions (Width of Canopy Included) (HxWxD) (in) Required Distance Above Gas / Electric Cooking Surface Diameter of Air Duct (Top)	10 5/8" 24" Electric / 30" Gas 8"



Installed in European style cabinets

HS=High Speed, WS=Working Speed

Page 1 of 2 10 / 21

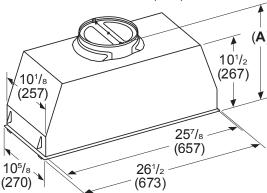
VCI6B30ZS 30-INCH CUSTOM INSERT

MASTERPIECE® SERIES

Thermador.**

HOOD DIMENSIONS

Measurements in inches (mm)

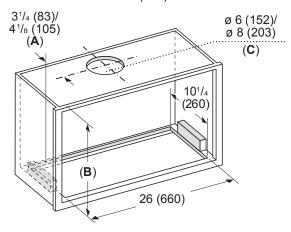


A: Total height

- With 6" duct transition = $12^{3}/_{4}$ " (324 mm)
- With 8" duct transition = $12^5/8$ " (321 mm)

CUTOUT FOR INSERT

Measurements in inches (mm)



A: Location of duct opening (from back inside edge of cabinet)

B: Min. height for vertical discharge = 15" (381 mm), min. height for horizontal discharge or recirculation = 23" (584 mm)

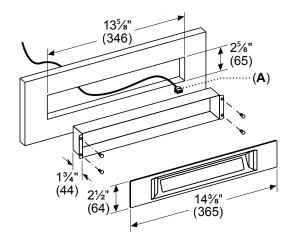
C: Pending model/blower size

OPTIONAL ACCESSORIES

REMOTE CONTROL PANEL REMCPW



Convenience at your fingertips: The remote control accessory offers the freedom to extend your hood controls to a more reachable spot



A: DBus Cable length: 30 feet (9180 mm) measurements in inches (mm)

These warranties give you specific legal rights and you may have other rights that vary from state to state. Limited warranty from date of purchase. For complete warranty details, refer to your Use & Care manual, or ask your dealer.

Specifications are for planning purposes only. Refer to installation instructions and consult your countertop supplier prior to making counter opening. Consult with a heating and ventilation engineer for your specific ventilation requirements. For the most detailed information, refer to installation instructions accompanying product or write to Thermador indicating the model number. Specifications are correct at time of printing. Thermador reserves the right to change product specifications or design without notice. Some models are certified for use in Canada. Thermador is not responsible for products that are transported from the U.S. for use in Canada.

1 800 735 4328 | USA THERMADOR.COM | CANADA THERMADOR.CA | @2021 BSH HOME APPLIANCES CORPORATION. ALL RIGHTS RESERVED.

Page 2 of 2 10 / 21