

## ESW 6214

24 inch handleless warming drawer with the low temperature cooking function - much more than a warming drawer.



- Ultimate enjoyment with Low temperature cooking
- Versatile use thanks to four operating
- Convenient and easy Touch control
- Easiest handling Push2Open
- Safe is safe Timer function with automatic switch off

| EAN: 4002515386798 / material number:  | 09682560 |
|--|----------|
| E 114: 10020100001007 material nameon. | 00002000 |

| EAN: 4002515386798 / material number: 09682560             |                   |
|--|-------------------|
| Construction type  |                   |
| Gourmet drawer   | •                 |
| Design   |                   |
| PureLine   | <u> </u>          |
| Color  | Clean Touch Steel |
| ContourLine  | <u> </u>          |
| Control panel with sensor controls                         | <u>•</u>          |
| Control panel with text                                    |                   |
| No handles   | •                 |
| Convenience features                                       |                   |
| Prewarming of dishware                                     | <u> </u>          |
| Keeping food warm  | <u>•</u>          |
| Precise electronic temperature control from 104°F to 185°F | •                 |
| Operating modes  |                   |
| Warm cups  | <u>•</u>          |
| Warm plates  | <u>•</u>          |
| Keeping food warm  |                   |
| Slow roast   | •                 |
| Control panel  |                   |
| Fully telescopic runners for easy loading and unloading    |                   |
| Push2open mechanism  |                   |
| Stop programming/Timer function                            | <u>•</u>          |
| Capacity   | 6 place settings  |
| Cleaning convenience                                       |                   |
| Stainless steel front with Clean Touch Steel surface       | •                 |
| Flush control panel  | •                 |
| Safety   |                   |
| Cool front   | •                 |
| Safety cut-out   | •                 |
| Non-slip liner   | •                 |
| Technical data   | 22 4 (2 (727)     |
| Appliance width in in.(mm)                                 | 23 1/2 (595)      |
| Appliance height in in.(mm)                                | 5 5/8 (141)       |
| Appliance depth in in.(mm)                                 | 22 1/2 (570)      |
| Oven cavity volume in cu. ft. (I)                          | 0.71 (20.0)       |
| Useable interior height in in.(mm)                         | 3 1/4 (80)        |
| Total connected load in kW                                 | 1                 |
| Voltage in V   | 120               |
| Fuse rating in A   | 10                |
| Number of phases   | 1                 |
| Frequency in Hz  | 60                |
| Wire length in ft (m)                                      | 6 (2.0)           |
| Standard accessories                                       |                   |
| Non-slip liner   | 1                 |
|  |                   |

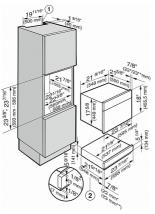
More information at www.MieleUSA.com

## Miele

## ESW 6214

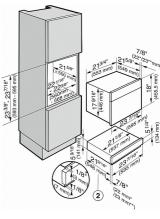
24 inch handleless warming drawer with the low temperature cooking function - much more than a warming drawer.





ESW 6114, ESW 6214 with DGC 6500/6600/6800 (Installation drawing) - USA

- 1) Vent cut-out for when appliance is installed in combination with a combination steam cooker with oven 2) Installation dimensions with plug power cord L = 7' 2 5/8" (2200 mm)
  \* Appliances with glass front
  \*\* Appliances with metal front
  For DGC 6805, cut-outs are required for the water supply and drain hoses (see the DGC 6805 Installation instructions).

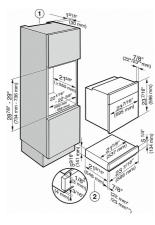


ESW 6114, ESW 6214 mit DG 6x00 / DG 6x0x (Installation drawing) - USA

- 2) Installation dimensions with plug power cord L = 7' 2 5/8" (2200 mm) \*Appliances with glass front \*\* Appliances with metal front
- 1 237/16" **(2**)

ESW 6114, ESW 6214 with H 6xxx BM, H 6xxx BP, M 61xx, M 62xx, 45 cm high (Installation drawing) - USA

- 1) Vent cut-out for when appliance is installed in combination with a self cleaning oven
  2) Installation dimensions with plug power cord L = 7' 2 5/8" (2200 mm)
  \* Appliances with glass front
  \*\* Appliances with metal front



ESW 6114, ESW 6214 with H 6xxx B(P), HxxxxB(P) 60 cm high (Installation drawing) - USA

- 1) Vent cut-out for when appliance is installed in combination with a self cleaning oven
  2) Installation dimensions with plug power cord L = 7' 2 5/8" (2200 mm)
  \* Appliances with glass front
  \*\* Appliances with metal front