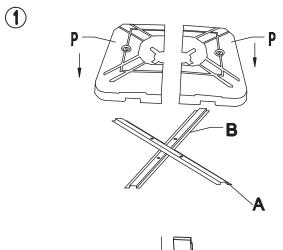


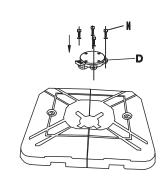
ASSEMBLY INSTRUCTIONS

UMBRELLA

PARTS Check that you've received all parts listed below.

		(0	
A 1PC	B 1 PC	C 1 PC	D 1 PC	E 1 PC	F 8 PCS
0					<u>ر</u> هــــــــــــــــــــــــــــــــــــ
G 8PCS	H 1 PC	I 1 PC	J 1 PC		K 1 PC

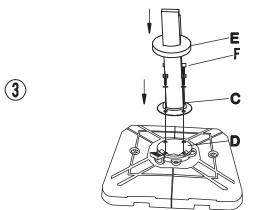




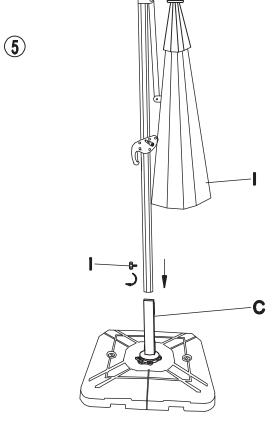
2

-K

٦

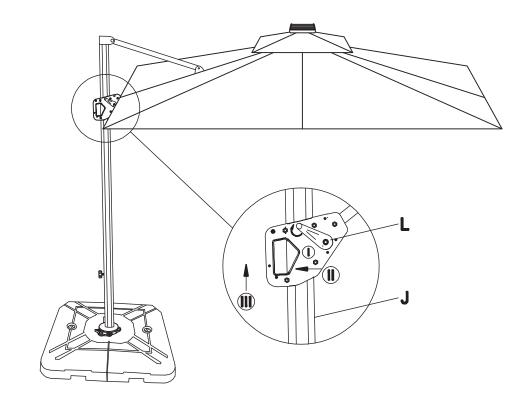


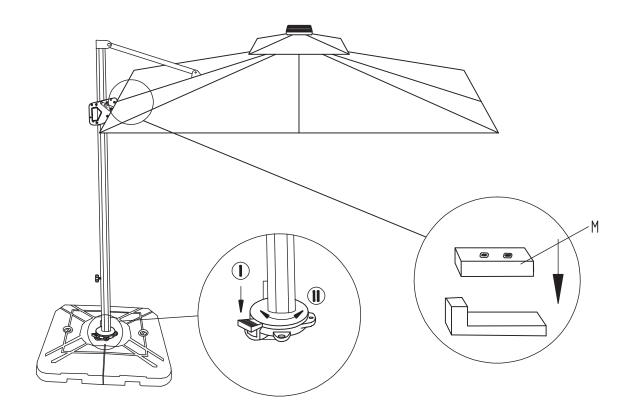
K



4

ſ





Need some help?

GIVE US A CALL: 1-888-980-5122 MON - FRI 8:30AM - 5:30PM (PT)



Outdoor furniture naturally weathers and shows color variation over time. We recommend the following care for the best results:

- Wipe with a soft cloth.
- Wash with mild soap and water as needed; do not use abrasive cleaners.
- Cover furniture with an outdoor cover (not included) when not in use.
- Store in a dry, covered area during inclement weather or winter season.



After assembly is completed, save these instructions and any included tools for future maintenance or re-assembly.

This product is intended for RESIDENTIAL USE ONLY and not for commercial use.

Enjoy.