Riverside FURNITURE

email: info@riverside-furniture.com

Bozeman **Bedroom** Assembly Instructions

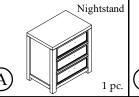
Made in Viet Nam

Page 1 of 1

Warning:

- Be sure to check all packing material carefully for small parts, which may have come loose inside the carton during shipment.
- To prevent possible scratches and damage, this furniture must be assembled on a soft surface such as a blanket or carpet.

Components and Hardware List Furniture tipping






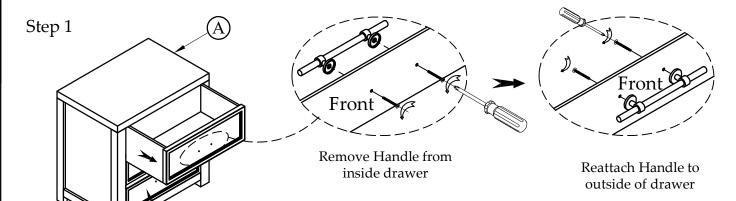








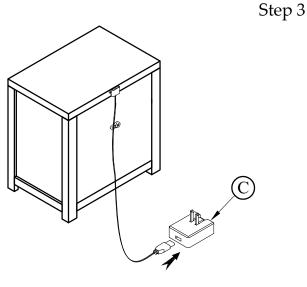


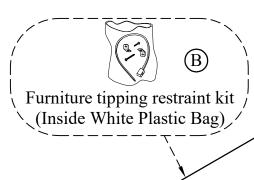


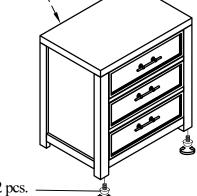
Attention:

- USB plug attached inside the drawer box
- Plug it into the USB to use

Step 2







Adjustable leveler 2 pcs. -

For product and personal safety, a Furniture Tipping Restraint kit has been included with this unit which can help to minimize the risk of the unit accidentally tipping forward, if used and properly installed per the manufacturer's instructions.

email: info@riverside-furniture.com

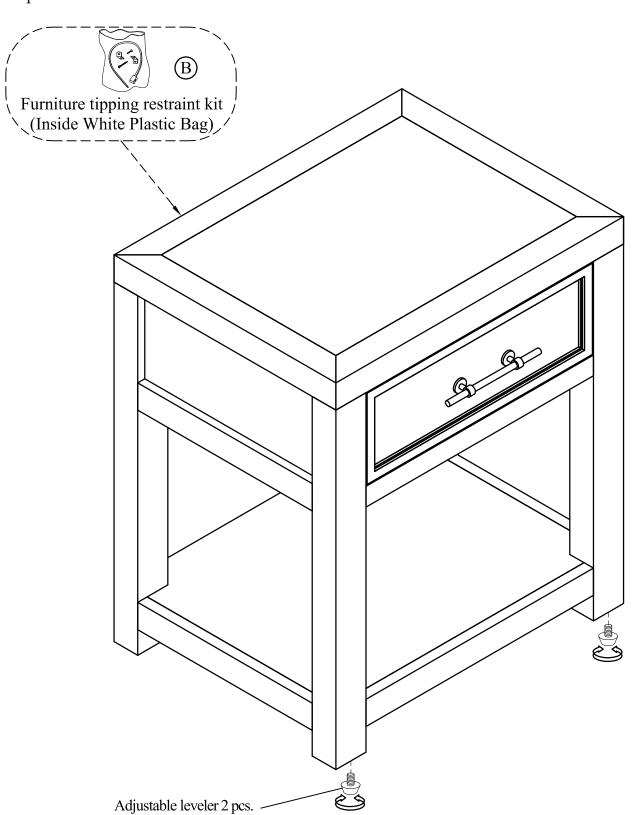
Bozeman Bedroom Assembly Instructions

Page 2 of 2

Made in Viet Nam

#50568 1-Drawer Nightstand

Step 3



For product and personal safety, a Furniture Tipping Restraint kit has been included with this unit which can help to minimize the risk of the unit accidentally tipping forward, if used and properly installed per the manufacturer's instructions.