### **T24UW905RP**

#### UNDER-COUNTER WINE RESERVE WITH GLASS DOOR

CUSTOM PANEL-READY - RIGHT HINGED







#### Also Available:

T24UW905LP – Left Hinged Custom Panel-Ready

T24UW925LS – Left Hinged with Professional Collection Handle

T24UW925RS – Right Hinged with Professional Collection Handle

T24UW915LS – Left Hinged with Masterpiece® Collection Handle

T24UW915RS – Right Hinged with Masterpiece® Collection Handle

#### **FEATURES & BENEFITS**

- Dual zone wine storage with adjustable temperature zones
- Full-extension wine racks
- UV resistant tempered glass door
- Soft Close door hinges for ultra-smooth closing of the door
- LED theater lighting
- Touch electronic controls for precise temperature management

GENERAL PROPERTIES	
Custom Panel-Ready	Yes
UV Resistant Glass Door	Yes
Reversible Door Swing	Left and Right Available
Soft Close Door Hinges	Yes
Lighting	Adjustable LED Lighting
Bottle Shelves	6
Shelf Material	Wenge Triangular Hardwood dowels w/ Aluminum Front Caps
Full Extension Wine Racks	Yes
Dual Zone Wine Storage	Yes
Door Open Alarm	Yes
Touch Electronic Controls	Yes
STAR-K Certified Sabbath Mode	Yes
CAPACITY	
Number of Bottles	41
TEMPERATURE RANGES	
Upper Zone	40°F (3°C) to 54°F (12°C
Lower Zone	40°F (4.5°C) to 64°F (18°C)
TECHNICAL DETAILS	
Watts (W)	150 W
Current (A)	15 Amp
Volts (V)	115 V
Frequency (Hz)	60 Hz
Power Cord Length (in.)	60"
Plug Type	120V 3-Wire
DIMENSIONS & WEIGHT	
Appliance Dimensions (H x W x D) (in.)	34 <b>3/8</b> "* x 23 <b>7/8</b> " x 23 <b>5/8</b> "
Required Cutout Size (H x W x D) (in.)	34 <b>1/2</b> "–35 <b>1/4</b> " × 24" × 24"
Net / Gross Weight (lbs.)	140 / 151 lbs.

# EFFICIENCY Annual Energy Consumption WARRANTY

Limited, Entire Appliance, Parts and Labor on any Part of the Refrigerator that Fails Because of a Manufacturing Defect

155 kWh

#### 2 Year

Limited Warranty for Sealed Refrigeration System\*\*; Parts and Labor

3rd to 6th Year

Limited Warranty for Sealed Refrigeration System\*; Parts Only

#### 7th to 12th Year

- \*Height adjustable + 1/2" (13 mm) with legs fully extended
- \*\*Sealed refrigeration system includes compressor, evaporator, condenser, dryer / strainer and connection tubing

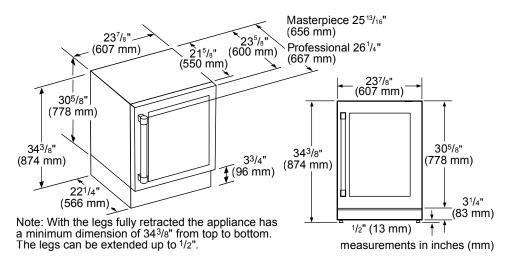
Page 1 of 4 2 / 25

### T24UW905RP UNDER-COUNTER WINE RESERVE WITH GLASS DOOR

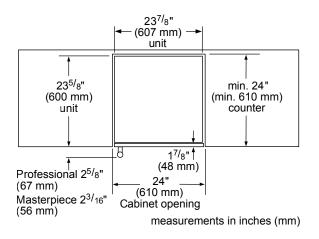
Thermador.\*\*

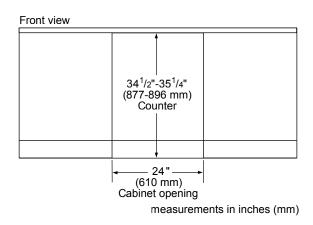
**CUSTOM PANEL-READY - RIGHT HINGED** 

#### **GLASS DOOR WINE RESERVE PRODUCT DIMENSIONS**

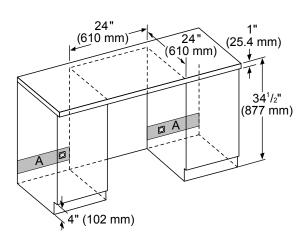


#### **GLASS DOOR WINE RESERVE CUTOUT DIMENSIONS**

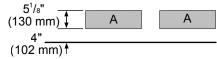




#### GLASS DOOR WINE RESERVE CUTOUT DIMENSIONS & ELECTRICAL LOCATION



A:
Recommended area for installation connection - a 2<sup>1</sup>/2" (63 mm) diameter hole is recommended. Location of power cord at base of the appliance.



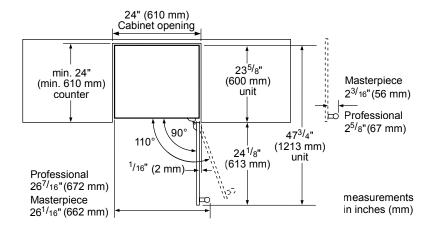
For flush installation, recommend outlet to be placed to the side of the unit and not directly behind.

measurements in inches (mm)

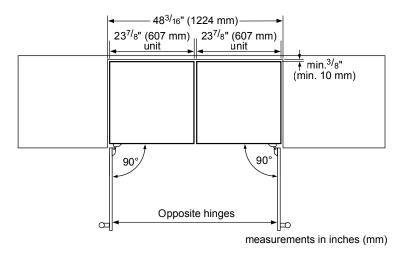
Page 2 of 4 2 / 25



#### **GLASS DOOR WINE RESERVE CUTOUT & DOOR SWING DIMENSIONS**



#### GLASS DOOR WINE RESERVE SIDE-BY-SIDE INSTALLATION



Page 3 of 4 2 / 25

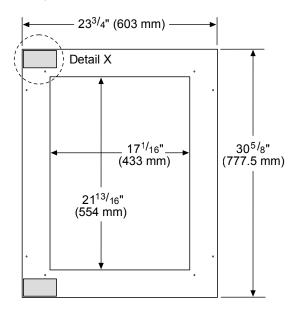
## T24UW905RP UNDER-COUNTER WINE RESERVE WITH GLASS DOOR



**CUSTOM PANEL-READY - RIGHT HINGED** 

#### GLASS DOOR WINE RESERVE CUSTOM PANEL OVERLAY DIMENSIONS

Overlay Panel - Rear View



#### Important:

- The thickness of the overlay panel must be <sup>3</sup>/<sub>4</sub>" (19 mm).
- Overlay panel must not weigh more than 10 lbs (4.54 kg).
- Overlay panel weighing more than recommended may cause damage to your appliance.
- To install the panel, use only the screws included in the "Installation Kit".

Create the custom overlay panel using the dimensions shown.

#### Important:

The following graphics show a custom panel for a door with hinges installed on the right-hand side. If your unit has hinges installed on the left-hand side, rotate the custom panel 180° so the markings will be on the left.

Detail X

1/4"

(7 mm)

2"

(3 mm)

(125 mm)

、1/<sub>2"</sub> (12 mm) measurements in inches (mm)

#### **ACCESSORIES (OPTIONAL)**

#### **HANDLES**

NOTE: Choose one handle for each glass door custom-panel ready model.



PR22HNDL25

Professional Collection Handle (25 13/16" wide)

MS22HNDL25

Masterpiece® Collection Handle (25 1/2" wide)

These warranties give you specific legal rights and you may have other rights that vary from state to state. Limited warranty from date of delivery. For complete warranty details, refer to your Use & Care manual, or ask your dealer.

Specifications are for planning purposes only. Refer to installation instructions and consult your countertop supplier prior to making counter opening. Consult with a heating and ventilation engineer for your specific ventilation requirements. For the most detailed information, refer to installation instructions accompanying product or write to Thermador indicating the model number. Specifications are correct at time of printing. Thermador reserves the right to change product specifications or design without notice. Some models are certified for use in Canada. Thermador is not responsible for products that are transported from the U.S. for use in Canada.

1 800 735 4328 | USA THERMADOR.COM | CANADA THERMADOR.CA | ©2025 BSH HOME APPLIANCES CORPORATION. ALL RIGHTS RESERVED.

Page 4 of 4 2 / 25