

30" Pro-Style Gas Range

PRGR34550SS



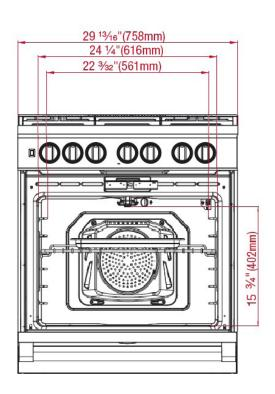
KEY FEATURES

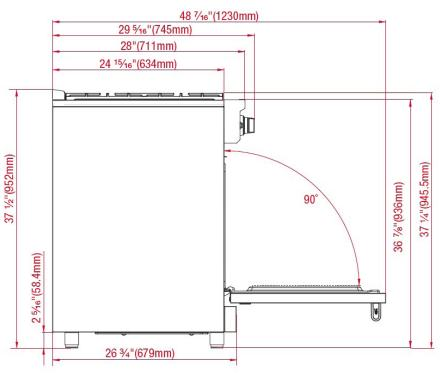
- 5 Gas Burners
 - Dual 20,000 BTU Power Burners Central Oval Burner 10,000 BTU
- Full Lower Extension Telescopic Rack
- 5.7 cu. ft. Oven Space
- 3 Wire Heavy Duty Racks with Wrap Around Metal Tines
- Gas Grates-Deeper & Wider than Any Other Competitor
- XL Cooktop Surface
- Auto Reignition

	GENERAL
Туре	Freestanding
Size	30"
Finish	Stainless Steel
Side Walls	Black
Control Type	Knob Control with Multifunctions
Illuminated Knobs	Yes
	UNCTIONS
Cooking Functions	5
Bottom Heater	Yes
Broiler	Yes
Broil	Gas
Convection Cooking	Yes
Convection Broiler	Yes
Convection Roast	Yes
SPECIAL FEATURES	
Simmering	Yes
Cavity Enameling Color	Black
Interior Oven Lights	2x Halogen
Sabbath Mode	Yes
Adjustable Feet	Yes
Anti-Tip (Tilting) Bracket	Yes
Auto Re-Ignition	Yes
Fuel Type	NG
	OVEN DOOR
Oven Glass Window	"O" Shaped Metal + Glass
Door Cooling System	Cool Door 4 Pane Heat-Resistant Glass (Fixed)
ACCESSORIES/ OVEN CAVITY	
ACCESSO	RIES/ UVEN CAVITY
Rack Positions	Stay In Self-clean—6 Levels
Rack Positions	Stay In Self-clean—6 Levels
Rack Positions Telescopic Pull-out Shelf System	Stay In Self-clean—6 Levels 1 Level (Full Lower Extension)
Rack Positions Telescopic Pull-out Shelf System Net Capacity cu. ft.	Stay In Self-clean—6 Levels 1 Level (Full Lower Extension) 5.7 cu. ft.
Rack Positions Telescopic Pull-out Shelf System Net Capacity cu. ft. Self-cleaning	Stay In Self-clean—6 Levels 1 Level (Full Lower Extension) 5.7 cu. ft. Yes
Rack Positions Telescopic Pull-out Shelf System Net Capacity cu. ft. Self-cleaning Meat Probe	Stay In Self-clean—6 Levels 1 Level (Full Lower Extension) 5.7 cu. ft. Yes Included
Rack Positions Telescopic Pull-out Shelf System Net Capacity cu. ft. Self-cleaning Meat Probe Broiler Pan	Stay In Self-clean—6 Levels 1 Level (Full Lower Extension) 5.7 cu. ft. Yes Included Included
Rack Positions Telescopic Pull-out Shelf System Net Capacity cu. ft. Self-cleaning Meat Probe Broiler Pan Side Trim Kit	Stay In Self-clean—6 Levels 1 Level (Full Lower Extension) 5.7 cu. ft. Yes Included Included Optional
Rack Positions Telescopic Pull-out Shelf System Net Capacity cu. ft. Self-cleaning Meat Probe Broiler Pan Side Trim Kit Griddle	Stay In Self-clean—6 Levels 1 Level (Full Lower Extension) 5.7 cu. ft. Yes Included Included Optional Optional
Rack Positions Telescopic Pull-out Shelf System Net Capacity cu. ft. Self-cleaning Meat Probe Broiler Pan Side Trim Kit Griddle Backguard	Stay In Self-clean—6 Levels 1 Level (Full Lower Extension) 5.7 cu. ft. Yes Included Included Optional Optional Optional
Rack Positions Telescopic Pull-out Shelf System Net Capacity cu. ft. Self-cleaning Meat Probe Broiler Pan Side Trim Kit Griddle Backguard LPG Conversion Kit	Stay In Self-clean—6 Levels 1 Level (Full Lower Extension) 5.7 cu. ft. Yes Included Included Optional Optional Optional Yes
Rack Positions Telescopic Pull-out Shelf System Net Capacity cu. ft. Self-cleaning Meat Probe Broiler Pan Side Trim Kit Griddle Backguard LPG Conversion Kit Wok Adapter Chromed Racks	Stay In Self-clean—6 Levels 1 Level (Full Lower Extension) 5.7 cu. ft. Yes Included Included Optional Optional Optional Yes Included 3 COOKTOP
Rack Positions Telescopic Pull-out Shelf System Net Capacity cu. ft. Self-cleaning Meat Probe Broiler Pan Side Trim Kit Griddle Backguard LPG Conversion Kit Wok Adapter Chromed Racks	Stay In Self-clean—6 Levels 1 Level (Full Lower Extension) 5.7 cu. ft. Yes Included Included Optional Optional Optional Yes Included 3
Rack Positions Telescopic Pull-out Shelf System Net Capacity cu. ft. Self-cleaning Meat Probe Broiler Pan Side Trim Kit Griddle Backguard LPG Conversion Kit Wok Adapter Chromed Racks	Stay In Self-clean—6 Levels 1 Level (Full Lower Extension) 5.7 cu. ft. Yes Included Included Optional Optional Optional Yes Included 3 COOKTOP
Rack Positions Telescopic Pull-out Shelf System Net Capacity cu. ft. Self-cleaning Meat Probe Broiler Pan Side Trim Kit Griddle Backguard LPG Conversion Kit Wok Adapter Chromed Racks Burner Configuration	Stay In Self-clean—6 Levels 1 Level (Full Lower Extension) 5.7 cu. ft. Yes Included Included Optional Optional Optional Yes Included 3 COOKTOP 5 Gas Burners
Rack Positions Telescopic Pull-out Shelf System Net Capacity cu. ft. Self-cleaning Meat Probe Broiler Pan Side Trim Kit Griddle Backguard LPG Conversion Kit Wok Adapter Chromed Racks Burner Configuration Front Left	Stay In Self-clean—6 Levels 1 Level (Full Lower Extension) 5.7 cu. ft. Yes Included Included Optional Optional Optional Yes Included 3 COOKTOP 5 Gas Burners 20,000 BTU
Rack Positions Telescopic Pull-out Shelf System Net Capacity cu. ft. Self-cleaning Meat Probe Broiler Pan Side Trim Kit Griddle Backguard LPG Conversion Kit Wok Adapter Chromed Racks Burner Configuration Front Left Rear Left	Stay In Self-clean—6 Levels 1 Level (Full Lower Extension) 5.7 cu. ft. Yes Included Included Optional Optional Optional Yes Included 3 COOKTOP 5 Gas Burners 20,000 BTU 4,000 BTU 20,000 BTU 8,000 BTU
Rack Positions Telescopic Pull-out Shelf System Net Capacity cu. ft. Self-cleaning Meat Probe Broiler Pan Side Trim Kit Griddle Backguard LPG Conversion Kit Wok Adapter Chromed Racks Burner Configuration Front Left Rear Left Front Right	Stay In Self-clean—6 Levels 1 Level (Full Lower Extension) 5.7 cu. ft. Yes Included Included Optional Optional Optional Yes Included 3 COOKTOP 5 Gas Burners 20,000 BTU 4,000 BTU 20,000 BTU
Rack Positions Telescopic Pull-out Shelf System Net Capacity cu. ft. Self-cleaning Meat Probe Broiler Pan Side Trim Kit Griddle Backguard LPG Conversion Kit Wok Adapter Chromed Racks Burner Configuration Front Left Rear Left Front Right Rear Right Central Pan Support Type	Stay In Self-clean—6 Levels 1 Level (Full Lower Extension) 5.7 cu. ft. Yes Included Included Optional Optional Optional Yes Included 3 COOKTOP 5 Gas Burners 20,000 BTU 4,000 BTU 20,000 BTU 10,000 BTU Cast Iron Continuous Pan Supports
Rack Positions Telescopic Pull-out Shelf System Net Capacity cu. ft. Self-cleaning Meat Probe Broiler Pan Side Trim Kit Griddle Backguard LPG Conversion Kit Wok Adapter Chromed Racks Burner Configuration Front Left Rear Left Front Right Central	Stay In Self-clean—6 Levels 1 Level (Full Lower Extension) 5.7 cu. ft. Yes Included Included Optional Optional Optional Yes Included 3 COOKTOP 5 Gas Burners 20,000 BTU 4,000 BTU 20,000 BTU 10,000 BTU
Rack Positions Telescopic Pull-out Shelf System Net Capacity cu. ft. Self-cleaning Meat Probe Broiler Pan Side Trim Kit Griddle Backguard LPG Conversion Kit Wok Adapter Chromed Racks Burner Configuration Front Left Rear Left Front Right Central Pan Support Type Gas Safety Valve	Stay In Self-clean—6 Levels 1 Level (Full Lower Extension) 5.7 cu. ft. Yes Included Included Optional Optional Optional Yes Included 3 COOKTOP 5 Gas Burners 20,000 BTU 4,000 BTU 20,000 BTU 10,000 BTU Cast Iron Continuous Pan Supports
Rack Positions Telescopic Pull-out Shelf System Net Capacity cu. ft. Self-cleaning Meat Probe Broiler Pan Side Trim Kit Griddle Backguard LPG Conversion Kit Wok Adapter Chromed Racks Burner Configuration Front Left Rear Left Front Right Central Pan Support Type Gas Safety Valve	Stay In Self-clean—6 Levels 1 Level (Full Lower Extension) 5.7 cu. ft. Yes Included Included Optional Optional Optional Yes Included 3 COOKTOP 5 Gas Burners 20,000 BTU 4,000 BTU 20,000 BTU 10,000 BTU Cast Iron Continuous Pan Supports Yes VER/RATINGS 110-120 V 60 Hz
Rack Positions Telescopic Pull-out Shelf System Net Capacity cu. ft. Self-cleaning Meat Probe Broiler Pan Side Trim Kit Griddle Backguard LPG Conversion Kit Wok Adapter Chromed Racks Burner Configuration Front Left Rear Left Front Right Central Pan Support Type Gas Safety Valve POL KW/Amps rating	Stay In Self-clean—6 Levels 1 Level (Full Lower Extension) 5.7 cu. ft. Yes Included Included Optional Optional Optional Yes Included 3 COOKTOP 5 Gas Burners 20,000 BTU 4,000 BTU 20,000 BTU 10,000 BTU Cast Iron Continuous Pan Supports Yes VER/RATINGS 110-120 V 60 Hz
Rack Positions Telescopic Pull-out Shelf System Net Capacity cu. ft. Self-cleaning Meat Probe Broiler Pan Side Trim Kit Griddle Backguard LPG Conversion Kit Wok Adapter Chromed Racks Burner Configuration Front Left Rear Left Front Right Central Pan Support Type Gas Safety Valve	Stay In Self-clean—6 Levels 1 Level (Full Lower Extension) 5.7 cu. ft. Yes Included Included Optional Optional Optional Yes Included 3 COOKTOP 5 Gas Burners 20,000 BTU 4,000 BTU 20,000 BTU 10,000 BTU Cast Iron Continuous Pan Supports Yes VER/RATINGS 110-120 V 60 Hz
Rack Positions Telescopic Pull-out Shelf System Net Capacity cu. ft. Self-cleaning Meat Probe Broiler Pan Side Trim Kit Griddle Backguard LPG Conversion Kit Wok Adapter Chromed Racks Burner Configuration Front Left Rear Left Front Right Central Pan Support Type Gas Safety Valve POL KW/Amps rating	Stay In Self-clean—6 Levels 1 Level (Full Lower Extension) 5.7 cu. ft. Yes Included Included Optional Optional Optional Yes Included 3 COOKTOP 5 Gas Burners 20,000 BTU 4,000 BTU 20,000 BTU 10,000 BTU Cast Iron Continuous Pan Supports Yes VER/RATINGS 110-120 V 60 Hz
Rack Positions Telescopic Pull-out Shelf System Net Capacity cu. ft. Self-cleaning Meat Probe Broiler Pan Side Trim Kit Griddle Backguard LPG Conversion Kit Wok Adapter Chromed Racks Burner Configuration Front Left Rear Left Front Right Central Pan Support Type Gas Safety Valve POU KW/Amps rating D Required cutout dim (H x W x D)	Stay In Self-clean—6 Levels 1 Level (Full Lower Extension) 5.7 cu. ft. Yes Included Included Optional Optional Optional Yes Included 3 COOKTOP 5 Gas Burners 20,000 BTU 4,000 BTU 20,000 BTU 8,000 BTU 10,000 BTU Cast Iron Continuous Pan Supports Yes WER/RATINGS 110-120 V 60 Hz IMENSIONS 36" x 30" x 25 ½"

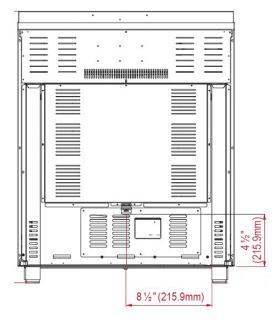
Packed Weight

327.39 lbs. (148.5 kg)

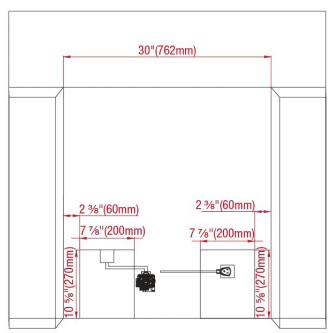




Electrical



Cabinet



NOTE TO THE INSTALLER: All height, width, and depth dimensions are shown in inches (as well as metric). Beko U.S., Inc. reserves the absolute and unrestricted right to change product materials and specifications, at any time, without notice. Please visit our website, www.BekoAppliances.com, or call 888.352.2356 to verify the latest specifications with final dimensional data and other details prior to installation and making a cutout. Applicable product limited warranty information may be found in accompanying product materials, or you may contact your account manager for further details. Proper installation is the responsibility of the installer. Product failure due to improper installation is not covered under the Limited Warranty.

