MWTK60

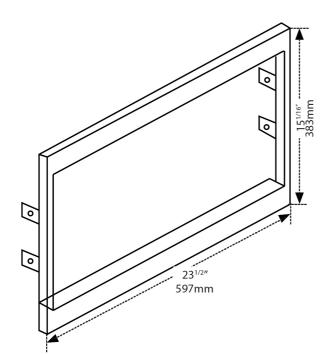
24" Stainless Steel Microwave Trim Kit (Compatible with NNSD786 & NNSD78LS Microwaves)

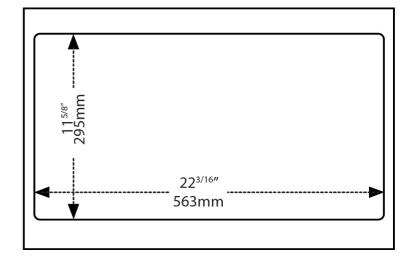


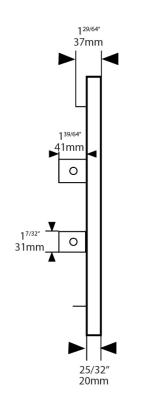


FEATURES

- One piece stainless steel trim kit fits in a 24" cabinet opening
- Creates integrated look for your microwave
- For Panasonic 1.6 cu.ft. microwave NNSD786S, NNSD78LS or equivalent
- Works well in an appliance tower over a built-in oven, or under counter







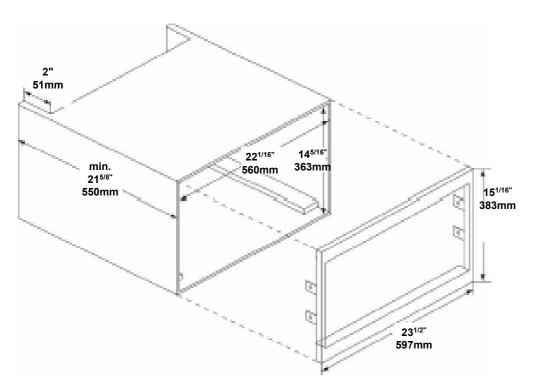
COMPATIBLE WITH:

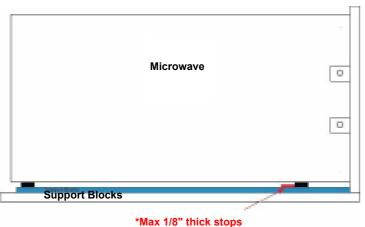
Panasonic NNSD786 & NNSD78LS microwaves



VOID CUT-OUT

- 1. Unscrew the 4 screws holding the 2 pieces of wood in place, and retain the screws
- 2. Hold the MWTK-60 in place and position the 2 pieces of wood against the cabinet sides and against the MWTK. Remove the MWTK
- Screw the 2 pieces of wood onto the base of the cabinet. The wooden strips should touch the inside of the front of the MWTK-60, and be aligned against the side gables. (wooden stripes 18" = 46cm apart)
- 4. Being careful not to scratch the microwave door, lift the microwave onto the wooden strips, and move it back about 2 inches.
- 5. Place the MWTK-60 into position. Use the 4 screws and screw them through the flanges into the side gables.
- 6. Pull the microwave forward, and align the front of the microwave with the front of the MWTK-60
- 7. To stop the microwave from sliding backwards whilst opening it, it might be necessary to attach a piece of wood behind the feet of the microwave, on the wooden supports
- 8. Air must be able to flow from the microwave upwards and into the room, or roof space. Failure to comply will void the manufacturer's warranty on the micro wave oven.







Porter & Charles Appliances are designed and manufactured to the highest standards. Each appliance is covered by a comprehensive 2-year parts and labour warranty.

Refer to product warranty policy for complete terms and conditions.

FOR PARTS AND SERVICE

Euro-Parts & Service 39822 Belgrave Road, Belgrave, ON. NOG 1E0 1 866 722 2262 www.euro-parts.ca • parts@euro-parts.ca service@euro-parts.ca

Porter & Charles appliances are imported and distributed in North America by Euro-Line Appliances Inc. For more information, please visit one of our showrooms or <u>www.ela.ca</u> <u>www.elawest.ca</u>

EURO-LINE APPLIANCES INC.

871 Cranberry Court Oakville, ON L6L 6J7 Canada 905 829 3980 1 800 421 6332 info@ela.ca

EURO-LINE APPLIANCES WEST INC.

101-1014 Homer Street Vancouver, BC V6B 2W9 Canada 604 235 3980 1 855 ELA WEST (352 9378) info@elawest.ca

