

ASSEMBLY INSTRUCTIONS COASTER FINE FURNITURE



Fine Furniture for every stage of life

706187 <u>End Table</u>

ASSEMBLY INSTRUCTIONS



ASSEMBLY TIPS:

- 1. Remove hardware from box and sort by size.
- 2. Please check to see that all hardware and parts are present prior to start of assembly.
- 3. Please follow attached instructions in the same sequence as numbered to assure fast & easy assembly.



WARNING!

- 1. Don't attempt to repair or modify parts that are broken or defective. Please contact the store immediatelly.
- 2. This product is for home use only and not intended for commercial establishments.



ASSEMBLY TIME

15 MINUTES

PART IDENTIFICATION

A TOP

B SHELF

1PC

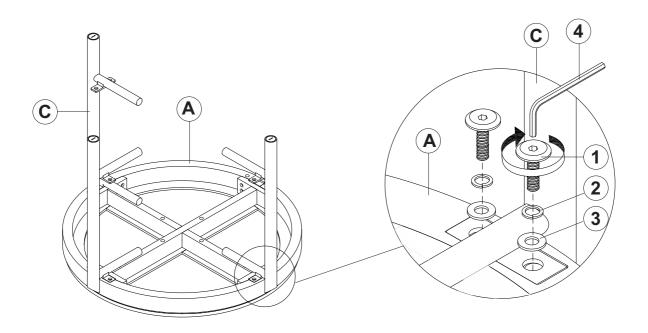
4PCS

HARDWARE IDENTIFICATION

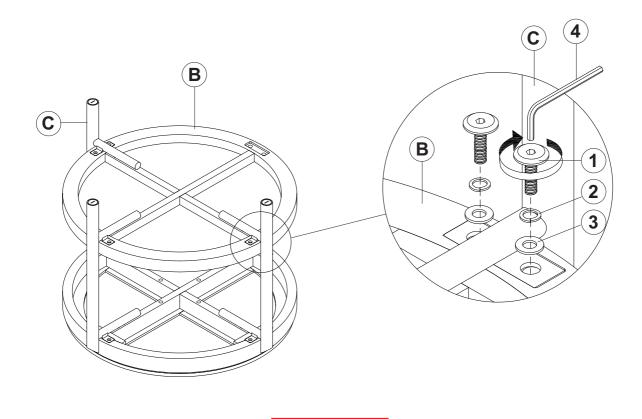
1	BOLT (5/16" x 25mm - BLK)	16PCS
2	LOCK WASHER (1.6 x 14mm - BLK)	16PCS
3	FLAT WASHER (1 x 18mm - BLK)	16PCS
4	ALLEN WRENCH (M5 x 65mm - BLK)	1PC

ITEM: **706187**ASSEMBLY INSTRUCTIONS STEP 1



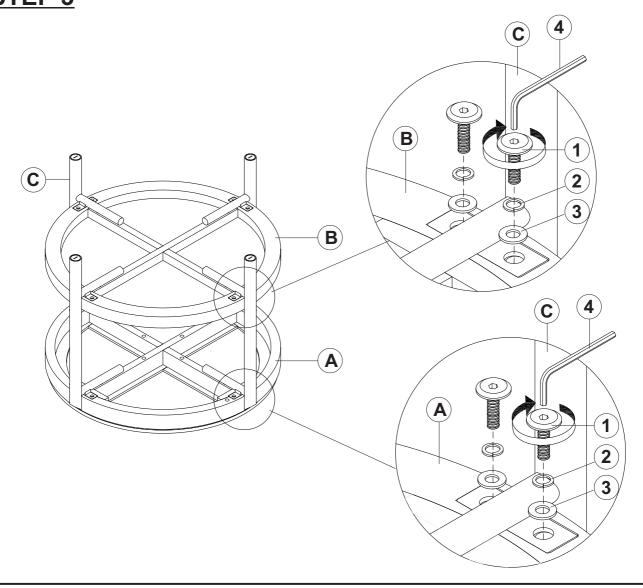


STEP 2

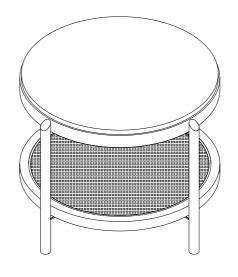


ITEM: **706187**ASSEMBLY INSTRUCTIONS STEP 3



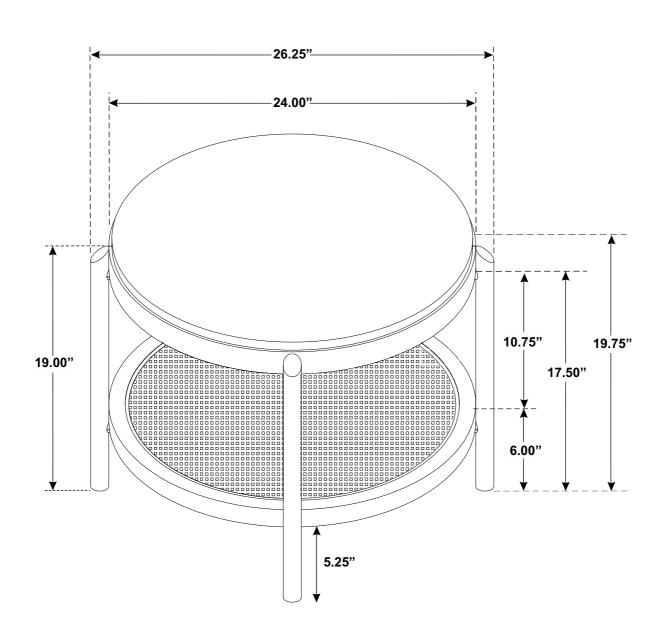


STEP 4 COMPLETE









Note: Dimension tolerance ±5%



ASSEMBLY INSTRUCTIONS COASTER FINE FURNITURE



Fine Furniture for every stage of life

706188 Coffee Table

PAGE 1 OF 4

REVISION 0: 02/19/2025

ASSEMBLY INSTRUCTIONS



ASSEMBLY TIPS:

- 1. Remove hardware from box and sort by size.
- 2. Please check to see that all hardware and parts are present prior to start of assembly.
- 3. Please follow attached instructions in the same sequence as numbered to assure fast & easy assembly.



WARNING!

- 1. Don't attempt to repair or modify parts that are broken or defective. Please contact the store immediatelly.
- 2. This product is for home use only and not intended for commercial establishments.



ASSEMBLY TIME

15 MINUTES

PART IDENTIFICATION

А ТОР



1PC

B SHELF



1PC

C LEG FRAME



4PCS

HARDWARE IDENTIFICATION

1 BOLT (5/16" x 25mm - BLK)



16PCS

2 LOCK WASHER (1.6 x 14mm - BLK)



16PCS

3 FLAT WASHER (1 x 18mm - BLK)

0

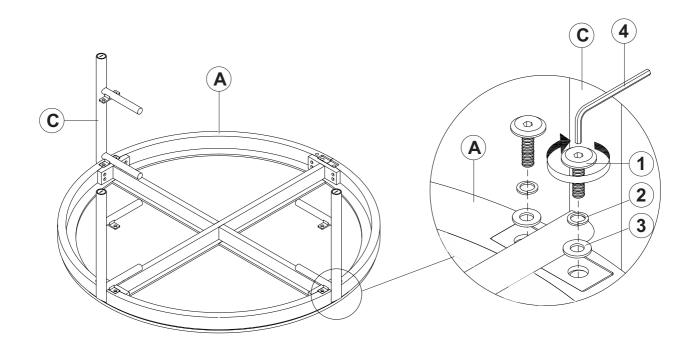
16PCS

4 ALLEN WRENCH (M5 x 65mm - BLK)

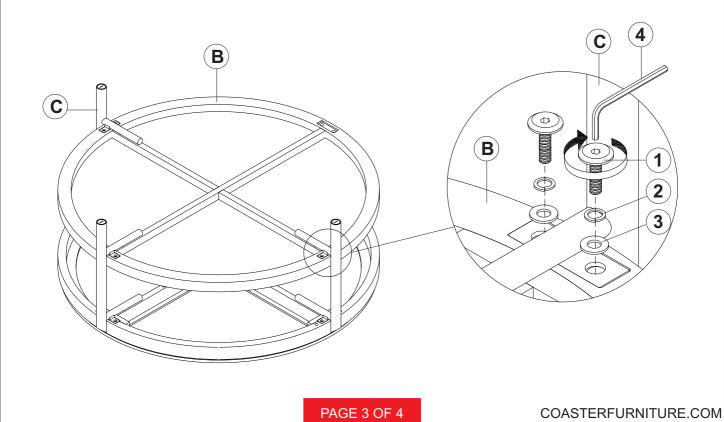
1PC

ITEM: **706188**ASSEMBLY INSTRUCTIONS STEP 1



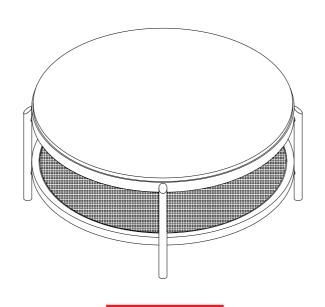


STEP 2



ITEM: **706188 ASSEMBLY INSTRUCTIONS** STEP 3 (**C**) B 1 2 **(C** 3 B 4 C A 1 2 (†

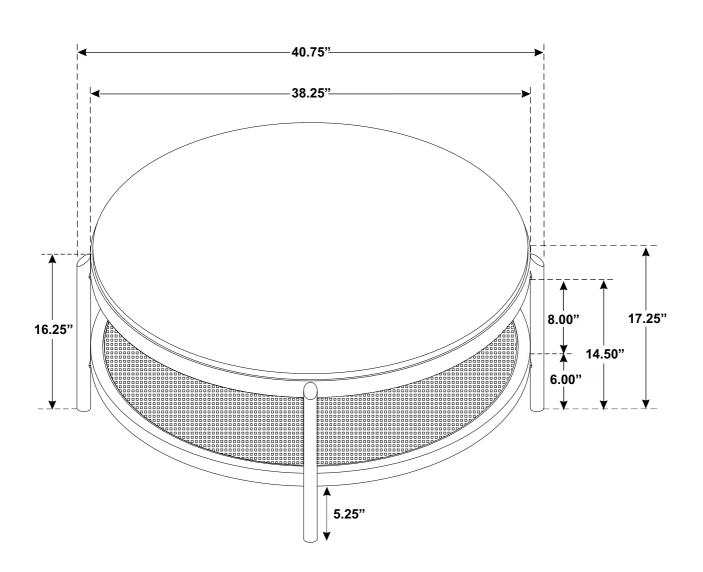
STEP 4 COMPLETE



凉

COASTERFURNITURE.COM





Note: Dimension tolerance ±5%