

Electric Front Load Dryer **EIED50L IW**

Featuring IQ-Touch[™] Electronic Controls



Island White

EIED50L IW

Optional Luxury-Glide® Touch-2-Open™ Pedestal Shown



Largest Capacity Dryer¹ Dry the most in one load with 8.0 cu. ft. capacity.



Fast Dry Cycle² Eighteen minutes to dry.



IQ-Touch[™] Controls

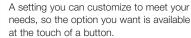
The IQ-Touch[™] control panel offers all the cycles/options you need-including a "My Favorite" setting.

my favorite control

DI

Car

"My Favorite" Setting




Capacity I.E.C.	8.0 Cu. Ft.
Features	
Signature Soft-Arc Door Design	Yes
Q-Touch [™] Electronic Controls with LCD Display	Yes
Gentle Tumble [™] Dry System	Yes
_uxury-Quiet [™] Sound System	Yes
_uxury-Design® Lighting	Yes
_uxury-Dry [™] System	Yes
Touch-2-Open™/(Close) Door	Yes
Exact Dry [™] Moisture Sensor	Yes
Painted Dryer Drum	Yes
Tumble Speed (RPM)	50
Reversible Door	Yes
Adjustable Leveling Legs	Yes
NSF® Certified	Yes
	165
Cycles	
Fast Dry, My Favorite (1), Heavy Duty, Bulky/Bedding, Mixed Load, Towels, Normal, Casual, Delicate, Touch Up, Timed Dry	11
Options	
Temperature Selections	5
Electronic Auto Dry System	Yes
Manual Timed Dry Selections	5
End-of-Cycle Chime	Adjustable
Installation Options	
Freestanding, Under Counter*, Stacked (Above Washer), Pedestal, Hidden (In Closet), Second Floor, 4-Way Dryer Venting	Yes
Accessories	
_uxury-Glide [®] Touch-2-Open [™] /(Close) Pedestal – Island White – PN# EPWD15IW	Optional
Dryer Stacking Kit – PN# STACKIT4X	Optional
Mobile Home Installation Kit – PN# 137067200	Optional
Drying Rack – PN# 137453000	Optional
Specifications Color –	
Island White	IW
Product Dimensions –	IVV
Height (Without 15" Pedestal)	38"
(With 15" Pedestal)	53" 27"
Width	
Depth (to Center of Arc Including Door and Exhaust) (with 90° Door Open)	31-1/2" 50-5/8"
Maximum Exhaust Duct Length3 (Ft.)	125
Power Supply Connection Location	Bottom Right Rea
Voltage Rating	240V/60Hz/25A
Connected Load (kW Rating) @ 240 Volts	6.0
Amps @ 240 Volts	25
Heating Element @ 240 Volts (Watts)	5,400
Shipping Weight (Approx.)	140 Lbs.
Side-by-Side units in under-counter installation require custom-built count	tertop and/or cabinetry.
NOTE: Always consult local and national electric codes. Refer to Product II for detailed installation instructions on the web at www.electroluxappliance Specifications subject to change.	nstallation Guide s.com.

27" ELECTRIC ERONT LOAD DRVER

Based on manufacturer specifications.

Fast time based on smallest load / Fast Wash and Fast Dry cycles selected for various load compositions. Rigid metal duct preferred, semi-rigid optional and allow deductions for elbows and vents. Refer to Installation Guide on web for additional information.



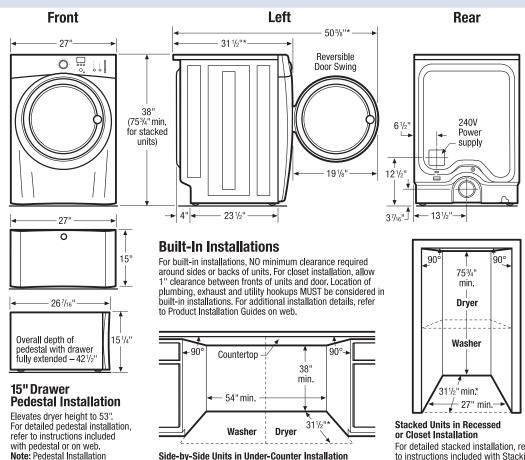
Cooktops

start

pause

Electric Front Load Dryer

EIED50L IW



Side-by-Side Units in Under-Counter Installation Requires custom-built countertop and/or cabinetry.

* To achieve minimal depth dimensions or clearances, drver MUST be vented straight back or with quick-turn 90° elbow.



Electric Dryer Specifications

• Product Weight - 130 Lbs.

Voltage Rating - 240V/60Hz/25 Amps

on web.

- Single phase 3- or 4-wire cable, 240 Volt, 60 Hertz AC only electrical supply with ground required on separate circuit fused on both sides of line. (Do not use same circuit as washer.)
- Connected Load (kW Rating) @ 240 Volts = 6.0 kW

requires modified utility hookup

locations. For details, refer to

Product Installation Guide

- Amps @ 240 Volts = 25 Amps
- Dryer MUST employ a 3-conductor NEMA 10-30 type SRDT or 4-conductor NEMA 14-30 type SRDT or ST (as required), rated at 240 volt AC minimum, 30 amp power supply cord marked for use with clothes dryers (not supplied).
- · Grounding through neutral link prohibited in specific applications and certain locales, requiring use of 4-wire system. (For detailed electrical requirements, refer to Product Installation Guide on web.)
- · Always consult local and national electric codes.
- Can be installed alone, with or without optional 15" drawer pedestal. or stacked above matching Electrolux Washer, which requires installation of optional dryer stacking kit. (For installation details, refer to instructions included with optional pedestal or stacking kit or on web.)
- Can be built in with matching Electrolux Washer in under-counter, or cabinetry will require custom building. (Refer to Built-In Installations on this page for cutout dimensions. For additional installation details, refer to Product Installation Guide on web.)
- Closet installation requires vented door with 2 unobstructed louvered openings, minimum 60 sq.in. each, located 3" from top and bottom of door. Full-length 120 sq. in. opening also acceptable. Allow 1" clearance between door and fronts of units.

- Do NOT install in area exposed to dripping water or outdoor weather conditions, or where gasoline or other flammables, including automobiles, are kept or stored.
- Floor MUST be solid with 1" maximum slope. To ensure vibration or novement does not occur, reinforcement of floor may be necessary. Do NOT install on carpeted surface.
- Dryer MUST exhaust to outside of building, NOT into any concealed space.
- Dryer equipped for 4-way venting and approved for up to 125-footequivalent of duct length, determined by length of run and number of elbows needed.
- Exhaust installation requires minimum 4"-diameter rigid or semi-rigid metal duct with approved, unobstructed vent hood having swing-out damper(s). If installing rigid metal duct (preferred), do not exceed MAXIMUM venting run length of 125 ft.", allow deductions for elbows and vents. If installing semi-rigid metal duct, do not exceed MAXIMUM venting run length of 8 ft., always allow deductions for elbows and vents (Refer to Product Installation Guide on web for additional information). Do NOT use flexible plastic or metal foil duct and use shortest run possible.
- Leveling legs supplied to level dryer properly and reduce excessive noise and vibration.

Note: For planning purposes only. Refer to Product Installation Guide on the web at electroluxappliances.com for detailed instructions.

Optional Accessories

- Drawer Pedestals Island White (PN# EPWD15IW).
- Dryer Stacking Kit (PN # STACKIT4X).
- Mobile Home Installation Kit (PN# 137067200)
- Drying Rack (PN# 137453000).



Electrolux Major Appliances, N.A.

USA • 10200 David Taylor Drive • Charlotte, NC 28262 • 1-877-4electrolux (1-877-435-3287) • electroluxappliances.com CANADA • 5855 Terry Fox Way • Mississauga, ON L5V 3E4 • 1-800-265-8352 • electroluxappliances.ca

High standards of quality at Electrolux Home Products, Inc. mea we are constantly working to improve our products. We reserve the righ to change specifications or discontinue models without notice the right

