## **T24UR915RS** UNDER-COUNTER GLASS DOOR REFRIGERATOR

Thermador.\*\*

MASTERPIECE® COLLECTION HANDLE - RIGHT HINGED







### Also Available:

T24UR915LS – Left Hinged with Masterpiece® Collection Handle T24UR925LS – Left Hinged with Professional Collection Handle T24UR925RS – Right Hinged with Professional Collection Handle T24UR905LP - Left Hinged Custom Panel-Ready T24UR905RP - Right Hinged Custom Panel-Ready

#### **FEATURES & BENEFITS**

- Customizable cooling modes—Refrigerator, Pantry and Bar
- Soft Close door hinges for ultra-smooth closing
- Fully adjustable tempered glass shelves
- Door Open Alarm
- LED theater Lighting
- Sabbath Mode
- Touch electronic controls for temperature management

GENERAL PROPERTIES	
Soft Close Door	Yes
Lighting	Adjustable LED Lighting
Tempered Glass Shelves	4
Door Open Alarm	Yes
Quick Chill	Yes
Touch Electronic Controls	Yes
STAR-K Certified Sabbath Mode	Yes
CAPACITY	
Total Capacity (cu. ft.)	5.2 cu. ft.
TEMPERATURE RANGES	
Refrigerator	33°F (0.5°C) to 64°F (18°C)
Pre-Set Cooling Modes	Refrigerator 37°F (3°C) Pantry 53°F (12°C) Bar 34°F (1°C)
Quick Chill	Refrigerator 33°F (0.5°C) for approximately 24 hours
TECHNICAL DETAILS	
Watts (W)	150 W
Current (A)	15 Amp
Volts (V)	115 V
Frequency (Hz)	60 Hz
Power Cord Length (in.)	60"
Plug Type	120V 3-Wire
DIMENSIONS & WEIGHT	
Appliance Dimensions (H x W x D) (in.)	34 3/8"* x 23 7/8" x 23 5/8"
Required Cutout Size (H x W x D) (in.)	34 1/2"-35 1/4" x 24" x 24"
Net / Gross Weight (lbs.)	115 / 126 lbs.
EFFICIENCY	
ENERGY STAR® Certified	Yes
Annual Energy Consumption	274 kWh
WARRANTY	

Limited, Entire Appliance, Parts and Labor on any Part of the Refrigerator that Fails Because of a Manufacturing Defect

Limited Warranty for Sealed Refrigeration System\*; Parts and Labor

3rd to 6th Year

Limited Warranty for Sealed Refrigeration System\*; Parts Only

7th to 12th Year

Page 1 of 3 2 / 25

<sup>\*</sup>Height adjustable + 1/2" (13 mm) with legs fully extended

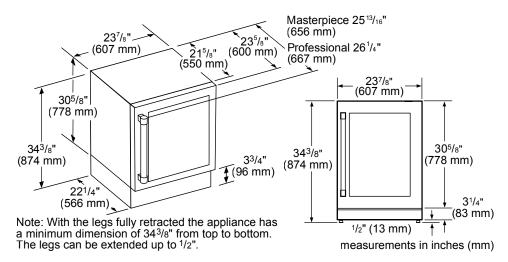
 $<sup>\</sup>hbox{**Sealed refrigeration system includes compressor, evaporator, condenser, dryer / strainer and}\\$ connection tubing

## T24UR915RS UNDER-COUNTER GLASS DOOR REFRIGERATOR

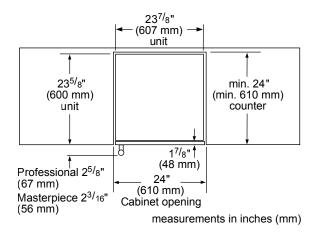


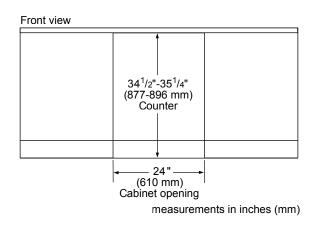
MASTERPIECE® COLLECTION HANDLE - RIGHT HINGED

#### **GLASS DOOR REFRIGERATOR PRODUCT DIMENSIONS**

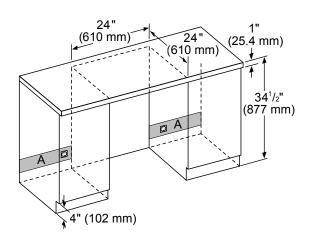


#### **GLASS DOOR REFRIGERATOR CUTOUT DIMENSIONS**





### GLASS DOOR REFRIGERATOR CUTOUT DIMENSIONS & ELECTRICAL LOCATION



A: Recommended area for installation connection - a 2<sup>1</sup>/2" (63 mm) diameter hole is recommended. Location of power cord at base of the appliance.



For flush installation, recommend outlet to be placed to the side of the unit and not directly behind.

measurements in inches (mm)

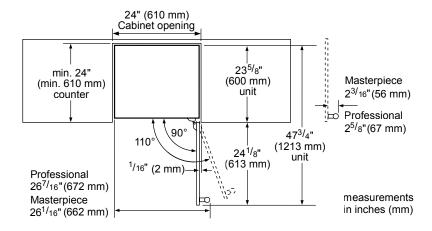
Page 2 of 3 2 / 25

# T24UR915RS UNDER-COUNTER GLASS DOOR REFRIGERATOR

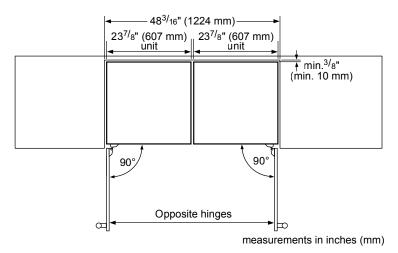


MASTERPIECE® COLLECTION HANDLE - RIGHT HINGED

#### **GLASS DOOR REFRIGERATOR CUTOUT & DOOR SWING DIMENSIONS**



#### GLASS DOOR REFRIGERATOR SIDE-BY-SIDE INSTALLATION



These warranties give you specific legal rights and you may have other rights that vary from state to state. Limited warranty from date of delivery. For complete warranty details, refer to your Use & Care manual, or ask your dealer.

Specifications are for planning purposes only. Refer to installation instructions and consult your countertop supplier prior to making counter opening. Consult with a heating and ventilation engineer for your specific ventilation requirements. For the most detailed information, refer to installation instructions accompanying product or write to Thermador indicating the model number. Specifications are correct at time of printing. Thermador reserves the right to change product specifications or design without notice. Some models are certified for use in Canada. Thermador is not responsible for products that are transported from the U.S. for use in Canada.

 $1\,800\,735\,4328 \mid USA\,THERMADOR.COM\mid CANADA\,THERMADOR.CA\mid @2025\,BSH\,HOME\,APPLIANCES\,CORPORATION.\,ALL\,RIGHTS\,RESERVED.$ 

Page 3 of 3 2 / 25