

#### BATHROOM VANITIES

Choose from various vanities that can be customized to fit your unique style. Add your base, face for doors and drawers and hardware option. Then select a personalized finish and optional custom embellishment to create a look that is completely your own. Personalize your bathroom vanity — make it yours.

### 1 Choose your vanity case. Vanity Top is not included. A basin vanity top may be purchased locally.



# Abby Vanity VA07 W 29.5 D 22 H 28.5 (+base) Two Fixed Top Drawers, Two Drawers, Will Accommodate a Standard 30" Single Basin Vanity Top (not included)



Coco Vanity VA01
W 36.75 D 22 H 30.75 (+base)
One Fixed Top Drawer, Two Doors,
Will Accommodate a Standard 31" Single Basin
Vanity Top (not included)
Note: Must select two hardware placements



Stella Vanity VA08
W 47.5 D 22 H 27 (+base)
One Fixed Top Drawer, One Double Drawer,
Will Accommodate a Standard 48" Single Basin
Vanity Top (not included)



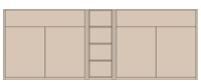
Dara Vanity VA03
W 60.75 D 22 H 30.75 (+base)
One Fixed Top Drawer in Center, Six Drawers
(standard with Outside Bead Face only), Two
Doors, Will Accommodate a Standard 61"
Single Basin Vanity Top (not included)
Note: Must select two hardware placements



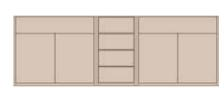
Tilli Vanity VA04
W 72.75 D 22 H 30.75 (+base)
One Fixed Top Drawer in Center, Eight Drawers
(standard with Outside Bead Face only),
Two Doors, Will Accommodate a Standard 73"
Single Basin Vanity Top (not included)
Note: Must select two hardware placements



Belle Vanity VA02 W 73.5 D 22 H 30.75 (+base) Four Doors, Two Fixed Top Drawers, Will Accommodate a Custom Double Basin Vanity Top (not included) Note: Must select two hardware placements



Mia Vanity VA05
W 85.5 D 22 H 30.75 (+base)
Two Fixed Top Drawers, Three Drawers
(standard with Outside Bead Face only),
Bottom Drawer has Two Face Panels, Four
Doors, Will Accommodate a Custom Double
Basin Vanity Top (not included)
Note: Must select two hardware placements.



Cally Vanity VA06
W 91.5 D 22 H 30.75 (+base)
Two Fixed Top Drawers, Four Drawers
(standard with Outside Bead Face only),
Four Doors, Will Accommodate a Custom
Double Basin Vanity Top (not included)
Note: Must select two hardware placements.

### 2 Choose your base.





Metal Tube Leg (G) Base Height: 4.5" Metal in Antique Bronze, Brushed Nickel or Satin Brass

# (3) Choose your standard or premium\* face for doors and drawers. \*Premium faces have an upcharge. Please refer to our online Quote Builder for face/hardware restrictions.



Outside Bead (F01)



Inside & Outside Bead (F02)



Clip Corner (F03)



Thin Classic (F04)



Bamboo (F05)

Not available with highlight striping



Greek Key (F08)



Corduroy (F09)



Step Panel (F10)



Grass Cloth (F12)



Clean (F13)



Channeled (F24)



Criss Cross (F25) Paint finishes only



French (F26)



Fret (F27)



Geo (F28)



Mitered (F29)



Modern Greek Key (F30)



Bone Chevron (F17)\*
\*Premium (upcharge)



White Capiz (F22)\* \*Premium (upcharge)



Blue Tabac Shagreen (F23)\* \*Premium (upcharge)



Charcoal Shagreen (F23)\* \*Premium (upcharge)



(F23)\*

\*Premium (upcharge)



Fog Shagreen (F23)\*
\*Premium (upcharge)



Mist Shagreen (F23)\* \*Premium (upcharge)



Sand Shagreen (F23)\* \*Premium (upcharge)



Silverlake Shagreen (F23)\*

\*Premium (upcharge)

### (4) Choose your standard or premium\* hardware. \*Premium hardware has an upcharge.

Please refer to our online Quote Builder for face/hardware restrictions.



Round Ball Pull (H01) W 11/4 H 11/4



(H35)



Nickel or Satin Brass

Namaste Pull (H03)

Tranquility Pull (H04)



W 3/8 H 1 D 11/4 Antique Bronze, Brushed Antique Brushed Antique Bronze, Brushed Antique Bronze, Brushed Antique Brushed Antique Brushed Antiqu Nickel or Satin Brass Nickel or Satin Brass

Organic Knob (H34) W 1¾ H 2 D 1¼

(H36)W 11/4 H 11/4 D 11/4 W 1 H 1



Small Wallace Pull Large Wallace Pull (H05) W 1½ H 1½

(H06) W 23/8 H 23/8

Nickel or Satin Brass

Trumpet Pull with

Backplate (H09)

W 21/2 H 21/2

Antique Bronze, Brushed

Nickel or Satin Brass

Bamboo Ring Pull (H40)

W 21/4 H 3 D 1/2

Antique Bronze, Brushed

Nickel or Satin Brass

Star Ring Pull (H41)

W 2½ H 3 D ½ Antique Bronze, Brushed Antique Brushed Antique Bronze, Brushed Antique Bronze, Brushed Antique Bronze, Brushed Antique Brushed Brushe Nickel or Satin Brass



Small Ring (H10)

W 2 H 2½ Nickel or Satin Brass



Nickel or Satin Brass

Nickel or Satin Brass

\*Premium (upcharge)

Nickel or Satin Brass

Large Ring (H11) W 2¾ H 35/16

Teardrop Ring (H12)W 13/8 H 21/2

Nickel or Satin Brass



Nickel or Satin Brass

Lion's Head (H13) W 2½ D 3% Antique Bronze or

Brushed Nickel

Crystal Pull



W 11/4 H 21/2

Nickel or Satin Brass

**Textured Pendant** (H38)W 1¾ H 3¼ D ⅓

Antique Bronze, Brushed Nickel or Satin Brass



Nickel or Satin Brass

Geometric Pendant (H39) W 1½ H 2% D %

Antique Bronze, Brushed Nickel or Satin Brass



Deco Pendant (H14)W ¾ H 2¼

Nickel or Satin Brass

Donatello Stone

Modern Pendant (H15)W 1/8 H 25/8

Antique Bronze, Brushed Antique Bronze, Brushed

Oval Pull Vertical (H07) Horizontal (H08)

W 11/16 H 31/8 Antique Bronze, Brushed Nickel or Satin Brass



Vertical (H56) Horizontal (H57) W 31/4 H 1/2 D 11/4

Antique Bronze, Brushed

Nickel or Satin Brass



Nickel or Satin Brass

\*Premium (upcharge)





Midas Pull (H23)\*W 2 H 2

 $(H24)^*$ W 1¾ H 1¾ Nickel or Satin Brass Metal Base \*Premium (upcharge, \*Premium (upcharge)



Deco Pull (H33)\*W 2 H 11/4 White Jade & Polished Stainless Steel



W 1½ H 1¾ Mother of Pearl & Polished Stainless Steel \*Premium (upcharge) \*Premium (upcharge)



 $(H26)^*$ 

Pull (H28)3 W 1% H 1% D 1% Jazz White Marble & Polished Stainless Steel \*Premium (upcharge)



Nickel or Satin Brass

Ripple Agate Pull  $(H27)^*$ W 3½ H 3½ D 1¾

Natural Agate Stone. Polished Stainless Steel & Plated Silver

\*Premium (upcharge)



Vermeer Pendant  $(H29)^{3}$ 

W 2½ D 1¾ H 3¾ Mother of Pearl Inlay & Polished Stainless Steel \*Premium (upcharge)



Disk Ring Pull  $(H44)^*$ 

W 4¾ H 4¾ D 1 Brushed Nickel or Satin Brass \*Premium (upcharge)



Clover Pull (H45)\*

W 1<sup>13</sup>/<sub>16</sub> H 1<sup>13</sup>/<sub>16</sub> D <sup>7</sup>/<sub>8</sub> White Fnamel & Brass \*Premium (upcharge)



Oval Acrylic Pull (H43)\*

W 2¾ H 1½ D 1¼ White Bronze Metal Accents \*Premium (upcharge)



Michelangelo

Stone Bar (H25) W 5½ H 2 lazz White Marhle & Aged Brass

\*Premium (upcharge)



Vertical (H54)\* Horizontal (H55)\* W3H5%D11/4

White Quartz & Brushed Nickel

\*Premium (upcharge)

White Quartz T-Bar



(H16) W 51/8 H 2

or Satin Brass



W 5½ H 1½

or Satin Brass

Modern Bail Pull (H18)

W 7 H 21/8 Antiaue Bronze, Brushed Nickel Antiaue Bronze, Brushed Nickel Antiaue Bronze, Brushed Nickel or Satin Rrass



Vertical (H20) W 7½ H % Antique Bronze, Brushed Nickel or Satin Brass

Derby Pull Horizontal (H31)\* Vertical (H32)\*

W 7½ H % Black Leather & Brushed Nickel \*Premium (upcharge)

White Smoke Acrylic Bar Horizontal (H59)\* Vertical (H58)\*

W 9 H 5% D 11/4 White Smoke Acrylic & Brushed Nickel \*Premium (upcharge)

Textured Round Bar Vertical (H48)\*

Horizontal (H49)\*

W 13½ H 1 D 2 Ridge Bronze, Ridge Silver or Ridge Brass \*Premium (upcharge)


Woven Wrapped Bar Vertical (H50)\* Horizontal (H51)\*

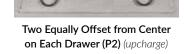
> W 16 H 1 D 11/4 Natural Abaca \*Premium (upcharge

Large Acrylic Bar Vertical (H46)\* Horizontal (H47)\*

W 20 H 1 D 13/4 Antique Bronze, Brushed Nickel or Satin Brass

## Choose your hardware placement.







One Centered on Each Door (P3)



One Centered on Inner Edge of Each Door (P4)

#### Choose your personalized finish.

Select from hundreds of wood finishes – standard stain or paint, metallic paint, MIY paint, artisan stain and premium leaf finish. Customize your piece even further by adding an optional\* embellishment such as highlight striping, sheen level or distressing level. \*Optional charges may apply.

All bathroom vanities come standard with Vanguard Performance Top Coat for premium protection against heat, moisture, household chemicals, and abrasion. It is a high solids catalyzed wood finishing system that works with all Vanguard domestically produced stain and paint finishes to create a durable and transparent top coat perfect for high use furniture and as well as surfaces where tough protection is desired. An antimicrobial agent is also added to protect the surface from the growth of microorganisms. Normal cleaning and surface maintenance practices should always be followed to care for and extend the life of your wood

furniture. Please refer to the care instructions in the Vanguard Price List.









### SEE YOUR VISION COME TO LIFE IN

Configure your custom piece on our website and view it from every angle!