Maverick

This dual motion sleeper function features a two section bed, allowing you to sit, sleep, or both at once.





MAVE-DNT-RENE/01-104/9-WA

Configuration Ideas

Select Upholstery

Reference our upholstery selection in-store or online.

Any leather or fabric is compatible for this design:

Fabric Grades A, B, C, D, E, Leather Grades 1000, 2000, 3000, 4000, 5000, Prescott

Select Leg Style

Select a leg style.

This design is compatible the following:

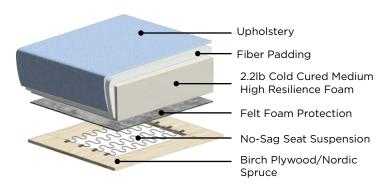
See Leg Requirements on right page

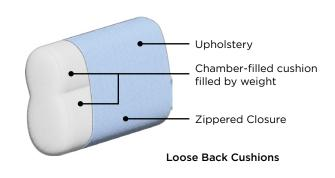


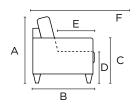
Maverick Cot Chair Sleeper MAVE-ANT-RENE/01-104/9-WA



Frame & Comfort Construction







General Measures*

A 32.25 **B** 39.75 **C** 23.5 **D** 17.25 **E** 22 **F** 62.25

Mattress Thickness 5 Total Depth Open 84.75



Reference the below modules to select and configure a custom order. Remember to build from left to right. Always select two arms, the rest is up to you.

Leg Requirements: 104/9, 234/9



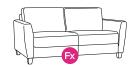
MAVE-ANT Chair Sleeper

W 41.25 Cot 30x80



FLEX-B55 **Armless Loveseat**

W 55



MAVE-BNT **Loveseat Sleeper**

W 66.5 Full XL 55x80



FLEX-E83 **Armless Sofa**

W 82.75

FLEX-CNT60

Armless Loveseat

Sleeper

W 60.25

Queen 60x80



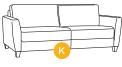
MAVE-CNT Max Loveseat Sleeper

W 71.25 Queen 60x80



FLEX-H **Square Corner**

W 39.75



MAVE-DNT Sofa Sleeper

W 87.5 King 76x80



FLEX-FOU **Armless Chaise -**Openable

W 27.5



Wedge Arm Rest



Armless Chair

W 27.5



FLEX-ANT30 **Armless Chair** Sleeper

W 30 Cot 30x80



FLEX-K4R Wedge Arm Rest RHF

W 5.75



FLEX-BNT55 Armless Loveseat Sleeper

W 55 Full XL 55x80



FLEX-QO Ottoman -Openable

W 25.5X34.75



Armless Sofa Sleeper

W 76 King 76x80



W 5.75