LG STUDIO

TUDIO

LG

LSWC307ST

1.7 / 4.7 cu. ft. STUDIO Smart wi-fi Enabled **Combination Double Wall Oven**

KEY FEATURES

Infrared Heating[™] 4.7 cu.ft True Convection Oven Steam Cooking EasyClean[®] Self Clean ThinQ[®] (with Innit and SideChef)

1.7 cu.ft TurboCook™ Speed Oven

AVAILABLE COLORS

STAINLESS STEEL

LG ThinQ°

- # of Soften (4Menu)

- # of Melt (5Menu)

/ Frosting / Ice Cream Butter / Caramel / Cheese /

Chocolate / Marshmallow

PRODUCT FEATURES

Enjoy new ways to control your home with LG smart appliances Start or stop your Oven remotely

• Set your Monitor Status from your smartphone • Works with the LG ThinQ[®] app works with the Google Assistan

O alexa

innit Øsidecher

SUMMARY LOWER OVEN FEATURES SMART FEATURES Combi Wall Oven Capacity (cu.ft) Wi-Fi Enabled 4.7 Yes Туре 6.4 (Upper & Lower) Total Oven Capacity (cu. ft.) EasyClean® ThinQ® Yes Yes Self Clean Stainless Steel Yes (3,4,5 hours) Works with Google Assistant & Amazon Alexa Color UPPER OVEN FEATURES Variable cleaning time Yes (3,4,5 hours) SmartDiagnosis™ Yes Variable broil Yes (Full.Center / High.Med.Low) DIMENSIONS/CLEARANCES/WEIGHTS Capacity (cu.ft) 1.7 Interior(Cavity) - Upper MWO / 2.500 watts inner / 1.500 watts Shipping Weight (lbs) 253 Stainless / Enamel Coating Broil element Lower Oven outer Product Weight (lbs) 203 950W Bake element 2.500 watts Microwave Power output Product (W x H x D) 29-3/4" x 43 13/16" x 24-1/2" Bake element type Microwave mode power consumption 1650W Hidden (8 pass) Cut-out (W x H x D) 28-1/2" x 43 7/16" x 23-1/2" # of rack position 5 Overall Depth (in) - including handle 26-7/8" Convection Bake mode power 1600W 12 hrs. shut-off Yes Oven Interior Dimensions consumption 20-8/11" x 8-9/25" x 17-5/13" (Upper) (in) (W x H x D) - # of light 2 (Halogen Lamp) Broil mode power consumption 1300W Convection conversion Oven Interior Dimensions Convection Element (W) 1500W (Sheath heater) Yes 24-1/2" x 17-5/8" x 18-7/8' 1200W (500W + 700W) (Lower) (in) (W x H x D) Convection Element Yes (2,000 watts Sheath heater) Broil Upper Element (W) Carton Dimensions (in) (W x H x D) 33" x 30" x 50" Broil Lower Element (W) 375W Convection Type True Convection POWER/RATINGS Microwave Convection Fan Single Speed Yes Conv.Bake / Conv.Roast / Bake / Required Power Supply (amp) 50A Convection Bake Yes Broil / Steam Bake / Steam Roast Rating 7.8kW Broil Yes Oven Cooking mode / Probe / More Mode (Favolite/ 120 / 240 VAC, 120 / 208 VAC Requirements Speed cook Yes Warm/Proof) ACCESSORIES - # of Defrost (4 Menu) Meat / Poultry / Fish / Bread **Oven Control Features** Glass Touch Beverage / Casserole / Chicken / Glass Tray(Upper) Yes Door Lock Yes Pasta / Pizza / Plate of food / Rice - # of Sensor cook (9Menu) Metal Tray(Upper) Yes CONTROL / Soup / Vegetable Rack(Upper) Oven Control Type Glass Touch Yes Bacon(regular sliced) / White VFD Bagels(frozen) / Baked Display Broiler pan & Grid Yes potatoes(7-9oz/ea) / Brownie / English / Spanish / French Language Gliding Rack 2 Cod fillets(1 lb) / Corn dog(frozen) Smart Function Wi-Fi / Smart Buzzer Heavy Duty Rack 1 / Fresh vegetable / Frozen Clock 12 hr or 24 hr (option) chicken wings / Frozen fries / Temp probe Yes Kitchen Timer Yes Frozen chicken nuggets / Frozen Scouring Pad Timed Cook Yes Yes pizza(regular crust) / Frozen Temperature Unit of Measure Fahrenheit / Celsius LIMITED WARRANTY soft pretzels / Frozen vegetable Cooking Complete Reminder Volume Beeper (1.Loud, 2.Low, 3.Mute) - # of Auto cook (28Menu) / Garlic bread(sliced, frozen) / Parts & Labor 2 Years Certified Sabbath mode Yes Hamburger(1/2" thick) / Lamb UPC CODES APPEARANCE chops(1/2" thick, 6-7oz) / Meat LSWC307ST (Stainless Steel) 048231341226 loaf(9" X 5") / Nachos / Oatmeal Available Colors Stainless Steel / Pork chops(1/2" thick, 6-7oz) / Handle/Knobs STS Finish(AL)/-Quinoa / Ribeye steak(1" thick Oven Door Feature WideView[™] Window 14-15oz) / Rice / Salmon steak(1" Scratch-Resistant Yes thick) / Sausage / Sirloin steak(1" thick, 18-21oz) / Tenderloin / Vegetable-canned Butter / Cream Cheese

© 2019 LG Electronics USA, Inc. All rights reserved. "LG Life's Good" is a registered trademark of LG Corp. All other product and brand names are trademarks or registered trademarks of their respective owners. Design, features and specifications are subject to

change without notice. Non-metric weights and measurements are approximate. Some features may require Internet access. Content and services may vary by product and are subject to change without notice. 5/19/20

LG STUDIO

LSWC307ST

1.7 / 4.7 cu. ft. STUDIO Smart wi-fi Enabled Combination Double Wall Oven

QUICK INSTALL & CLEARANCES

For full installation directions/clearances please refer to the corresponding User Manual and Installation Guide.

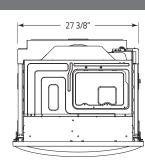
The first step of the installation is measure the current cutout dimensions and compare them to the cutout dimensions shown below. Little or no cabinet work may be necessary.

DIMENSIONS/CLEARANCES	
Product (W x H x D)	29-3/4" x 43-13/16" x 24-1/2"
Cut-out (W x H x D)	28-1/2" x 43-7/16" x 23-1/2"
Overall Depth (in) - including handle	26-7/8"
Oven Interior Dimensions (Upper) (in) (W x H x D)	20-8/11" x 8-9/25" x 17-5/13"
Oven Interior Dimensions (Lower) (in) (W x H x D)	24-1/2" x 17-5/8" x 18-7/8"
Carton Dimensions (in) (W x H x D)	33" x 30" x 50"
POWER/RATINGS	
Required Power Supply (amp)	50A
Rating	7.8kW
Requirements	120 / 240 VAC, 120 / 208 VAC

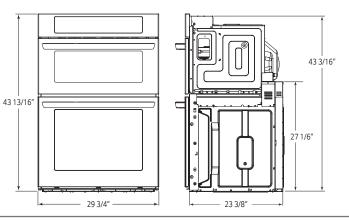
IMPORTANT NOTES

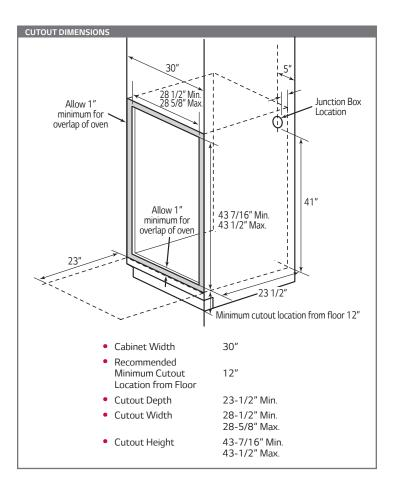
- The cabinet base platform must be able to support 203lbs. If the cabinet does not have a solid bottom, two braces or runners must be installed level with the bottom of the cutout to support the weight of the oven. Make sure the base is level and the front of the cabinet is square. If the cabinet base is not level, the oven glides will tend to slide out when opening the door.
- If marks, blemishes or the cutout opening are visible above the installed oven, it
 may be necessary to add wood shims under the runners and front trim until the
 marks or opening are covered.
- If the cabinet does not have a front frame and the sides are less than 3/4" thick, shim both sides equally to establish the cutout width.
- The junction box must be flush with the rear wall of the cabinet as shown below.
- Allow at least a 23" clearance for the door depth when it is open.
- Kitchen cabinets in contact with the oven must be heat resistant up to 194°F, and fronts of nearby units up to at least 158°F.

PRODUCT DIMENSIONS



STUDIO







© 2019 LG Electronics USA, Inc. All rights reserved. "LG Life's Good" is a registered trademark of LG Corp. All other product and brand names are trademarks or registered trademarks of their respective owners. Design, features and specifications are subject to change without notice. Non-metric weights and measurements are approximate. Some features may require Internet access. Content and services may vary by product and are subject to change without notice. 5/19/20