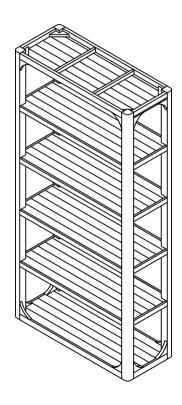


# **ASSEMBLY INSTRUCTIONS.**

**ABBOTT BOOKSHELF** 

FR-1041-03



THANK YOU FOR YOUR PURCHASE!

#### PARTS AND HARDWARE.

#### **PARTS LIST**

NO.	DESCRIPTION	IMAGE	Q'TY
P1	BOOKSHELF		1

#### HARDWARE LIST

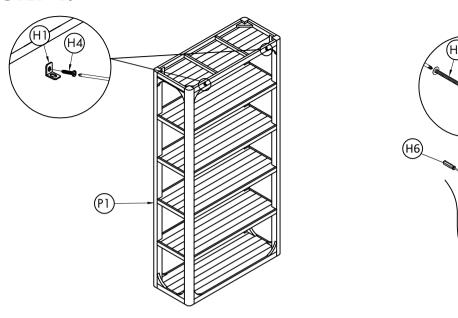
NO.	DESCRIPTION	IMAGE	Q′TY
H1	METAL BRACKET	<b>(3)</b>	4
H2	nylon strap	Ó	2
Н3	LONG SCREWSØ4x50	1	2
H4	SHORT SCREWS Ø4x20		2
H5	WALL PLUG M4	<b>₹</b> ⊚	2
Н6	SCREW DRIVER		NOT PROVIDE

### NOTES.

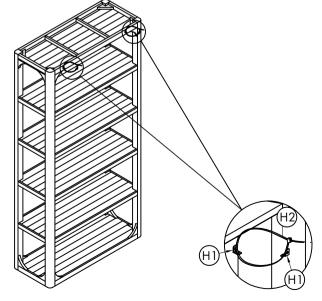
Thank you for purchasing this quality product! Be sure to check all packing material carefully for small part that may have come loose inside the carton during shipping.

**CAUTION:** The item is heavy, assembly should be performed by two people.

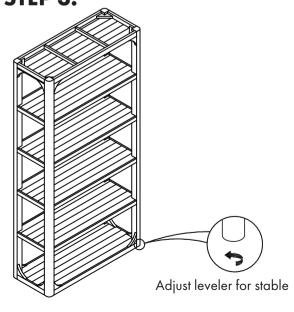
## STEP 1.



# STEP 2.



### STEP 3.



WALL