Ideal Work&WashStation[™] 4D T **SPECIFICATIONS**

IWW-4-D-BA



Golden Bamboo / Exclusive Gray Resi

IWW-4-D-WH



IWW-4-D-GT



IWW-4-D-GR



Exclusive Grav Resin

Specifications

Double bowl Users: 1 Culinary/Wash Tools included: Nine Galley Tap recommended: One Outside dimensions: 45 1/2" x 19 1/2" x 10 5/16" Countertop cutout: 44 1/2" x 18" Basin area: 21 7/8", 21 7/8" x 16" Minimum cabinet size: 48" or 120cm

Basin (KSO-4-D-SS)

16GA 316L stainless steel indoor/outdoor SilentArmor[™] sound reduction technology Angel finish Two tier design Star™ groove pattern Center drains Drain covers included Limited Lifetime Warranty Made in the USA ASME A112.19.3/CSA B45.4 certified

[†] The Upper Deck requires a 1/4" clearance below the surface of the countertop. If the countertop thickness is 2cm or less, Bamboo Upper Deck sections will not have the needed clearance to function above the Upper Tier Culinary Tools. Please refer to Culinary Kit Finish descriptions for planning. Custom options are available for countertops that are 1/2" or less in thickness.

Culinary Tools included (CKT-12)

(1) Upper Deck (1) Upper Tier Section¹ 12" x 19 Drying Rack 12 1/4" x 18" UD-12-I-xx DB-12-U-xx



(2) Lower Tier (1) Stainless Steel Colander 12 1/4" x 17 11" 7.2-qt C1-11-0-ST



Wash Tools included (WKT-4T)



(1) Lower Tier Wash Caddy 6" x 17 9 1/4" x 18" DR-09-U-xx WC-06-L-xx



6" x 18' UC-06-U-x>

Personalize Your IWW-4-D

WB-12-L-xx

Add 7-12" length Apron front Add 1-6" length 9" heiaht Add 18" DryDock Add 12" DryDock

Galley Tap collection **Optional Culinary Tools** *Color coded labels available

Upper Deck[™]

Upper Deck cover set UD-4-2P-GT/BA/GR/WH Graphite, Bamboo, Gray or White Resin






Upper Deck sections Graphite, Bamboo, Gray or White Resin



UD-12-I-GT/BA/GR/WH

Recommended Basin Accessories

Bottom Grate set BG-4-D-2-SS Stainless Steel



Manual Strainer Basket M-DRN-MSS Angel Finish 304 Stainless Steel Disposal Flange Strainer Basket G-DRN-MSS Angel Finish 304 Stainless Steel



Auto Strainer Basket Angel Finish 304 Stainless Steel with Polished or Matte knob

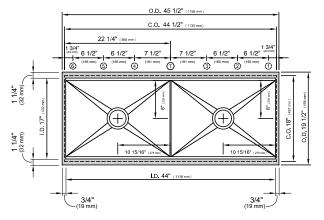


 $(\bigcirc$

A-DRN-PSS A-DRN-MSS

Ideal Work&WashStation[™] 4D THEGAL SPECIFICATIONS

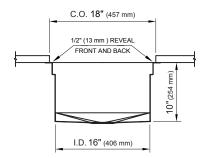
Tap Hole Specifications



SUGGESTED GALLEY TAP AND TAP ACCESSORIES PLACEMENT GUIDE

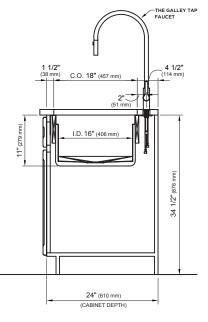
Sudgest ED GALLEY TAP AND TAP ACCESSORTES PLACEMENT GUIDE (Recommendations are based on installing 3 or more Tap accessories) Suggested maximum inside corner radius of countertop cutout 3/8" ⑦ Galley Tap 1 3/8" min hole diameter for fast water jet cut) ⑧ ⑤ Galley Deck Switch 1 3/8" min hole diameter for Galley Automatic Strainer Basket knob 1" min and 1 3/8" max hole diameter ⑧ Galley Deck Switch 1 3/8" min hole diameter for Calley Automatic Strainer Basket knob 1" min and 1 3/8" max hole diameter ⑧ Galley Hole Cold Tap 1 3/8" min hole diameter for fast water jet cut) Center Tap hole diameters 2" behind cutout Note: Galley Hot & Cold Tap 1 3/8" min hole diameter for center if installed to the right of the Galley. Tap

Note: Galley Hot & Cold Tap requires a minimum 8" clearance to center if installed to the right of the Galley Tap Note: For installation where the drain is on the left side, simply reverse placements of Tap and Tap Accessories



Countertop Cutout Plan C.O. 44 1/2" (1130 mm) 1/4" (6 mm) REVEA LEFT AND RIGHT I.D. 21 7/8" (556 mm) I.D. 21 7/8" (556 mm) 10" (254 1/4" (6 mm) DIVIDER -BINETS ARE -CABINETS ARE TYPICALLY CUSTOM MADE FOR GALLEY DIMENSIONS. FOR EXISTING CABINETS, TRIM INTERIOR BULKHEADS APPROX. 11* (280 mm) TO CLEAR SINK DEPTH.





STAINLESS STEEL COMPLIANCE ASME A112. 19.3-2008/CSA B45.4-08

WE RESERVE THE RIGHT TO MAKE REVISIONS WITHOUT NOTICE IN THE DESIGN OF PRODUCTS OR IN PACKAGING UNLESS THIS RIGHT HAS SPECIFICALLY BEEN WAIVED AT THE TIME THE ORDER IS ACCEPTED.

DWG and DXF templates available on our website: TheGalley.com/specifications

Questions? For additional assistance, please contact The Galley's Customer Service Department at 800.375.4255