info@riverside-furniture.com

Hailey **Bedroom** Assembly Instructions

Made in Viet Nam

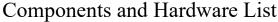
Page 1 of 2

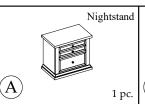
Warning:

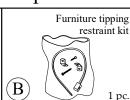
- Be sure to check all packing material carefully for small parts, which may have come loose inside the carton during shipment.
- To prevent possible scratches and damage, this furniture must be assembled on a soft surface such as a blanket or carpet.

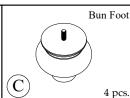


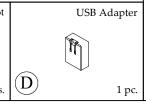
#15269 2-Drawer Nightstand

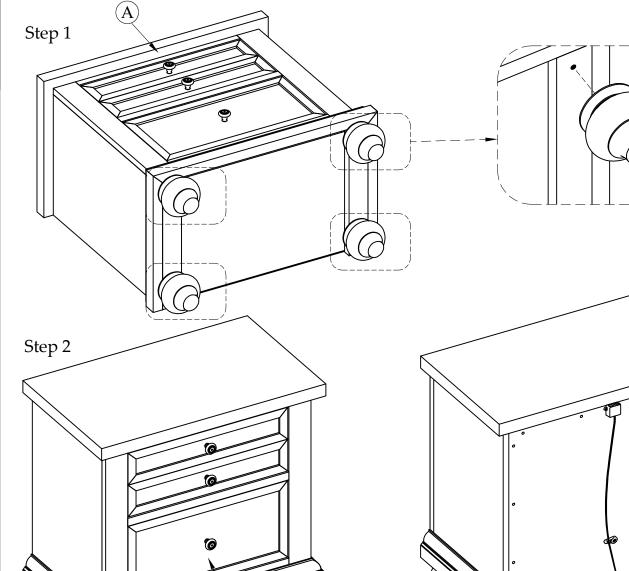












- USB plug attached inside the drawer box

- Plug it into the USB to use

Attention:

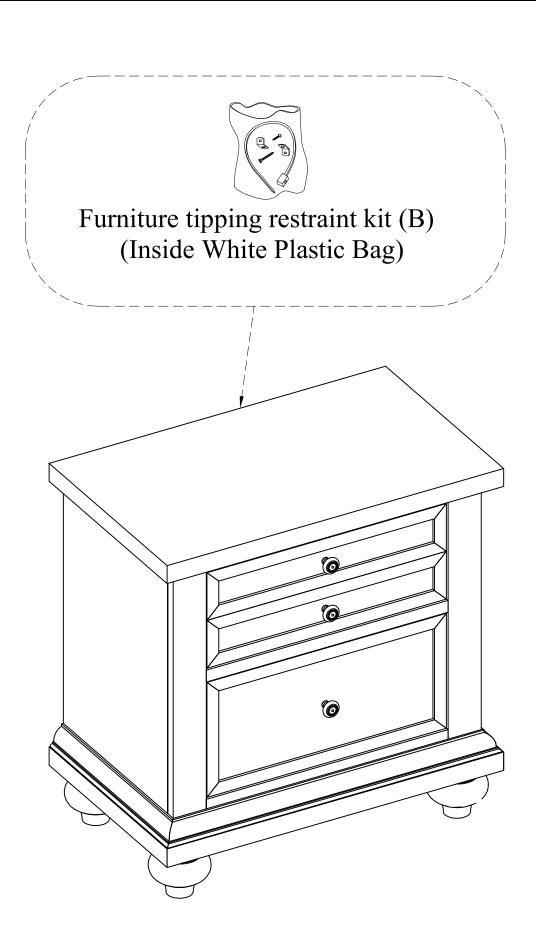


Hailey Bedroom Assembly Instructions

Made in Viet Nam

#15269 2-Drawer Nightstand

Step 3



For product and personal safety, a Furniture Tipping Restraint kit has been included with this unit which can help to minimize the risk of the unit accidentally tipping forward, if used and properly installed per the manufacturer's instructions.