

ASSEMBLY INSTRUCTIONS COASTER FINE FURNITURE



903097 ACCENT CHAIR

ITEM:903097

ASSEMBLY INSTRUCTIONS



ASSEMBLY TIPS:

- 1. Remove hardware from box and sort by size.
- 2. Please check to see that all hardware and parts are present prior to start of assembly.
- 3. Please follow attached instructions in the same sequence as numbered to assure fast & easy assembly.



- 1. Don't attempt to repair or modify parts that are broken or defective. Please contact the store immediately.
- 2. This product is for home use only and not intended for commercial establishments.



ASSEMBLY TIME 5 MINUTES

PARTS IDENTIFICATION: Z HARDWARE IDENTIFICATION

A	BACK) 1PC

В	SEAT	1PC
)

D RIGHT ARM		1PC
-------------	--	-----

E	BACK	SUPPORT	· ·	0	1PC
---	------	---------	-----	---	-----

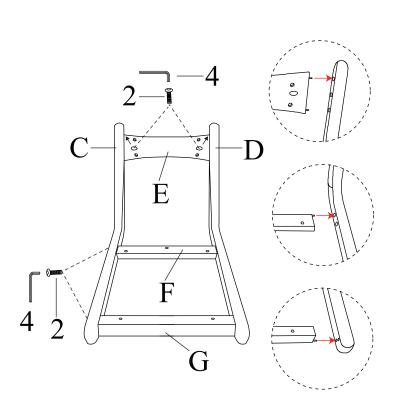
NO	DESCRIPTION	FIGURE	QTY
1	BOLT (M6 x 65mm)-BLK		4 PCS
2	BOLT (M8 x 50mm)-BLK		9 PCS
3	BOLT-BLK		4 PCS
4	ALLEN KEY (M6)-SR		1 PC

ITEM:903097

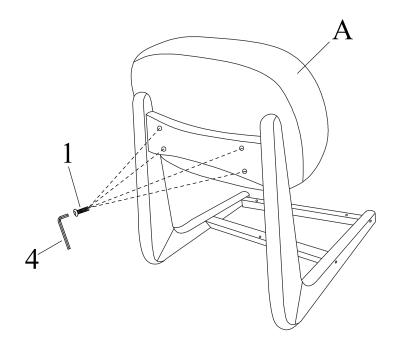
ASSEMBLY INSTRUCTIONS







STEP 2



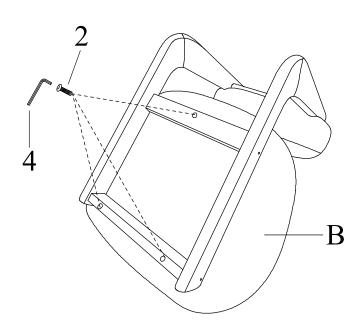
COASTERFURNITURE.COM

ITEM:903097

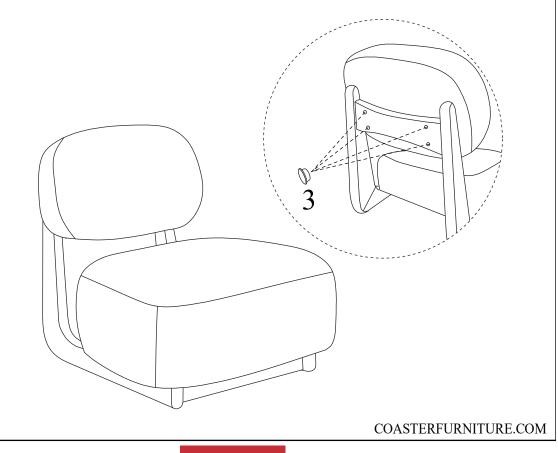
ASSEMBLY INSTRUCTIONS





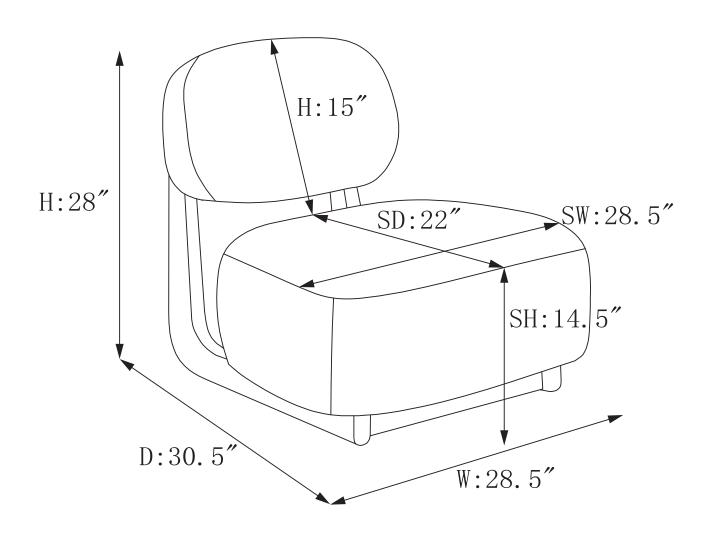


STEP 4



ASSEMBLY INSTRUCTIONS





Note : Dimension tolerance $\pm 5\%$

