



# Fully integrated dishwasher

Number of place settings (label): 18

Upper basket type: Exclusive - Basket wiring in steel, all pin rows foldable, divisble/foldable wine shelves, Light Lock™ for fastening lightweight items.

Lower basket type: Exclusive - Basket wiring in steel, all pin rows foldable, sliding tines in rear right, removable cutlery basket and vase/bottle holder for cleaning vases/baby bottles.

Panel colour: Stainless Steel

### Programs

- Normal programme
- ECO programme
- Upper rack dishwashing
- Lower rack dishwashing
- Automatic programme
- Intensive

### Options

Delayed start: Possible to delay up to 24 hours

## Cleaning systems

- Number of spray zones: 10
- No need to rinse the dishes thanks to Super Cleaning System  $^{\text{TM}}$
- Automatic water-softener for better washing performance

#### Features

- 4 LED lights
- 8 Steel<sup>TM</sup> Vital parts of the dishwasher made in stainless steel.
- Salt refill indicator: Salt refill indicator
- Indication of low level of rinse-aid: Notification in display
- Time remaining indicator: Time remaining indicator
- Voice signal for the end of washing cycle
- Steam protection device
- Hidden heater
- Kid Safe™ Lockable controls
- "All in one" tablet function

### Water safety

- Aqua Detect™ Instant recognition of any leakage in the motor compartment.
- Aqua Safe™ system Multiple safety systems preventing water damages

### Installation

- From front adjustable rear foot
- From the front adjustable door spring
- Velcro strips for easy mounting and adjustment of the separate custom door
- Multifit outlet hose
- Integrated anti-siphon device
- Trim kit
- EAN code: 3838782628535
- Product code: 740094

## General

- Product group: Dishwasher
- Installation: Fully integrated
- Size: XXL, 860 mm high
- Type of display: TFT front display LCD top display
- Number of programs: 15
- Noise level: 39 dB(A)re 1 pW
- Number of baskets: 4
- Number of place settings (label): 18
- EAN code: 3838782628535

### Dimensions and installation

- Height: 859 mm
- Width: 608 mm
- Depth: 554 mm



- Packaging height: 930 mm
- Packaging width: 640 mm
- Packaging depth: 680 mm Length electrical cord: 1,8 m
- Length inlet hose: 163 cm
  Length outlet hose: 230 cm
  Net weight: 48,5 kg
- Gross weight: 51,8 kg

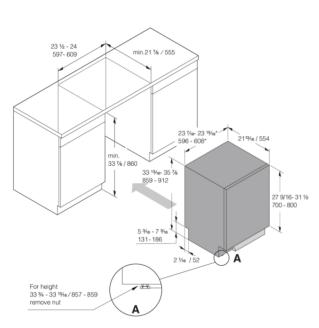
#### Dimensioner

- Fuse: 15 amp
- Frequency: 60 Hz
- Required inlet water pressure: 0,03-1 MPa

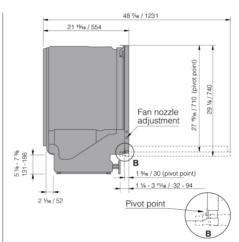
### Consumption

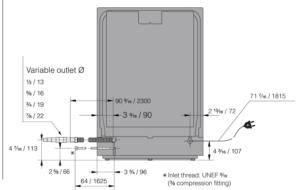
- Estimated annual energy consumption: 230 kWh
- Energy consumption normal program: 1 kWh
- Estimated annual water consumption: 2602 I
- Energy consumption in standby mode: 0,5 W

### Measurements: inches / millimetres



 $\mbox{\ensuremath{\,\star}}$  Flexible side trims (width without side trims: 23  $\ensuremath{\,\%_{16}}$  / 596)





DW60 Fully Integrated dishwasher XXL USA

