

ASSEMBLY INSTRUCTIONS COASTER FINE FURNITURE



Fine Furniture for every stage of life

709687 END TABLE

REVISION 0: 12/04/2023

PAGE 1 OF 4

ITEM:709687 ASSEMBLY INSTRUCTIONS



ASSEMBLY TIPS:

- 1. Remove hardware from box and sort by size.
- 2. Please check to see that all hardware and parts are present prior to start of assembly.
- 3. Please follow attached instructions in the same sequence as numbered to assure fast & easy assembly.



WARNING!

- 1. Don't attempt to repair or modify parts that are broken or defective. Please contact the store immediately.
- 2. This product is for home use only and not intended for commercial establishments.

ASSEMBLY TIME 10 MINUTES

PARTS IDENTIFICATION

A GLASS



1PC

B BASE



1PC

C POST



1PC

Z

HARDWARE IDENTIFICATION

1 BOLT (1/4" x 12mm BLK)



3PCS

2 ALLEN WRENCH (4mm)



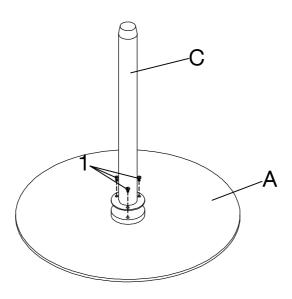
1PC

ITEM:709687 ASSEMBLY INSTRUCTIONS

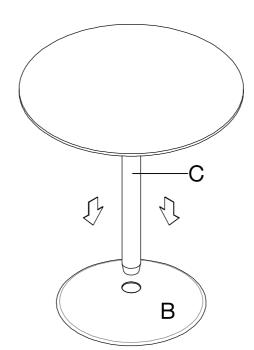


STEP 1

Do not tighten until each step is completed or instructed.



STEP 2



COMPLETE



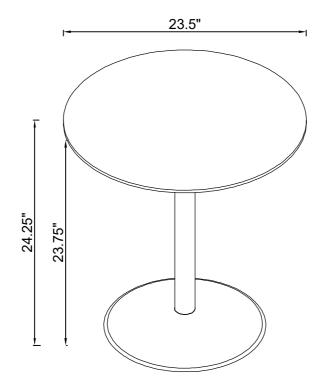
PAGE 3 OF 4

ITEM:709687 ASSEMBLY INSTRUCTIONS



Product Size: 597 DIA X 616 H (MM)

Product Size: 23.5" DIA X 24.25"



Note: Dimension tolerance ±5%



ASSEMBLY INSTRUCTIONS COASTER FINE FURNITURE



Fine Furniture for every stage of life

709688 COFFEE TABLE

REVISION 0: 12/04/2023

PAGE 1 OF 4

ITEM:709688 ASSEMBLY INSTRUCTIONS



ASSEMBLY TIPS:

- 1. Remove hardware from box and sort by size.
- 2. Please check to see that all hardware and parts are present prior to start of assembly.
- 3. Please follow attached instructions in the same sequence as numbered to assure fast & easy assembly.



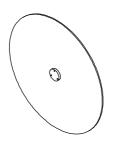
WARNING!

- 1. Don't attempt to repair or modify parts that are broken or defective. Please contact the store immediately.
- 2. This product is for home use only and not intended for commercial establishments.

ASSEMBLY TIME 10 MINUTES

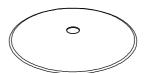
PARTS IDENTIFICATION

A GLASS



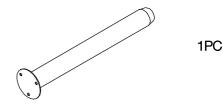
1PC

B BASE



1PC

C POST



HARDWARE IDENTIFICATION

1 BOLT (1/4" x 12mm BLK)

Ζ



3PCS

2 ALLEN WRENCH (4mm)



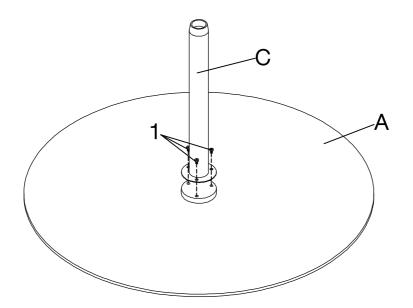
1PC

ITEM:709688 ASSEMBLY INSTRUCTIONS

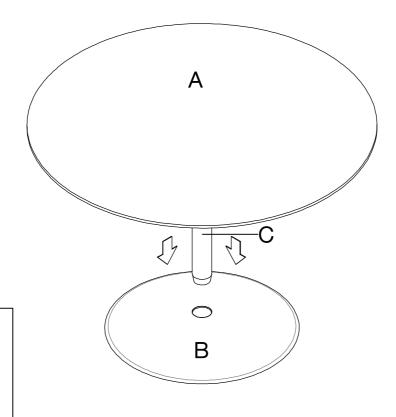


STEP 1

Do not tighten until each step is completed or instructed.



STEP 2



COMPLETE



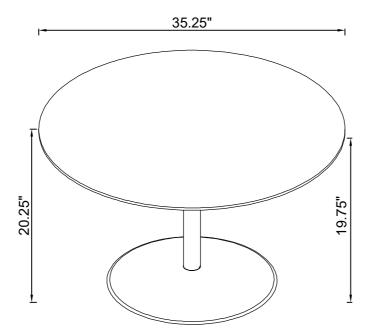
PAGE 3 OF 4

ITEM:709688 ASSEMBLY INSTRUCTIONS



Product Size: 895 DIA X 514 H (MM)

Product Size: 35.25" DIA X 20.25"



Note: Dimension tolerance ±5%