

# ASSEMBLY INSTRUCTIONS COASTER FINE FURNITURE



Fine Furniture for every stage of life

701790 *TV Stand* 

#### **ASSEMBLY INSTRUCTIONS**



#### **ASSEMBLY TIPS:**

- 1. Remove hardware from box and sort by size.
- 2. Please check to see that all hardware and parts are present prior to start of assembly.
- 3. Please follow attached instructions in the same sequence as numbered to assure fast & easy assembly.



#### WARNING!

- 1. Don't attempt to repair or modify parts that are broken or defective. Please contact the store immediately.
- 2. This product is for home use only and not intended for commercial establishments.



ASSEMBLY TIME

15 MINUTES

#### PARTS IDENTIFICATION

A TV STAND

1PC

B LEG FRAME

2PCS

C CENTER SUPPORT

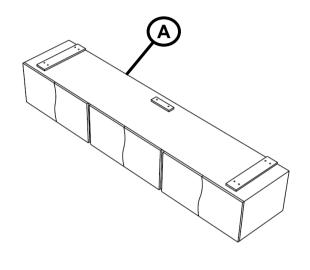
#### HARDWARE IDENTIFICATION

1	BOLT (M8 x 20mm - BLK)	10PCS
2	FLAT WASHER (M10 x 16mm - BLK)	10PCS
3	ALLEN WRENCH (5mm - BLK)	1PC

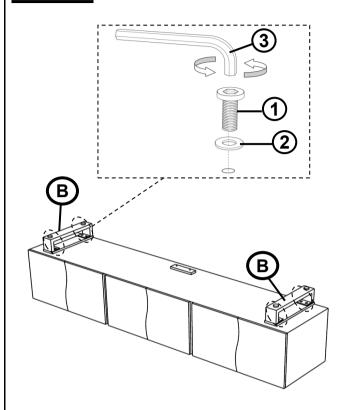
# COASTER FINE FURNITURE

### **ASSEMBLY INSTRUCTIONS**

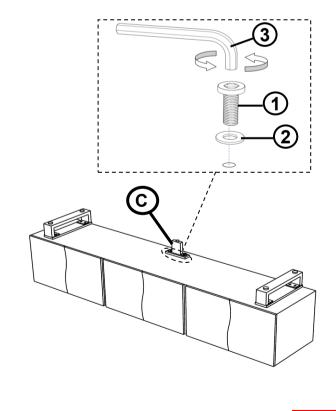
## STEP 1



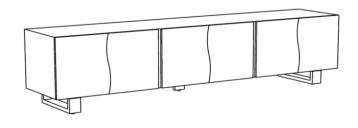
## STEP 2



## STEP 3



# STEP 4 COMPLETE

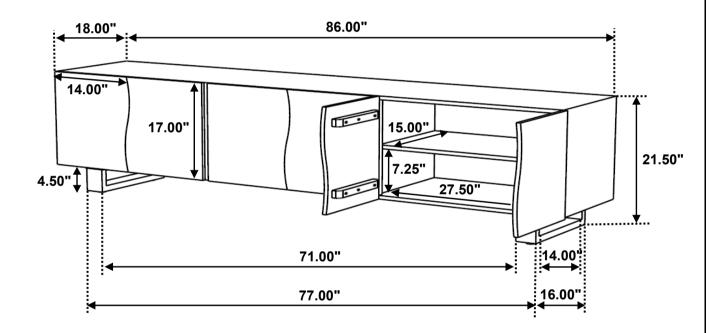




COASTERFURNITURE.COM

PAGE 3 OF 4





Note: Dimension tolerance ±5%



# ASSEMBLY INSTRUCTIONS COASTER FINE FURNITURE



Fine Furniture for every stage of life

701790 *TV Stand* 

#### **ASSEMBLY INSTRUCTIONS**



#### **ASSEMBLY TIPS:**

- 1. Remove hardware from box and sort by size.
- 2. Please check to see that all hardware and parts are present prior to start of assembly.
- 3. Please follow attached instructions in the same sequence as numbered to assure fast & easy assembly.



#### WARNING

- 1. Don't attempt to repair or modify parts that are broken or defective. Please contact the store immediately.
- 2. This product is for home use only and not intended for commercial establishments.



ASSEMBLY TIME

15 MINUTES

MAX TV SIZE:90"

### **PARTS IDENTIFICATION**

A TV STAND



1PC

B LEG FRAME



2PCS

C CENTER SUPPORT



1PC

#### HARDWARE IDENTIFICATION

1 BOLT (M8 x 20mm - BLK)



10PCS

2 FLAT WASHER (M10 x 16mm - BLK)



10PCS

3 ALLEN WRENCH (5mm - BLK)




1PC


# COASTER FINE FURNITURE

### **ASSEMBLY INSTRUCTIONS**


## STEP 1




## STEP 2



## STEP 3



# STEP 4 COMPLETE

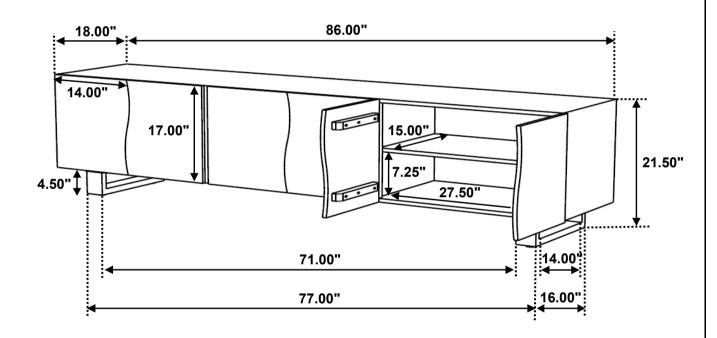




COASTERFURNITURE.COM

PAGE 3 OF 4





Note: Dimension tolerance ±5%