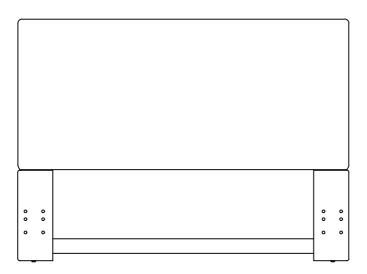


ASSEMBLY INSTRUCTIONS COASTER FINE FURNITURE



Fine Furniture for every stage of life

315985QF

Queen/Full Headboard

REVISION 0: 12/20/2021 REVISION 1: 06/08/2023



COASTERFURNITURE.COM

ITEM: 315985QF

ASSEMBLY INSTRUCTIONS

COASTER® FINE FURNITURE

ASSEMBLY TIPS:

- 1. Remove hardware from box and sort by size.
- 2. Please check to see that all hardware and parts are present prior to start of assembly.
- 3. Please follow attached instructions in the same sequence as numbered to assure fast & easy assembly.



WARNING!

- 1. Don't attempt to repair or modify parts that are broken or defective. Please contact the store immediately.
- 2. This product is for home use only and not intended for commercial establishments.

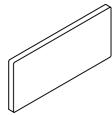


ASSEMBLY TIME

15 MINUTES

PARTS IDENTIFICATION

A HEADBOARD PANEL



1PC

D WOOD CLEAT



2PCS

B LEFT LEG



1PC

E HEADBOARD
BOTTOM RAIL



1PC

C RIGHT LEG



1PC

HARDWARE IDENTIFICATION

1 ALLEN WRENCH (4MM-RBW)



1PC

2 BIG LOCK WASHER (Ø 5/16 "-RBW)



12PCS

3 BIG BOLT (Ø 5/16 "X38mm-RBW)



12PCS

BIG FLAT WASHER (Ø 5/16 "-RBW)



12PCS

5 HEX NUT (1/4"x10mm)



6PCS

6 WRENCH (10MM-RBW)



1PC

7 SMALL BOLT (Ø 1/4 "X38mm-RBW)



6PCS

8 SMALL LOCK WASHER (Ø 1/4 "-RBW)

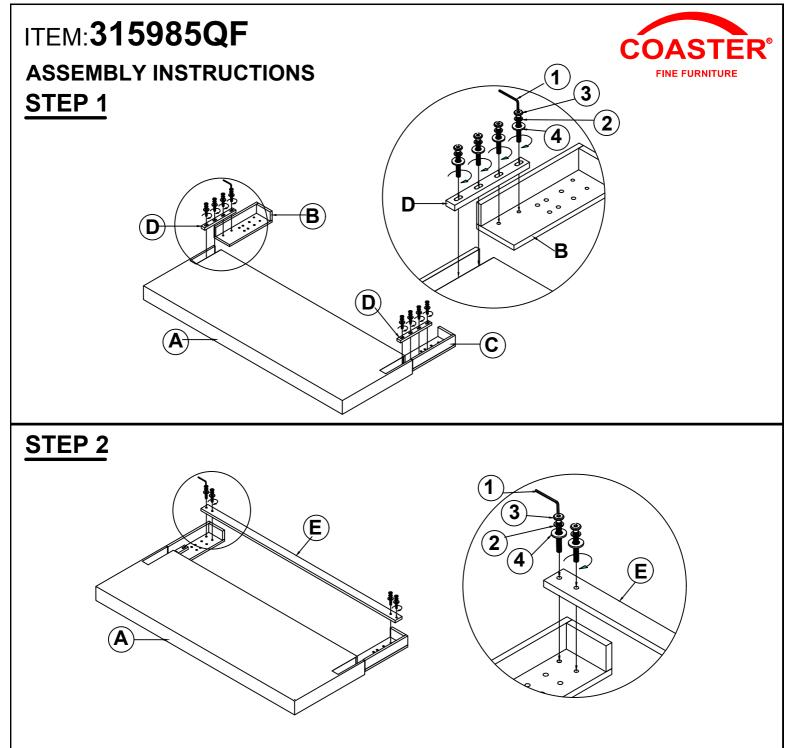


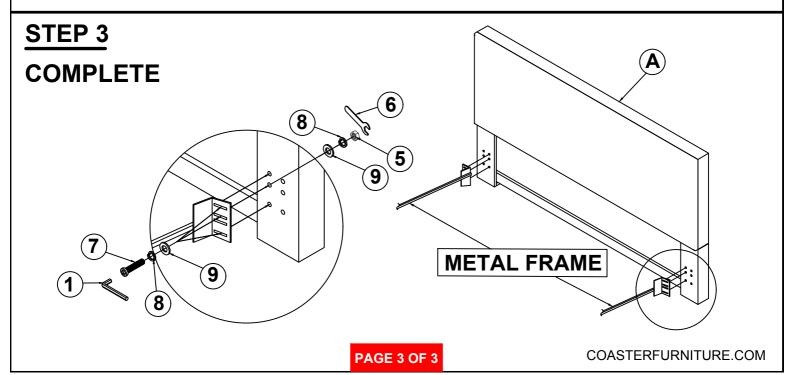
12PCS

9 SMALL FLAT WASHER (Ø 1/4 "-RBW)



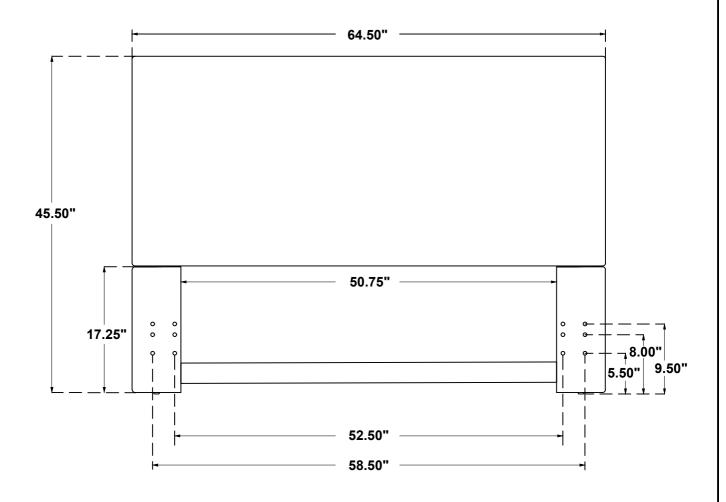
12PCS





ITEM: 315985QF





Note:Dimension tolerance±5%