subzero.com

FEATURES

- Upper cabinet refrigerator and two refrigerator drawers.
- Custom front panels and hardware allow for infinite design options.
- Point-of-use refrigeration that can be placed anywhere in the home.
- Self-contained compartments preserves food's goodness.
- Redesigned sleek, minimalist interior is lit by LEDs to reduce heat.
- Interactive control panel with touch screen and precise temperature control.
- Air purification system reduces odors, bacteria, viruses and ethylene gas.
- Internal dispenser provides filtered, chilled water inside refrigerator (model IT-30RID).
- Advanced water filtration system (model IT-30RID).
- Adjustable shelves are engineered for liquid nano-retention, so spills stay put.
- Crisper drawer provides a lowertemperature, higher-humidity freshness preservation zone.
- · Dampened hinges.
- · Smart Grid ready.
- Informational freshness cards inside the refrigerator for easy reference.
- ENERGY STAR® qualified.
- Star-K certified.







MODEL OPTIONS

REFRIGERATOR

Internal dispenser Without dispenser IT-30RID IT-30R

INTERIOR FEATURES

REFRIGERATOR

- 3 Adjustable glass shelves
- 1 Stationary shelf

Deli drawer with 2 adjustable dividers Adjustable dairy compartment

- 2 Adjustable door shelves
- 1 Stationary door shelf

High humidity crisper drawer with sliding cover and adjustable dividers

ACCESSORIES

- Stainless steel front panels with tubular or pro handles and 4" or 6" toe kick.
- Stainless steel tubular and pro handles.
- Dual installation kit.
- Dozen egg container.

Accessories available through an authorized Sub-Zero dealer. For local dealer information, visit the find a showroom section of our website, subzero.com.



subzero.com

SPECIFICAT	IONS
PRODUCT Dimensions Weight	30"W x 84"H x 24"D 400 lb
CAPACITY Refrigerator	16.5 cu ft
ELECTRICAL Supply Service	115 VAC, 60 Hz 15 amp circuit
PLUMBING Supply Pressure	¹ / ₄ " OD copper, braided stainless steel or PEX tubing 35–120 psi

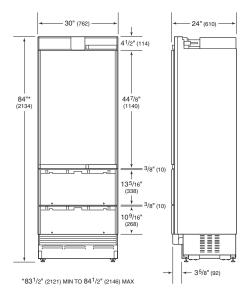
Overall dimensions do not include panels or handles. Dimensions will vary with panel thickness.

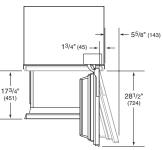
The depth of each integrated model is 24". Allow for panel thickness when planning the finished opening depth.

Specifications are subject to change without notice. Visit subzero.com/specs for the most up-to-date information.

Dimensions may vary \pm^{1}/ϵ^{*} (3). Dimensions in parentheses are millimeters unless otherwise specified.

DIMENSIONS






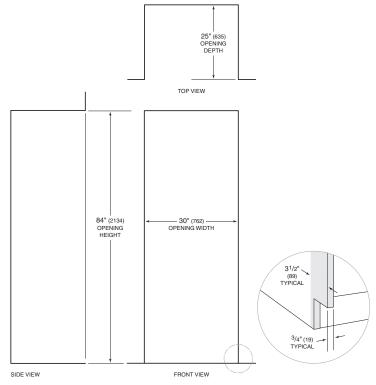
ELECTRICAL



PLUMBING



INSTALLATION



NOTE: Shaded areas will be visible and should be finished to match cabinetry.

©Sub-Zero, Inc. all rights reserved. 9/2013