Divani Lift chair





Divani

Our Lift Relaxers offer added support in the form of a reliable and easily operated chair, with all the Norwegian design and comfort of our original armchairs. For those who require that extra comfort and support, our Lift Relaxers are here to help.

The Divani Lift Relaxer achieves subtle sophistication through minimal stitching detail adding a touch of style, while the square-shaped armrests create a sleek, stylish effect.

The IMG promise

Our products are subjected to the highest Norwegian quality standards. Our comprehensive warranty policy is our promise to you that your furniture has been built to last.

Warranty - See warranty policy for more details.



Up to 2 sizes available

See reverse for specific option availability.



Functions - Features

1. Higher grade foam

Created through cold-cure foam technology, this ensures ergonomically correct seating posture and support which lasts.

2. Comfort precision headrest

Adjustable head and neck support gives you the ultimate comfort in all seating positions.

3. Height adjustable headrest

Enabling the headrest to be adjusted for taller individuals.



4. Effortless recline

The back recline and integrated footrest can easily be operated at the push of a button.

5. Steel interior springs

Steel springs located throughout the back and seat provide optimum support whilst cradling the body.

6. Solid frame construction

A steel and hardwood frame provides durability and strength.

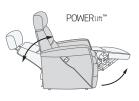
7. Remote control system

Allows you to easily operate the lift function, the backrest and footrest, or return to the home position.

Divani technical specifications



Lift Relaxer functions



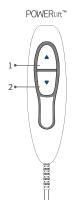
Powered recline



Manual Adjustable / tilt head and neck support



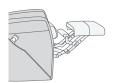
Lift support



Single Motor Lift Chair

- 1. Footrest extends followed by back
- 2. Backrest rises, followed by retracting footrest before chair lift function is activated.

Options for Divani Lift Relaxers



Without chaise

Measurements *

Product code	Total width	Total depth **	Total height	Seat width	Seat height	Seat depth	Total depth (reclined)	Wall clearance requirement
LF225 / Standard / Motor	76 cm / 29.9 in	87-91 cm / 34.2-35.8 in	101-114 & 141-154 cm / 39.7-44.8 & 55.5-60.6 in	49 cm / 19.2 in	47 cm / 18.5 in	55 cm / 21.6 in	154-162 cm / 60.6-63.7 in	21-29 cm / 8.2-11.4 in
LF325 / Large / Motor	83 cm / 32.6 in	92-95 cm / 36.2-37.4 in	101-114 & 141-154 cm / 39.7-44.8 & 55.5-60.6 in	55 cm / 21.6 in	47 cm / 18.5 in	55 cm / 21.6 in	155-163 cm / 61-64.2in	21-29 cm / 8.2-11.4 in

^{*} The dimensions are approximate and may vary with +/-2cm

^{**} Removing the chaise will reduce the total depth by 2cm