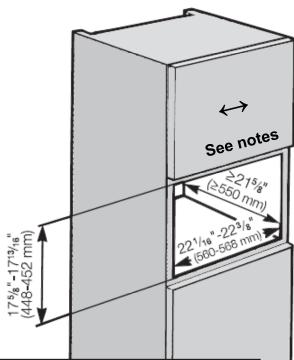


Page 1 of 4

H 4084 MasterChef Classic Design with DS 4045 Signature Series Handle H 4086 MasterChef Europa Design with DS 4043 Square Series Handle



Miele appliances can be installed flush or proud. Discuss your installation requirements with your architect, designer and installer.

Location Codes

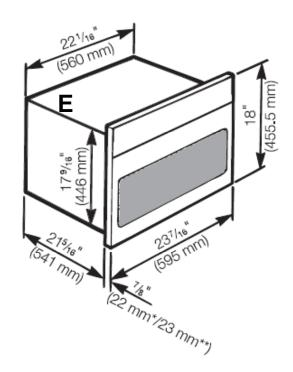
E – The oven comes equipped with a 7.2 ft. (2.2 m) power cord with a NEMA 14-30 P molded plug ready for connection to a: 120/240V, 20 A, 60 Hz power supply or 120/208V, 20 A, 60 Hz power supply.

O – 2 ½" ² minimum hole size for plug. Outlet to be installed in adjacent cabinetry

Notes

Width with optional Classic EBA Trim Kits: 22996178USA **EBA 5470** 27 3/8" Width 26"-26 ¼" Cabinet Cutout 22996179USA **EBA 5476** 29 13/16" Width 28 ¾" -28 ½" Cabinet Cutout Width with optional Europa EBA Trim Kits: 22996191USA **EBA 5570** 27 3/8" Width 26"-26 ¼" Cabinet Cutout 22996192USA **EBA 5576** 29 13/16" Width 28 ¾" -28 ½" Cabinet Cutout All installations must be done in

accordance with local codes.



- * Appliances with glass front
- ** Appliances with metal front Please view page 4

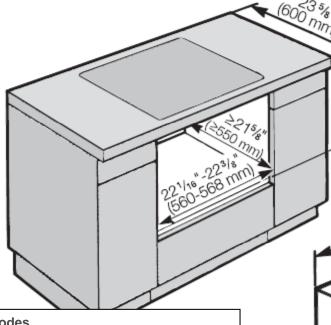


Page 2 of 4

H 4084 Classic Design with DS 4045 Signature Series Handle H 4086 Europa Design with DS 4043 Square Series Handle

When installed under a cooktop regard the installation instructions and dimensions of the cooktop

Miele appliances can be installed flush or proud. Discuss your installation requirements with your architect, designer and installer.



Location Codes

E – The oven comes equipped with a 7.2 ft. (2.2 m) power cord with a NEMA 14-30 P molded plug ready for connection to a: 120/240V, 20 A, 60 Hz power supply or 120/208V, 20 A, 60 Hz power supply.

 $O - 2 \frac{1}{2}$ " ² minimum hole size for plug. Outlet to be installed in adjacent cabinetry

Notes

Width with optional Classic EBA Trim Kits: 22996178USA **EBA 5470** 27 3/8" Width 26" – 26 $\frac{1}{4}$ " Cabinet Cutout 22996179USA **EBA 5476** 29 13/16" Width 28 $\frac{3}{4}$ " – 28 $\frac{1}{2}$ " Cabinet Cutout Width with optional Europa EBA Trim Kits: 22996191USA **EBA 5570** 27 3/8" Width 26" – 26 $\frac{1}{4}$ " Cabinet Cutout 22996192USA **EBA 5576** 29 13/16" Width 28 $\frac{3}{4}$ " – 28 $\frac{1}{2}$ " Cabinet Cutout

All installations must be done in accordance with local codes.

** Appliances with metal front

* Appliances with glass front

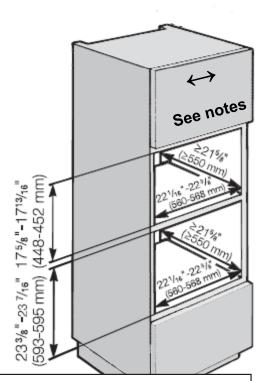
Please view page 4



Page 3 of 4

H 4084 Classic Design with DS 4045 Signature Series Handle

H 4086 Europa Design with DS 4043 Square Series Handle



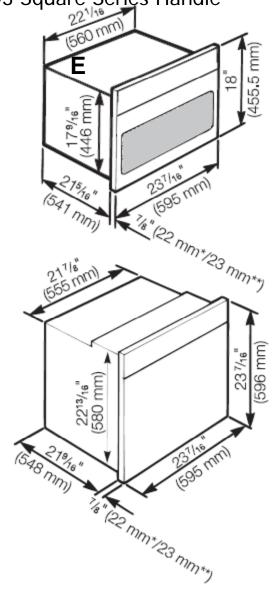
Location Codes

E – The oven comes equipped with a 7.2 ft. (2.2 m) power cord with a NEMA 14-30 P molded plug ready for connection to a: 120/240V, 20 A, 60 Hz power supply or 120/208V, 20 A, 60 Hz power supply.

O – 2 ½" ² minimum hole size for plug. Outlet to be installed in adjacent cabinetry

Notes

All installations must be done in accordance with local codes.



- * Appliances with glass front
- ** Appliances with metal front Please view page 4

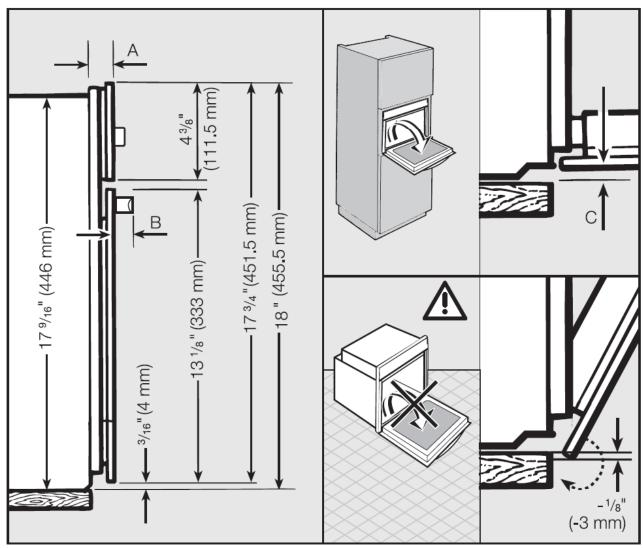


Page 4 of 4

H 4084 Classic Design with DS 4045 Signature Series Handle

H 4086 Europa Design with DS 4043 Square Series Handle

Machine front dimensions



A 7/8" (Appliance with glass front: 22 mm / Appliance with metal front: 23 mm)

B H 4084 BM: 2 3/16" (1.5 mm) H 4086 BM: 1 7/8" (47.5 mm)

C Appliances with glass front: 1/16" (1.5 mm) Appliances with metal front: 1/32" (0.5 mm)