VCIN60GWS 60-INCH CUSTOM INSERT

PROFESSIONAL® SERIES











FEATURES & BENEFITS

- Revel in creative freedom with Professional® Series custom inserts that can blend in with cabinetry or make a bold statement
- ★- Equipped with the Thermador Connected Experience by Home Connect®
 - Powerfully Quiet $\! ^{ \mathfrak{D} }$ system accepts integral, inline, and remote blowers
 - Beautiful illumination with multi-level, vivid LED lights
 - Features automatic mode, delay shut-off, and check filter light

ACCESSORIES (OPTIONAL)

25 ft. Blower Connector Cable - EXTNCB25W

For use with the following inline and remote blowers: VTR2FZ, VTI2FZ

Roofplate

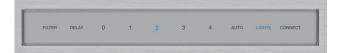
RFPLT1000P - For use with remote blower VTR2FZ

VCIN Trim Notes

NOTE: VCIN_GWS series custom insert models include hood trim pieces to complete the installation.

Remote Control Panel

REMCPW - Ability to vertically install on cabinetry or wall to control hood in a convenient location



GENERAL PROPERTIES

Features

Multi-Level LED Lights with Fading Transitions, Automatic Mode, Check Filter Reminder Light, Delay Shut-Off

Filter Reminder Light, Delay Shut-Off			
Operating Mode	Ducted		
Maximum CFM	Blower Sold Separately		
Number of Speed Settings	4-Stage		
Number of Lights	4		
Bulb Type	LED		
Light Lumens	100 – 150		
Light Color	3500 – 4000 K		
Total Power of the Lamps	4.8 W		
Damper Included	Yes		
Grease Filter Material	Stainless Steel		
Grease Filter Type	Commercial Style Baffle Filter		
Home Connect® (Wi-Fi Enabled)	Yes		
TECHNICAL DETAILS			
Watts	See Chart on Page 3		
Current	See Chart on Page 3		
Volts	120 V		
Frequency	60 Hz		
Plug Type	Fixed Connection		
DIMENSIONS & WEIGHT			
Overall Appliance Dimensions (Width of Canopy Included) (HxWxD)	12 7 /8" × 56 1 /4" × 20 5 /8"		
(Triadir or Gariep) moradou, (Tritting)			
Minimum Distance Above Gas / Electric Cooking Surface	30" Electric / 30" Gas		
Minimum Distance Above Gas / Electric	30" Electric / 30" Gas		

ACCESSORIES (REQUIRED)

Blower (Sold Separately)

BLOWER OPTIONS					
Remote Blowers (Mounted to Roof or External Wall)	VTR2FZ				
Inline Blowers (Mounted Between Kitchen and External Wall)	VTI2FZ				
Integrated Blower (Mounted in Hood)	VTN2FZ				
WARRANTY					
Limited Warranty Parts and Labor	2 Year				

Page 1 of 5 9 / 23

VCIN60GWS **60-INCH CUSTOM INSERT**

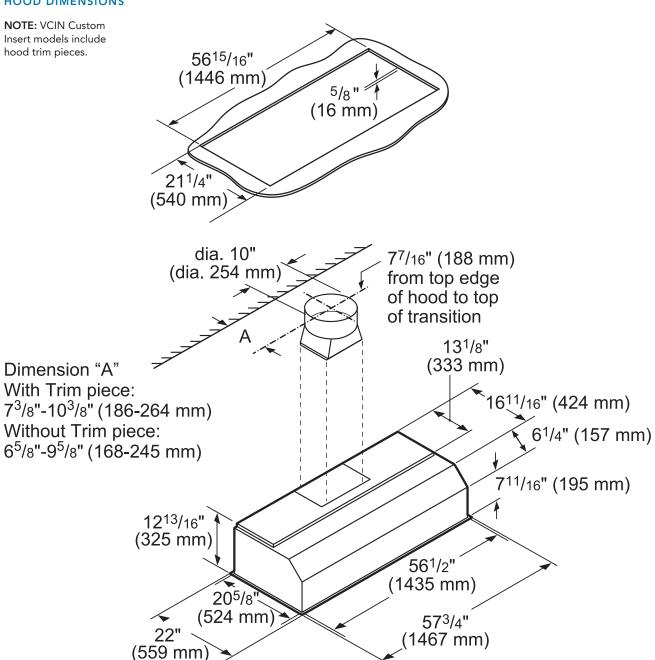




HOOD DIMENSIONS

NOTE: VCIN Custom Insert models include hood trim pieces.

Dimension "A"



Page 2 of 5 9 / 23 PROFESSIONAL® SERIES

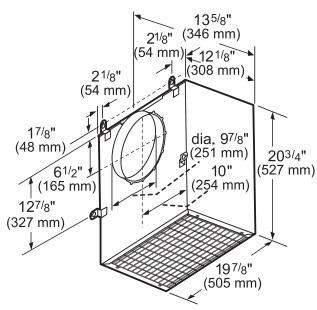


ELECTRIC LOAD (120V, 60HZ)

		Remote Blower	Inline Blower	Integrated Blower	
		VTR2FZ	VTI2FZ	VTN2FZ	
VCIN60GWS	Amps	11.1	11.1	9.5	
	Watts	1,332	1,332	1,140	

REMOTE BLOWERS (MOUNTED TO ROOF OR EXTERNAL WALL)

VTR2FZ



measurements in inches and mm

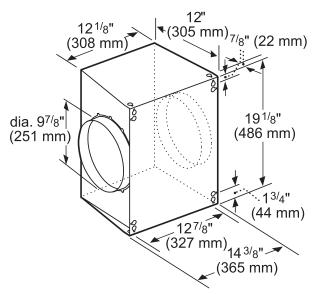
Page 3 of 5 9 / 23

PROFESSIONAL® SERIES



INLINE BLOWERS (MOUNTED BETWEEN KITCHEN AND EXTERNAL WALL)

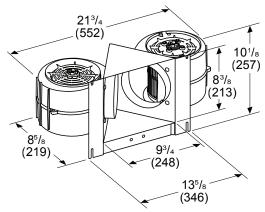
VTI2FZ



measurements in inches and mm

INTEGRATED BLOWERS (MOUNTED IN HOOD)

VTN2FZ



Measurements in inches (mm)

HVI PERFORMANCE VALUES

VCIN60GWS WITH BLOWER VTN2FZ								
	Pressure (in. H ² O)		Power (W)		CFM		Sones	
Exhaust	High Speed	Working Speed	High Speed	Working Speed	High Speed	Working Speed	High Speed	Working Speed
Vertical	0.1	0.016	7.11	3.27	1010	400	14.0	3.0

Page 4 of 5 9 / 23

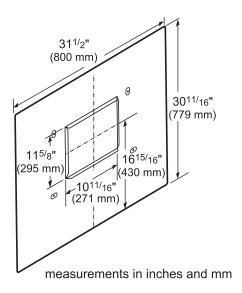
VCIN60GWS 60-INCH CUSTOM INSERT

PROFESSIONAL® SERIES



REMOTE BLOWER ACCESSORIES

ROOFPLATE-RFPLT1000P



EXTNCB25W

For use with the following Inline and Remote Blowers: VTR2FZ, VTI2FZ

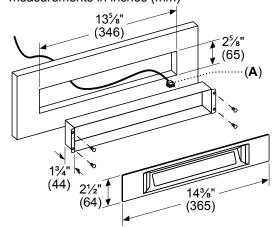
OPTIONAL ACCESSORIES

REMOTE CONTROL PANEL REMCPW



Convenience at your fingertips: The remote control accessory offers the freedom to extend your hood controls to a more reachable spot

measurements in inches (mm)



A: DBus Cable length: 30 feet (9180 mm)

These warranties give you specific legal rights and you may have other rights that vary from state to state. Limited warranty from date of delivery. For complete warranty details, refer to your Use & Care manual, or ask your dealer.

Specifications are for planning purposes only. Refer to installation instructions and consult your countertop supplier prior to making counter opening. Consult with a heating and ventilation engineer for your specific ventilation requirements. For the most detailed information, refer to installation instructions accompanying product or write to Thermador indicating the model number. Specifications are correct at time of printing. Thermador reserves the right to change product specifications or design without notice. Some models are certified for use in Canada. Thermador is not responsible for products that are transported from the U.S. for use in Canada.

1 800 735 4328 | USA THERMADOR.COM | CANADA THERMADOR.CA | ©2023 BSH HOME APPLIANCES CORPORATION. ALL RIGHTS RESERVED.

Page 5 of 6 9 / 23