





FEATURES & BENEFITS

- 15" telescopic design rises to capture heat, smoke, grease, and steam
- Flexible discharge design gives 6 configurations to maximize space
- Remote or inline blowers to reduce noise, integral for top performance
- Features automatic mode, delay shut-off, and check filter light
- Recirculation kit available, use with induction/electric cooktops only

BLOWERS AND TRANSITIONS

Remote Blowers VTR1FZ – 600 CFM

VTR2FZ – 1000 CFM

Inline Blowers

VTI1FZ – 600 CFM

VTI2FZ - 1000 CFM

Flexible Blower

VTD600P - 600 CFM

Remote and Inline Blower Downdraft Transitions
--

CVTSIDE6 - 6" Side / Rear Transition

CVTSIDE8 – 8" Side / Rear Transition

CVTSIDE10 – 10" Side / Rear Transition

CVTFRONT6 – 6" Round Front Plate

CVTFRONT8 – 8" Round Front Plate

CVTFRONT10 – 10" Round Front Plate

CVDUCT2 – 2' Rectangular Duct

CVTRECT2 – Transition for Rectangular Duct

GENERAL PROPERTIES	
Operating Mode	Convertible: Ducted / Recirculating
Maximum CFM	Blower Sold Separately
Number of Speed Settings	3-Stage
Motor Location	External
Number of Lights	N/A
Damper Included	No
Grease Filter Material	Washable Synthetic
Grease Filter Type	Multilayer Cassette
TECHNICAL DETAILS	
Current	10 A
Volts	120 V
Frequency	60 Hz
Plug Туре	120V-3 prong
Power Cord Length	30"
DIMENSIONS & WEIGHT	
Overall Appliance Dimensions (Width of Canopy Included) (HxWxD)	44 3/8 " × 37" × 2 3/4 "
Height of the Rise	15"
Diameter of Air Duct Internal	8"
Diameter of Air Duct External	6", 8" or 10"
Net Weight	47 lbs
ACCESSORIES (REQUIRED)	
Blower (Sold Separately)	
WARRANTY	
Limited Warranty Parts and Labor	2 Year

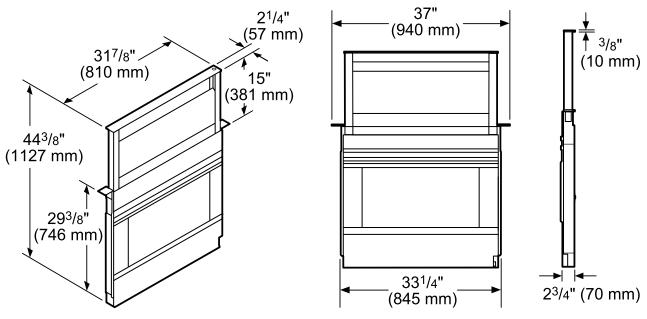
Recirculat	ion Kit – Use with induction/electric cooktops only
UCVRECI	RC
Replacem	ent Charcoal Filters
UCVFILTE	R
Downdraf Cooktops	t Gas Cooktop Seal Trim Kit (Required for Installation with Gas)
UCV36ST	
5 ft. Elect	rical Panel Extension Cable
EXTNCE5	
Roofplate	s
RFPLT600	P – For Use with 600 CFM Remote Blower VTR1FZ
RFPLT100	0P – For Use with 1000 CFM Remote Blower VTR2FZ
25 ft. Blov	ver Connector Cable
	ith the following inline, remote and flexible blowers: VTR1FZ, /TI1FZ, VTI2FZ, VTD600P



HVI PERFORMANCE VALUES

DOWNE	DOWNDRAFT UCVM36XS WITH BLOWER VTD600P								
		Pressure (in. H2O)		Power (W)		CFM		Sones	
Exhaust	Required Accessories	High Speed	Working Speed	High Speed	Working Speed	High Speed	Working Speed	High Speed	Working Speed
Front	None	0.1	0.016	306	69.4	450	180	11.0	1.2
Left	Optional Adapter Model: CVTSIDE8	0.1	0.016	297	69.2	410	160	9.0	0.9
Right		0.1	0.017	297	68.6	400	160	11.0	1.1
Rear		0.1	0.016	292	68.4	400	160	9.5	1.0
Bottom		0.1	0.016	296	68.2	420	170	8.5	0.9
Front	None	0.25	_	_	_	430	_	_	_
Left	Optional Adapter Model: CVTSIDE8	0.25	_	_	_	390	_	_	_
Right		0.25	_	_	_	380	_	_	_
Rear		0.25	_	_	_	380	_	_	_
Bottom		0.25	_	_	_	400	_	_	_

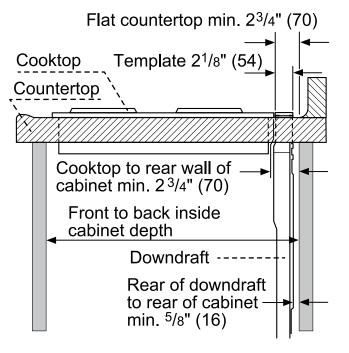
HOOD DIMENSIONS



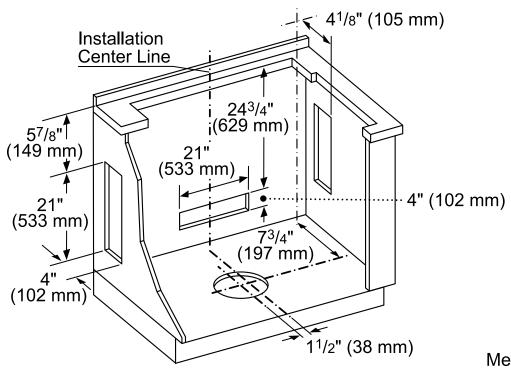
measurements in inches (mm)



CUTOUT AND CLEARANCE DIMENSIONS



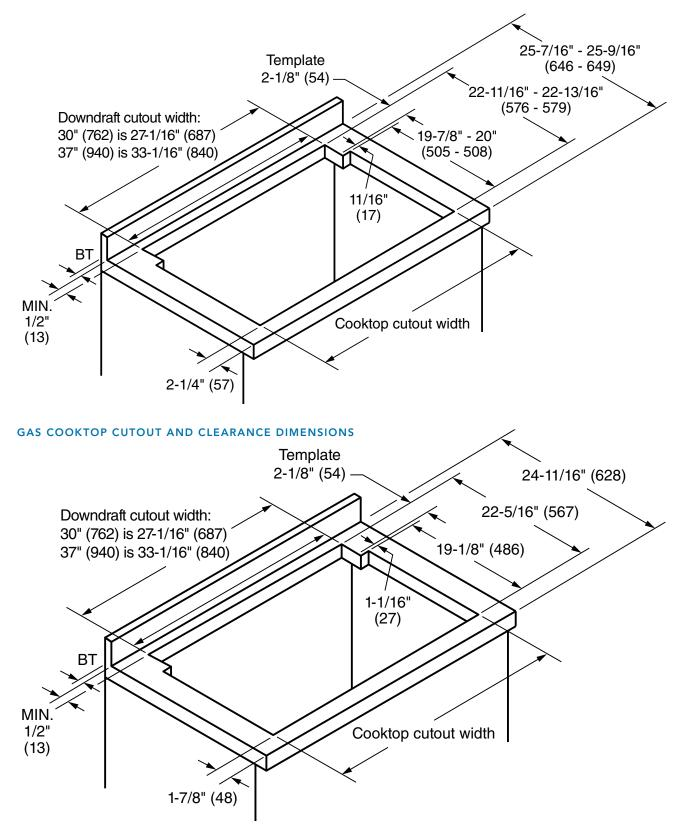
measurements in inches and (mm)



Measurements in inches (mm)



ELECTRIC OR INDUCTION COOKTOP CUTOUT AND CLEARANCE DIMENSIONS





ELECTRIC LOAD (120V, 60HZ)

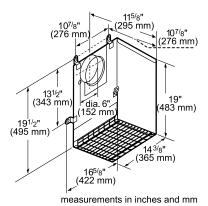
	-	Remote Blower		Inline	Inline Blower	
	-	VTR1FZ	VTR2FZ	VTI1FZ	VTI2FZ	VTD600P
UCVM36XS	Amps	3.25	5.35	2.95	5.49	4.5
	Watts	390	642	354	659	540

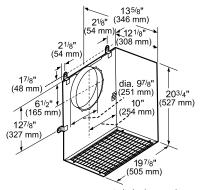
REMOTE OR INLINE BLOWER INSTALLATION

AVAILABLE REMOTE BLOWERS

VTR1FZ - 600 CFM

VTR2FZ - 1000 CFM

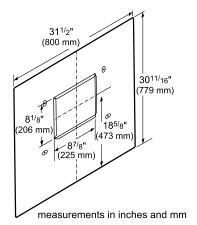




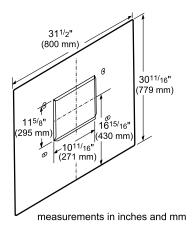
measurements in inches and mm

AVAILABLE ROOFPLATES

RFPLT600P – FOR USE WITH 600 CFM REMOTE BLOWER VTR1FZ

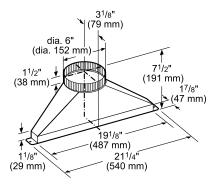


RFPLT1000P – FOR USE WITH 1000 CFM REMOTE BLOWER VTR2FZ



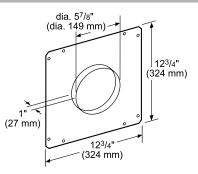


REMOTE OR INLINE BLOWER INSTALLATION CONTINUED





6" round transition allows for left, right, or rear venting. Use with inline and remote blowers, and ducting with 6" round duct connections.

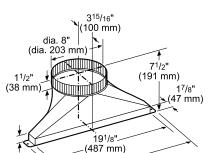


measurements in inches (mm)



CVTFRONT6

6" front rough-in plate allows for front venting. Use with inline and remote blowers, and ducting with 6" round duct connections.



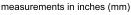
21¹/4"

(540 mm)

measurements in inches (mm)

11/8

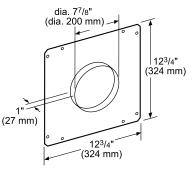
(29 mm)





CVTSIDE8

8" round transition allows for left, right, or rear venting. Use with VTD600P blower as an inline installation, and ducting with 8" round duct connections.

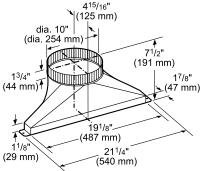


measurements in inches (mm)



CVTFRONT8

8" round front plate allows for front downward venting. Use with VTD600P blower as an inline installation, and ducting with 8" round duct connections.



measurements in inches (mm)



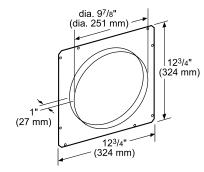
measurements in inches (mm)

CVTSIDE10

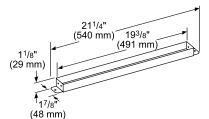
10" round transition allows for left, right, or rear venting. Use with inline and remote blowers, and ducting with 10" round duct connections.

CVDUCT2

Rectangular 2 ft. long x 1 7/8 in deep x 19 in wide duct. CVDUCT2 transition required to directly connect CVDUCT2 to sides or rear of downdraft housing. Can be used as an extension to exhaust through a cabinet or wall, and can be cut to modify length. For use with installation of inline or remote blower applications with CVTSIDE6, CVTSIDE8, and CVTSIDE10.



measurements in inches (mm)



measurements in inches (mm)



CVTFRONT10

10" front rough-in plate

allows for front venting.

Use with inline and remote

blowers, and ducting with

10" round duct connec-

CVTRECT2

tions.

Transition required to connect CVDUCT2 rectangular duct to downdraft housing at left, right, or rear

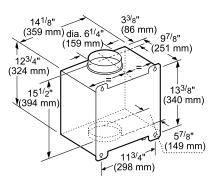




REMOTE OR INLINE BLOWER INSTALLATION CONTINUED

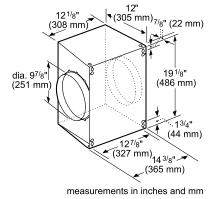
AVAILABLE INLINE BLOWERS

VTI1FZ - 600 CFM



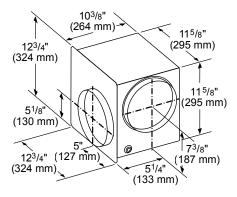
measurements in inches and mm

VTI2FZ - 1000 CFM



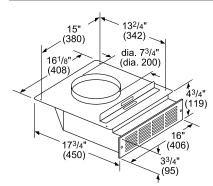
AVAILABLE FLEXIBLE BLOWER

VTD600P - 600 CFM

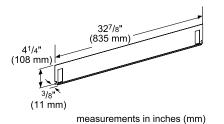


measurements in inches (mm)

OPTIONAL ACCESSORIES



Measurements in inches and (mm)





RECIRCULATION KIT

Includes 1 charcoal filter and 1 metal grill vent plate (blower sold separately). Use with induction/electric cooktops only



REPLACEMENT CHARCOAL FILTER UCVFILTER

Includes 1 replacement charcoal filter for UCVRECIRC recirculation kit

EXTNCE5

This cable extends 5 ft. to move the electrical panel out of the way to offer full installation flexibility in any ducting scenario while installing the downdraft. Ability to connect two cables together to make a 10 ft. cable.

EXTNCB25W

For use with the following inline, remote and flexible blowers: VTR1FZ, VTR2FZ, VTI1FZ, VTI2FZ, VTD600P


DOWNDRAFT GAS

COOKTOP SEAL TRIM KIT UCV36ST

Includes trim, seal, metal grill, and fasteners. Required for installations with 36" gas cooktops.



FLEXIBLE BLOWER INSTALLATION - FRONT EXHAUST EXAMPLE



- Front downward application with space under floor line for ductwork*

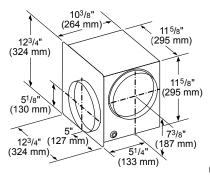
- Integral blower with front downward application can be used with

- Integral blower can rotate for left or right exhaust

- Elbow and ductwork are not included

optional recirculation kit*

REQUIRED BLOWER



VTD600P - 600 CFM

600 CFM flexible blower can be installed as an integrated or inline blower

measurements in inches (mm)

RECIRCULATION KIT

Includes 1 charcoal filter

(blower sold separately).

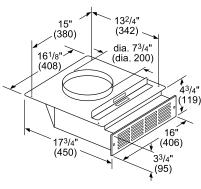
and 1 metal grill vent plate

Use with induction/electric

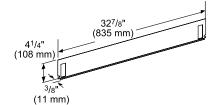
UCVRECIRC

cooktops only

OPTIONAL ACCESSORIES



Measurements in inches and (mm)



measurements in inches (mm)



DOWNDRAFT GAS COOKTOP SEAL TRIM KIT UCV36ST

Includes trim, seal, metal grill, and fasteners. Required for installations with 36" gas cooktops.



REPLACEMENT CHARCOAL FILTER UCVFILTER

Includes 1 replacement charcoal filter for UCVRECIRC recirculation kit


EXTNCE5

This cable extends 5 ft. to move the electrical panel out of the way to offer full installation flexibility in any ducting scenario while installing the downdraft. Ability to connect two cables together to make a 10 ft. cable.

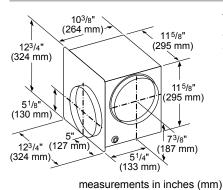
*For only front downward ducting applications, electrical panel must be remotely mounted. Optional 5' extension cable EXTNCE5 accessory is available to connect remotely placed electrical panel to downdraft. Refer to installation manual.



FLEXIBLE BLOWER INSTALLATION - FRONT EXHAUST WITH FLEXIBLE BLOWER BELOW FLOOR LINE EXAMPLE



REQUIRED BLOWER



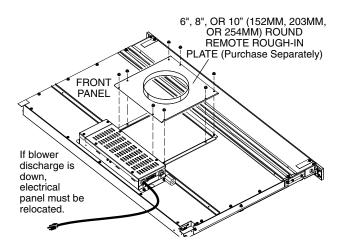
dia. 7⁷/8" (dia. 200 mm) -

1"²

. (27 mm) VTD600P - 600 CFM

600 CFM flexible blower can be installed as an integrated or inline blower

- Front downward application with space under floor line for ductwork*
- Elbow and ductwork are not included





12³/4'

(324 mm)

measurements in inches (mm)

measurements in inches (mm)

123/4"

(324 mm)



CVTFRONT8

connections.

8" round front plate allows for front downward venting.

Use with VTD600P blower

as an inline installation, and

ducting with 8" round duct

DOWNDRAFT GAS COOKTOP SEAL TRIM KIT UCV36ST

Includes trim, seal, metal grill, and fasteners. Required for installations with 36" gas cooktops.



(11 mm)


EXTNCE5

This cable extends 5 ft. to move the electrical panel out of the way to offer full installation flexibility in any ducting scenario while installing the downdraft. Ability to connect two cables together to make a 10 ft. cable.


*For front downward ducting applications, electrical panel must be remotely mounted. Optional 5' extension cable EXTNCE5 accessory is available to connect remotely placed electrical panel to downdraft. Refer to installation manual.



FLEXIBLE BLOWER INSTALLATION - LEFT OR RIGHT SIDE EXHAUST EXAMPLE



Left Side Exhaust



Right Side Exhaust

OPTIONAL ACCESSORIES



- Left or right side exhaust options to preserve precious kitchen storage space or if ducting is more convenient for these configurations*
- Requires at least 18" of clearance to fit the blower and transition
- Blower must be accessible for maintenance
- Elbow and ductwork are not included

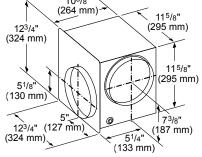


VTD600P - 600 CFM

or inline blower

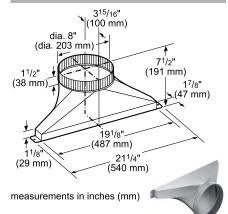
600 CFM flexible blower can

be installed as an integrated



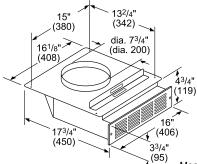
measurements in inches (mm)





CVTSIDE8

8" round transition allows for left or right venting. Use with VTD600P blower as an inline installation, and ducting with 8" round duct connections.



EXTNCE5

10 ft. cable.

RECIRCULATION KIT

Includes 1 charcoal filter and 1 metal grill vent plate (blower sold separately). Use with induction/electric cooktops only.

Measurements in inches and (mm)

This cable extends 5 ft. to move the electrical panel out of the way to

offer full installation flexibility in any ducting scenario while installing the downdraft. Ability to connect two cables together to make a



REPLACEMENT CHARCOAL FILTER UCVFILTER

Includes 1 replacement charcoal filter for UCVRECIRC recirculation kit



DOWNDRAFT GAS COOKTOP SEAL TRIM KIT UCV36ST

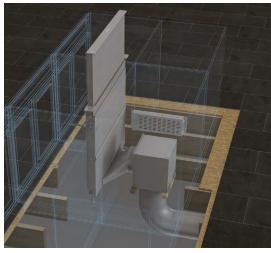
Includes trim, seal, metal grill, and fasteners. Required for installations with 36" gas cooktops.

*For only front downward ducting applications, electrical panel must be remotely mounted. Electrical panel can still be remotely mounted in other exhaust configurations if desired. Optional 5' extension cable EXTNCE5 accessory is available to connect remotely placed electrical panel to downdraft. Refer to installation manual.

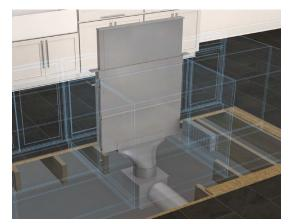
NOTE: Some applications may require deeper cabinets. Side and rear exhaust require at least 18" of clearance to fit the blower and/or ductwork. Refer to installation manual.



FLEXIBLE BLOWER INSTALLATION - REAR OR DOWNWARD EXHAUST EXAMPLE

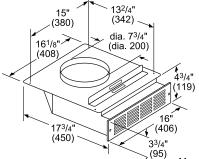


Rear Exhaust



Downward Exhaust

OPTIONAL ACCESSORIES





RECIRCULATION KIT

Includes 1 charcoal filter and 1 metal grill vent plate (blower sold separately). Use with induction/electric cooktops only.

Measurements in inches and (mm)



REPLACEMENT CHARCOAL FILTER UCVFILTER Includes 1 replacement charcoal filter for

Includes 1 replacement charcoal filter for UCVRECIRC recirculation kit



DOWNDRAFT GAS COOKTOP SEAL TRIM KIT UCV36ST

Includes trim, seal, metal grill, and fasteners. Required for installations with 36" gas cooktops.

APPLICATIO

- Rear or downward exhaust options to preserve precious kitchen storage space or if ducting is more convenient for these configurations*
- Requires at least 18" of clearance to fit the blower and transition
- Blower must be accessible for maintenance
- Elbow and ductwork are not included

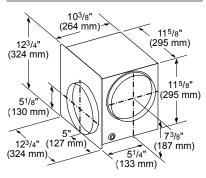
REQUIRED BLOWER

VTD600P - 600 CFM

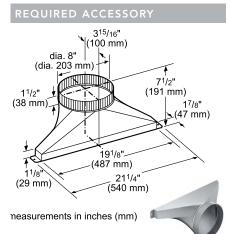
or inline blower

600 CFM flexible blower can

be installed as an integrated



measurements in inches (mm)



CVTSIDE8

8" round transition allows for rear or downward venting. Use with VTD600P blower as an inline installation, and ducting with 8" round duct connections.

*For only front downward ducting applications, electrical panel must be remotely mounted. Electrical panel can still be remotely mounted in other exhaust configurations if desired. Optional 5' extension cable EXTNCE5 accessory is available to connect remotely placed electrical panel to downdraft. Refer to installation manual.

NOTE: Some applications may require deeper cabinets. Side and rear exhaust require at least 18* of clearance to fit the blower and/or ductwork. Refer to installation manual.




EXTNCE5

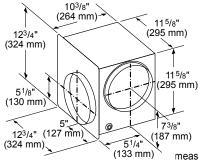
This cable extends 5 ft. to move the electrical panel out of the way to offer full installation flexibility in any ducting scenario while installing the downdraft. Ability to connect two cables together to make a 10 ft. cable.



FLEXIBLE BLOWER INSTALLATION - SIDE EXHAUST WITH SLIM 2' RECTANGULAR DUCT EXAMPLE



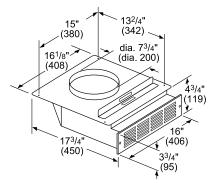
- Side exhaust option to preserve precious kitchen storage space or if ducting is more convenient for this configuration*
- A slim 2' rectangular duct is available to place flexible blower in areas such as unused corner in island or peninsula applications
- Blower must be accessible for maintenance
- Elbow and ductwork are not included



VTD600P -

600 CFM 600 CFM flexible blower can be installed as an integrated or inline blower

measurements in inches (mm)





RECIRCULATION KIT UCVRECIRC

Includes 1 charcoal filter and 1 metal grill vent plate (blower sold separately). Use with induction/electric cooktops only

Measurements in inches and (mm)

REPLACEMENT CHARCOAL FILTER UCVFILTER

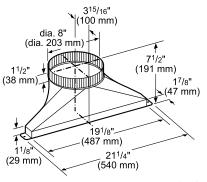
Includes 1 replacement charcoal filter for UCVRECIRC recirculation kit

DOWNDRAFT GAS COOKTOP SEAL TRIM KIT UCV36ST

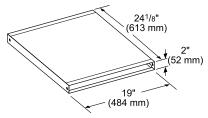
Includes trim, seal, metal grill, and fasteners. Required for installations with 36" gas cooktops.

EXTNCE5

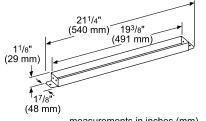
This cable extends 5 ft. to move the electrical panel out of the way to offer full installation flexibility in any ducting scenario while installing the downdraft. Ability to connect two cables together to make a 10 ft. cable.

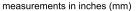


measurements in inches (mm)



measurements in inches (mm)







8" round transition to connect CVDUCT2 to VTD600P. Use with VTD600P blower as an inline installation, and ducting with 8" round duct connections.



CVDUCT2

Rectangular 2 ft. long x 1 7/8 in deep x 19 in wide duct. CVDUCT2 transition required to directly connect CVDUCT2 to sides or rear of downdraft housing. Can be used as an extension to exhaust through a cabinet or wall, and can be cut to modify length. For use with installation of inline or remote blower applications with CVTSIDE6, CVTSIDE8, and CVTSIDE10.

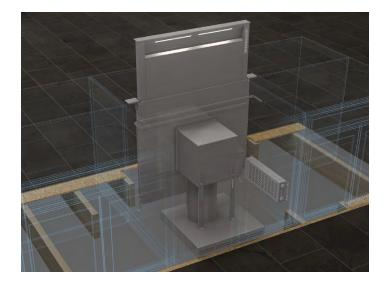


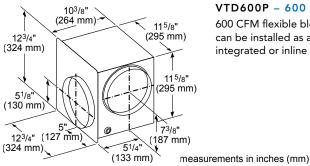
Transition required to connect CVDUCT2 rectangular duct to downdraft housing at left, right, or rear

*For only front downward ducting applications, electrical panel must be remotely mounted. Electrical panel can still be remotely mounted in other exhaust configurations if desired. Optional 5' extension cable EXTNCE5 accessory is available to connect remotely placed electrical panel to downdraft. Refer to installation manual



FLEXIBLE BLOWER INSTALLATION – RECIRCULATION EXAMPLE

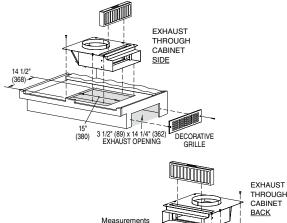


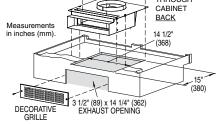


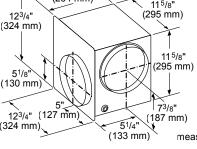
VTD600P - 600 CFM

600 CFM flexible blower can be installed as an integrated or inline blower

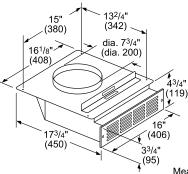
- Allows for non-ducted downdraft installation by eliminating the need to exhaust to the exterior of the home*
- Recirculation module and metal grill vent plate placement can be rotated for flexible exhaust placement
- Elbow and ductwork are not included
- Use with induction/electric cooktops only







REQUIRED ACCESSORIES



and 1 metal grill vent plate

(blower sold separately). Use with induction/electric cooktops only

RECIRCULATION KIT

Includes 1 charcoal filter

Measurements in inches and (mm)

UCVRECIRC



REPLACEMENT CHARCOAL FILTER UCVFILTER

Includes 1 replacement charcoal filter for UCVRECIRC recirculation kit

DOWNDRAFT GAS COOKTOP SEAL TRIM KIT UCV36ST

Includes trim, seal, metal grill, and fasteners. Required for installations with 36" gas cooktops.

EXTNCE5



This cable extends 5 ft. to move the electrical panel out of the way to offer full installation flexibility in any ducting scenario while installing the downdraft. Ability to connect two cables together to make a 10 ft. cable.

*For front downward ducting applications, electrical panel must be remotely mounted. Optional 5' extension cable EXTNCE5 accessory is available to connect remotely placed electrical panel to downdraft. Refer to installation manual.

These warranties give you specific legal rights and you may have other rights that vary from state to state. Limited warranty from date of delivery. For complete warranty details, refer to your Use & Care manual, or ask your dealer.

Specifications are for planning purposes only. Refer to installation instructions and consult your countertop supplier prior to making counter opening. Consult with a heating and ventilation engineer for your specific ventilation requirements. For the most detailed information, refer to installation instructions accompanying product or write to Thermador indicating the model number. Specifications are correct at time of printing. Thermador reserves the right to change product specifications or design without notice. Some models are certified for use in Canada Thermador is not responsible for products that are transported from the U.S. for use in Canada

1 800 735 4328 | USA THERMADOR.COM | CANADA THERMADOR.CA | ©2023 BSH HOME APPLIANCES CORPORATION. ALL RIGHTS RESERVED.