## **RF23DB9700**

## SAMSUNG

Bespoke Counter Depth 4-Door Flex<sup>™</sup> Refrigerator with Beverage Zone<sup>™</sup> and Auto Open Door



### Available Colors



Morning Blue Glass







Auto Open Door

### Design

White Glass

Charcoal Glass

- Bespoke Design
- Beverage Zone<sup>™</sup>
- Counter Depth
- Slide-In Shelf
- LED Lighting
- Gallon Door Bin

### Technology

- Wi-Fi Enabled
- UV Deodorizing Filter
- Power Cool & Power Freeze
- Door Alarm
- Water Filter Indicator

### Performance

- FlexZone<sup>™</sup>
- Dual Auto Ice Maker with Ice Bites<sup>™</sup> and Cubed Ice
- Extra-Large Flexible Storage
- 2 Crisper Drawers
- Triple Cooling
- Metal Cooling

### Rating



ENERGY STAR® rated: 634 kWh/yr

## 🍪 SmartThings

### **Signature Features**

### **Color Customization**

Customize the design of your refrigerator with changeable door panels. Choose from a variety of colors and two finishes to create a space that fits your style.

### Beverage Zone<sup>™</sup>

Enjoy a fridge within your fridge with two temperature settings, perfect for beverages, desserts, and more. Choose from an internal dispenser or a built-in AutoFill Water Pitcher that automatically refills, with the option to infuse with a flavor.

### Auto Open Door

Open the refrigerator with ease, even if your hands are full, with Auto Open Door. With just a light touch of the door sensor, the refrigerator door will fully open.

### Dual Ice Maker with Ice Bites™

Select from cubed ice or Ice Bites<sup>™</sup> that chills your drink faster.\* \*Compared to cubed ice.

- Auto Open Door

## RF23DB9700

## SAMSUNG

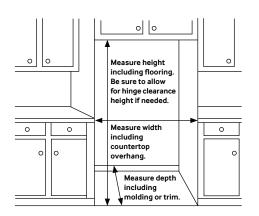
# Bespoke Counter Depth 4-Door Flex<sup>™</sup> Refrigerator with Beverage Zone<sup>™</sup> and Auto Open Door

### **Installation Specifications**

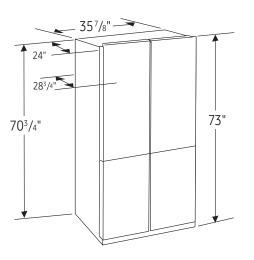
- 1. Measure the height, width and depth of the opening, making sure to include baseboards, molding tile, countertop overhang, etc. Check to be sure there is enough room to open the door (consider walls, islands or other obstacles when measuring).
- 2. Refer to illustrations below to determine dimensions.
- 3. Allow 2.5" of clearance on hinge side of refrigerator when installing next to a wall.
- 4. Allow 2" minimum clearance at rear for proper air circulation and water/electrical connections. Allow a 3/8" minimum clearance at sides and top for ease of installation.
- 5. Ensure each door and entryway in the home is wide enough for the refrigerator to be moved through easily.

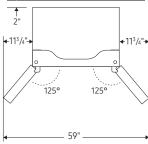
For optimal usage and ability to open refrigerator doors completely, do not install next to a wall.

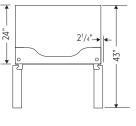
Please note: The following dimensions and cutout information is for planning purposes only. For complete installation details, consult manual packed with product or download manual online at samsung.com.



### Dimensions







### Total Capacity: 22.5 cu. ft.

### Refrigerator: 13.7 cu. ft.

- 1 Slide-In Shelf, 3 Tempered Glass Spill-Proof Shelves
- 2 Clear Crisper Drawers
- 6 Door Bins with 1 Gallon Door Bin
- LED Lighting

#### Freezer: 4.4 cu. ft.

- Dual Ice Maker in Freezer (Ice Bites<sup>™</sup> or Cubed Ice) 2 Ice Buckets with Cover and 1 Scoop
- 4 Slide-Out Shelves
- 6 Door Bins
- LED Lighting

### FlexZone<sup>™</sup>: 4.4 cu. ft.

• 5 Temperature Settings: Freeze, Soft Freeze, Meat/Fish, Fruit/Veggies, Beverage

### Accessories

Water Filter: HAF-QIN

### Warranty

One (1) Year Parts and Labor on Refrigerator Five (5) Years Parts and Labor on Sealed Refrigeration System Only<sup>\*</sup> Ten (10) Years Parts and Five (5) Years Labor on Digital Inverter Compressor \*Compressor, evaporator, condenser, drier and connecting tubing.

### **Product Dimensions**

Dimensions (WxHxD with hinges and doors):  $35^{7}/_{8}$ " x 73" x 28<sup>3</sup>/<sub>4</sub>" Dimensions (WxHxD without hinges and doors):  $35^{7}/_{8}$ " x 70<sup>3</sup>/<sub>4</sub>" x 24"

### Shipping Dimensions (WxHxD)

Dimensions: 381/4" x 785/8" x 305/8"

Color	Model #	UPC Code	Product & Shipping Weight (lbs)	
Fingerprint Resistant Stainless Steel	RF23DB9700QL	887276826868		357.1
White Glass	RF23DB970012	887276826851	343.9	363.8

#### **Bespoke Panel Color Selection**

Stainless Steel, White Glass, Charcoal Glass, Matte Black Steel, Morning Blue Glass

Actual color may vary. Design, specifications, and color availability are subject to change without notice. Non-metric weights and measurements are approximate

©2024 Samsung Electronics America, Inc., 85 Challenger Road, Ridgefield Park, NJ 07660. Tel: 800-SAMSUNG. samsung.com. Samsung is a registered trademark of Samsung Electronics Co., Ltd.