## **ASSEMBLY INSTRUCTIONS**

Model: U6026 Sofa Description: Reclining Sofa

Thank you for purchasing this quality product. Be sure to check all packing material carefully for small parts that may have come loose inside the carton during shipment

PARTS LIST					PARTS LIST				
NO.	DESCRIPTION	SKETCH	QTY	NO.	DESCRIPTION	SKETCH	QTY		
A	SEAT BODY		1 PC	E	LEFT EAR		1 PC		
В	LSF BACK REST		1 PC	F	RIGHT EAR		1 PC		
С	MIDDLE BACK REST		1 PC	G	LEFT ARM PILLOW		1 PC		
D	RSF BACK REST		1 PC	н	RIGHT ARM PILLOW		1 PC		

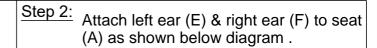
HARDWARE LIST					HARDWARE LIST				
NO.	DESCRIPTION	SKETCH	QTY	NO.	DESCRIPTION	SKETCH	QTY		
к	POWER SUPPLY		1 PC						

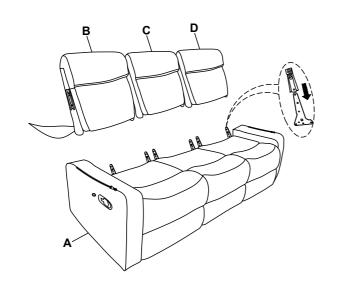
## **ASSEMBLY INSTRUCTIONS**

Model: U6026 Sofa Description: Reclining Sofa

Thank you for purchasing this quality product. Be sure to check all packing material carefully for small parts that may have come loose inside the carton during shipment

Step 1: Attach LSF back rest (B) midle backrest (D) & right back rest to seat (A) as shown below digram.

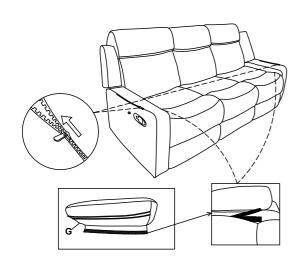


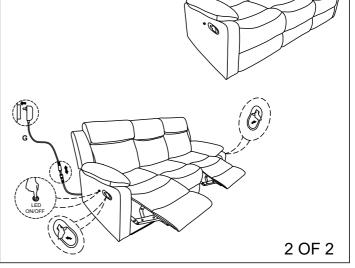


B C D

Step 3: Use left arm pillow (G) to connect to left arm & right arm pillow connect to right arm by zipper as shown below diagram.

Step 4: Use adapter (G) to connect to power to open led by pressing the button on/off
Pull out handle to open the footrest as shown below diagram.





Made in Vietnam