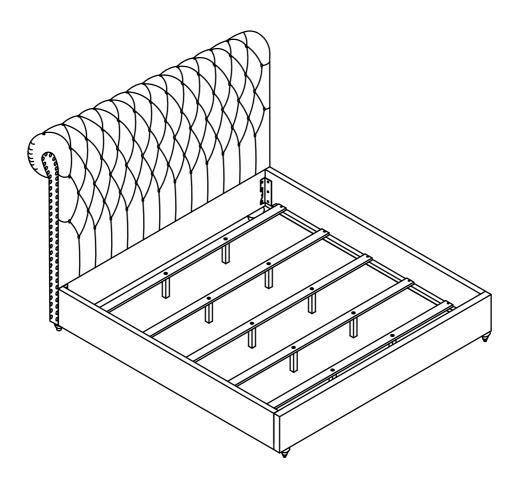


ASSEMBLY INSTRUCTIONS COASTER FINE FURNITURE



Fine Furniture for every stage of life

360341KE(B1&B2) Eastern King Bed

REVISION: 07/24/2024

PAGE 1 OF 6

ITEM: 360341KE(B1&B2)



ASSEMBLY INSTRUCTIONS

ASSEMBLY TIPS:

- 1. Remove hardware from box and sort by size.
- 2. Please check to see that all hardware and parts are present prior to start of assembly.
- 3. Please follow attached instructions in the same sequence as numbered to assure fast & easy assembly.



WARNING!

- 1. Don't attempt to repair or modify parts that are broken or defective. Please contact the store immediately.
- 2. This product is for home use only and not intended for commercial establishments.



ASSEMBLY TIME

30 MINUTES

PARTS IDENTIFICATION

B1 (BOX 1)

A HEADBOARD PANEL



1PC

B HEADBOARD LEG



2PCS

B2 (BOX 2)

C FOOTBOARD PANEL



1PC

D FOOTBOARD LEG



2PCS

E BED RAIL



2PCS

F BED SLAT



4PCS

G BED SLAT SUPPORT WITH LEVELER



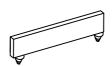
10PCS

HB 360341KE(B1) FROM BOX 1 HEADBOARD COMPLETE



1PC

FB FROM BOX 2 FOOTBOARD COMPLETE



1PC

ITEM: 360341KE(B1&B2)



ASSEMBLY INSTRUCTIONS

ASSEMBLY TIPS:

- 1. Remove hardware from box and sort by size.
- 2. Please check to see that all hardware and parts are present prior to start of assembly.
- 3. Please follow attached instructions in the same sequence as numbered to assure fast & easy assembly.

\triangle

WARNING!

- 1. Don't attempt to repair or modify parts that are broken or defective. Please contact the store immediately.
- 2. This product is for home use only and not intended for commercial establishments.

HARDWARE IDENTIFICATION

Z-B2 (BOX 2) - HARDWARE PACK IS LOCATED IN 360341KE(B2)

1	ALLEN WRENCH (5mm - BLK)		1PC	BOLT 2 (Ø 5/16" x 32mm - BLK) 24	4PCS
3	HEADBOARD CORNER BRACKET - RIGHT (200mm x 60mm x 40mm x2mm - BLK)		2PCS	HEADBOARD CORNER 4 BRACKET - LEFT (200mm x 60mm x 40mm x2mm - BLK) 2	PCS
5	LOCK WASHER (Ø 5/16 "-BLK)		24PCS	6 FLAT WASHER (Ø 5/16" - BLK)	4PCS
7	FLAT HEAD SCREW (M4 x 30mm - BLK)	mmm>	10PCS		

NOTE:

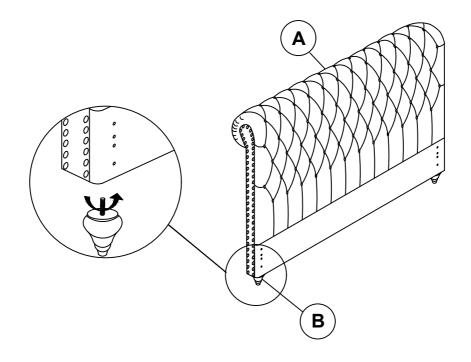
Phillips hesd screw driver is required in the assemply process; however, manufacturer does not provided this item.

ITEM:360341KE(B1&B2)

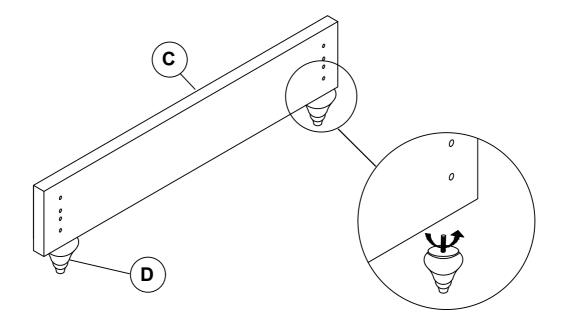


ASSEMBLY INSTRUCTIONS

STEP 1



STEP 2



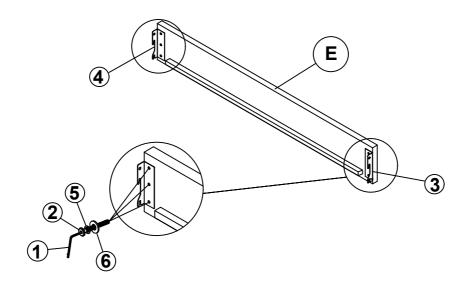
PAGE 4 OF 6

ITEM: 360341KE(B1&B2)

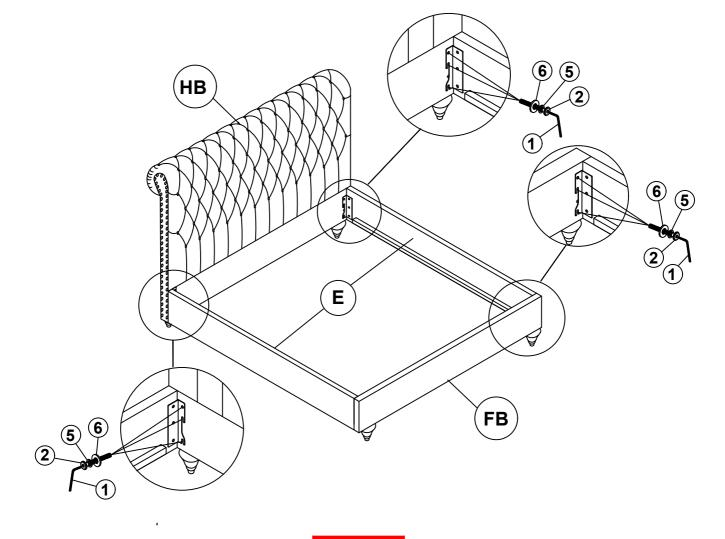


ASSEMBLY INSTRUCTIONS

STEP 3



STEP 4



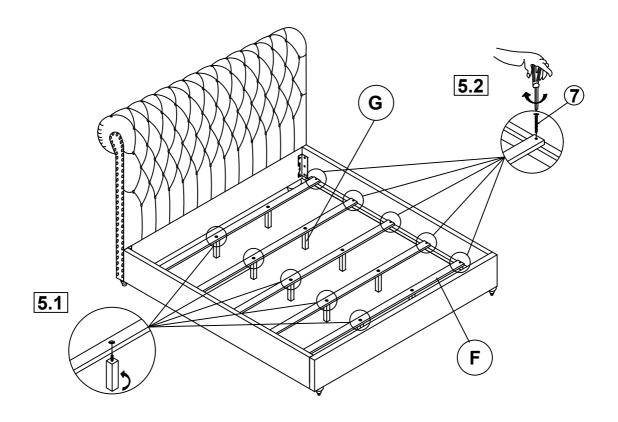
PAGE 5 OF 6

ITEM:360341KE(B1&B2)

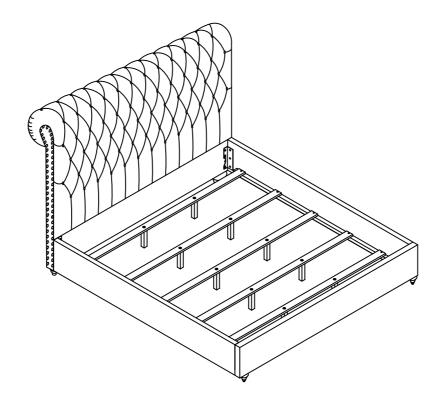
COASTER

ASSEMBLY INSTRUCTIONS

STEP 5



STEP 6 COMPLETE



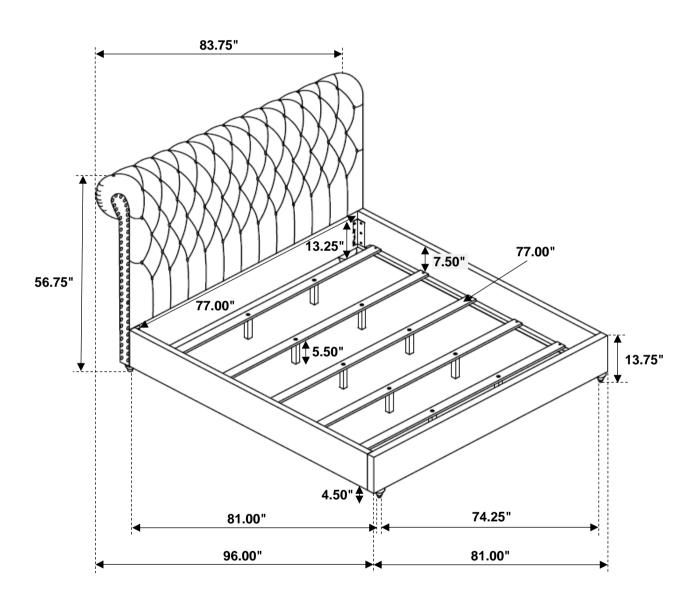


PAGE 6 OF 6

ITEM:360341KE(B1&B2)



Inner Size: 77.00"W x 81.00"D



Note: Dimension tolerance ±5%