

### ASSEMBLY INSTRUCTIONS COASTER FINE FURNITURE



Fine Furniture for every stage of life

193671 *Dining Table* 

REVISION 0: 01/10/2025

PAGE 1 OF 4

COASTERFURNITURE.COM

#### **ASSEMBLY INSTRUCTIONS**



#### **ASSEMBLY TIPS:**

- 1. Remove hardware from box and sort by size.
- 2. Please check to see that all hardware and parts are present prior to start of assembly.
- 3. Please follow attached instructions in the same sequence as numbered to assure fast & easy assembly.



#### **WARNING!**

- 1. Don't attempt to repair or modify parts that are broken or defective. Please contact the store immediately.
- 2. This product is for home use only and not intended for commercial establishments.



ASSEMBLY TIME

15 MINUTES

#### **PARTS IDENTIFICATION**

A TOP 1PC

B LEG 1PC

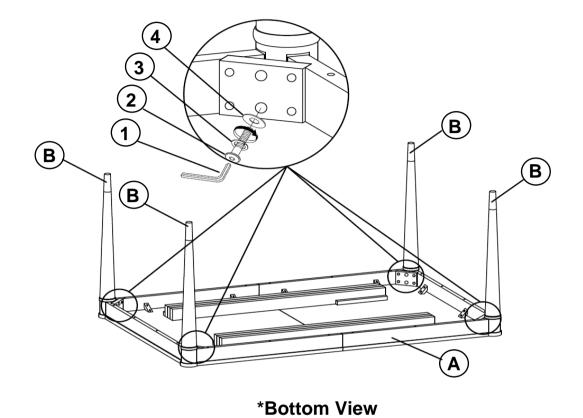
C LEAF

#### **HARDWARE IDENTIFICATION**

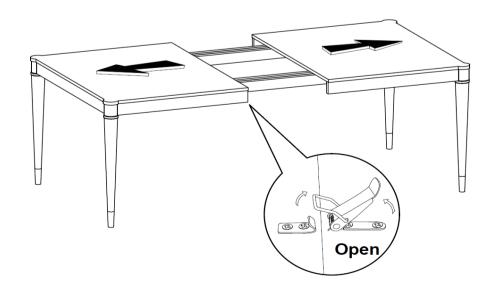
1	ALLEN WRENCH (M5 x 65mm - BLK)	1PC
2	BOLT (M8 x 60mm - RBW)	8PCS
3	LOCK WASHER (M8 - RBW)	8PCS
4	FLAT WASHER (M8 - RBW)	8PCS



# ASSEMBLY INSTRUCTIONS STEP 1



### STEP 2

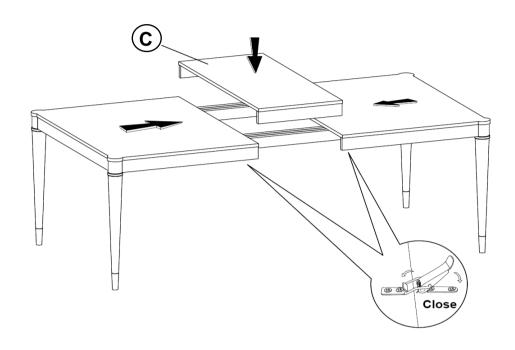


PAGE 3 OF 4

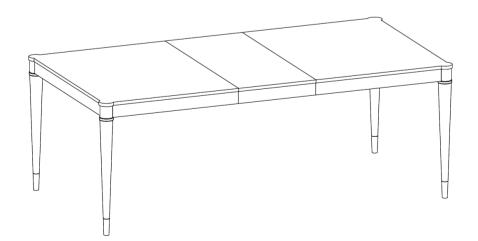
COASTERFURNITURE.COM



# ASSEMBLY INSTRUCTIONS STEP 3

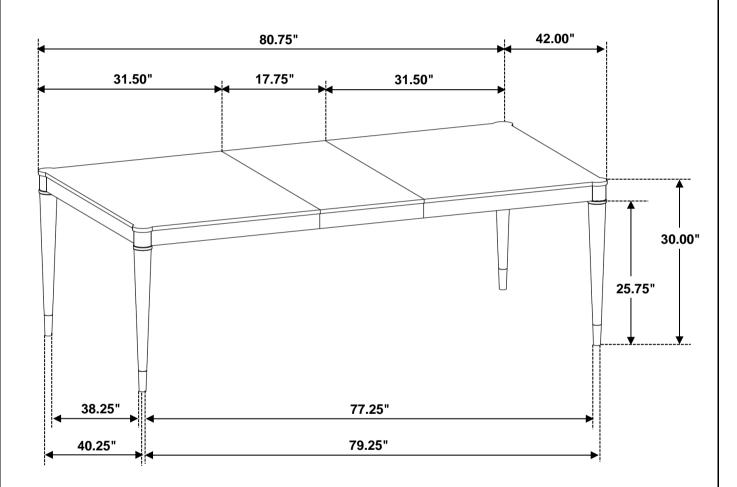


# STEP 4 COMPLETE









Note: Dimension tolerance ±5%



# ASSEMBLY INSTRUCTIONS COASTER FINE FURNITURE



Fine Furniture for every stage of life

### 193672 Side Chair

#### **ASSEMBLY INSTRUCTIONS**



#### **ASSEMBLY TIPS:**

- 1. Remove hardware from box and sort by size.
- 2. Please check to see that all hardware and parts are present prior to start of assembly.
- 3. Please follow attached instructions in the same sequence as numbered to assure fast & easy assembly.



#### **WARNING!**

- 1. Don't attempt to repair or modify parts that are broken or defective. Please contact the store immediately.
- 2. This product is for home use only and not intended for commercial establishments.



ASSEMBLY TIME

10 MINUTES

#### **PARTS IDENTIFICATION**

A SEAT AND BACK




1PC

B FRONT LEG



2PCS

C BACK LEG



2PCS

#### **HARDWARE IDENTIFICATION**

1 ALLEN WRENCH (M4 x 100mm - BLK)



1PC

2 SHORT BOLT (M6 x 40mm - RBW)



4PCS

3 LONG BOLT (M6 x 60mm - RBW)



4PCS

4 LOCK WASHER (M6 - RBW)



8PCS

5 FLAT WASHER (M6 - RBW)



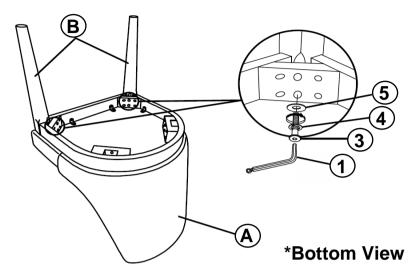
8PCS

#### NOTE:

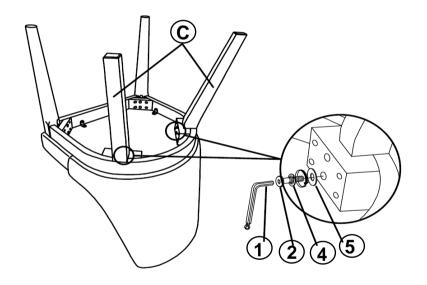
Quantities shown are for one chair.

# COASTER

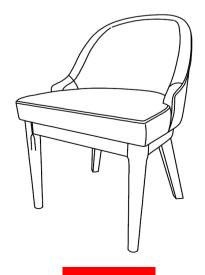
## ASSEMBLY INSTRUCTIONS STEP 1



### STEP 2

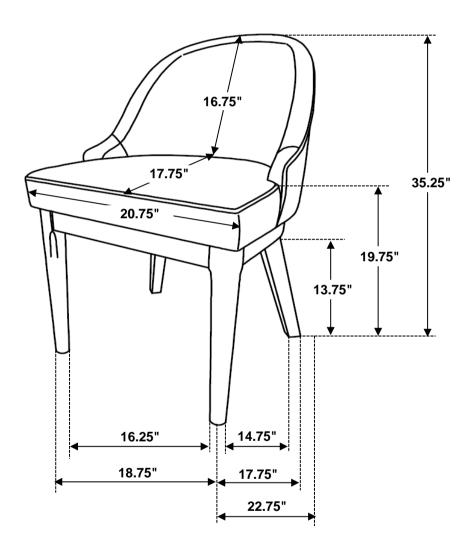


# STEP 3 COMPLETE









Note: Dimension tolerance ±5%