Thermador.\*\*

**CUSTOM PANEL-READY** 







Also Available:

T24UC925DS - With Professional Collection Handle T24UC915DS - With Masterpiece® Collection Handle

### **FEATURES & BENEFITS**

- Customizable cooling modes in refrigerator drawer Refrigerator, Pantry, Bar and Quick Chill
- Soft Close drawers for ultra-smooth closing
- Customizable drawer organization
- Filtered Automatic Ice Maker
- LED Lighting
- Drawer mats keep items from sliding and remove for easy cleaning
- Touch electronic controls for temperature management

GENERAL PROPERTIES	
Custom Panel-Ready	Yes
Soft Close Drawers	Yes
Lighting	LED Lighting
Customizable Aluminum Dividers / Shelving	Yes
Removable Drawer Mats	Yes
Filtered Automatic Ice Maker	Yes
Full Extension Drawers	Yes
Drawer Open Alarm	Yes
Quick Chill	Yes
Touch Electronic Controls	Yes
STAR-K Certified Sabbath Mode	Yes
CAPACITY	
Total Capacity (cu. ft.)	4.3 cu. ft.
TEMPERATURE RANGES	
Refrigerator	33°F (0.5°C) to 47°F (8.5°C)
Freezer	-8°F (-22°C) to 6°F (-14.5°C)
Pre-Set Cooling Modes	Refrigerator 37°F (3°C) Pantry 44°F (7°C) Bar 34°F (1°C)
Quick Chill	Refrigerator 33°F (0.5°C) for approximately 24 hours Freezer -8°F (-22°C) for approximately 24 hours
TECHNICAL DETAILS	
Watts (W) / Current (A) / Volts (V)	150 W / 15 Amp / 115 V
Frequency (Hz)	60 Hz
Power Cord Length (in.)	60"
Plug Type	120V 3-Wire
DIMENSIONS & WEIGHT	
Appliance Dimensions (H $\times$ W $\times$ D) (in.)	34 <b>1/8</b> "* x 23 <b>7/8</b> " x 23 <b>5/8</b> "
Required Cutout Size (H $\times$ W $\times$ D) (in.)	34 <b>1/2</b> "-35 1/4" x 24" x 24"
Net / Gross Weight (lbs.)	144.5 / 155.5 lbs.
EFFICIENCY	
ENERGY STAR® Certified	Yes
Annual Energy Consumption	442 kWh

Limited, Entire Appliance, Parts and Labor on any Part of the Refrigerator that Fails Because of a Manufacturing Defect

### 2 Year

Limited Warranty for Sealed Refrigeration System\*; Parts and Labor 3rd to 6th Year

Limited Warranty for Sealed Refrigeration System\*; Parts Only

7th to 12th Year

Page 1 of 4 11 / 24

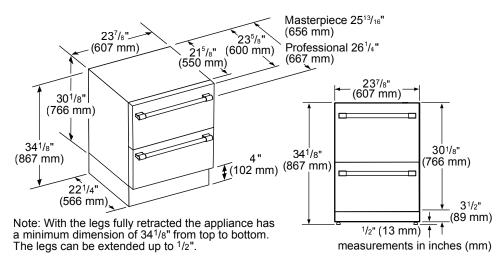
<sup>\*</sup>Height adjustable + 1/2" (13 mm) with legs fully extended

<sup>\*\*</sup>Sealed refrigeration system includes compressor, evaporator, condenser, dryer / strainer and connection tubing

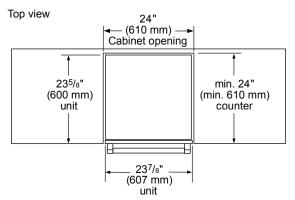


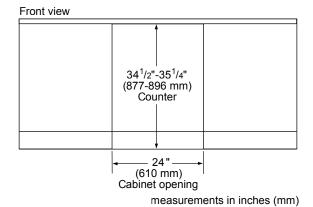
**CUSTOM PANEL-READY** 

### DOUBLE DRAWER REFRIGERATOR / FREEZER PRODUCT DIMENSIONS



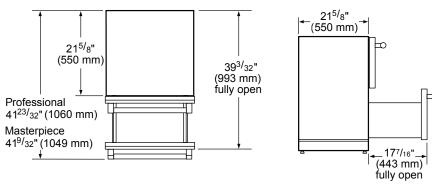
#### DOUBLE DRAWER REFRIGERATOR / FREEZER CUTOUT DIMENSIONS





Thermador double drawer under counter top dimension. (Unit door flushed with the cutout) measurements in inches (mm)

# DOUBLE DRAWER REFRIGERATOR / FREEZER CLEARANCE DIMENSIONS

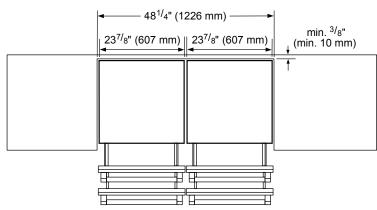


Page 2 of 4 11 / 24



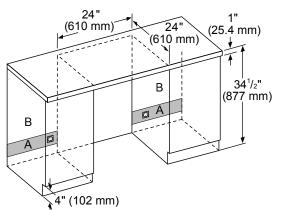
**CUSTOM PANEL-READY** 

#### DOUBLE DRAWER REFRIGERATOR / FREEZER SIDE-BY-SIDE INSTALLATION



measurements in inches (mm)

### DOUBLE DRAWER REFRIGERATOR / FREEZER CUTOUT DIMENSIONS & ELECTRICAL LOCATION



A:
Recommended area for installation connection - a 2<sup>1</sup>/<sub>2</sub>" (63 mm) diameter hole is recommended.
Location of power cord at base of the appliance.



B:

It is recommended that the water connection is placed adjacent to the installation cavity, so that it can be accessed without uninstalling the appliance.

For flush installation, recommend outlet and water connection to be placed to the side of the unit and not directly behind.

measurements in inches (mm)

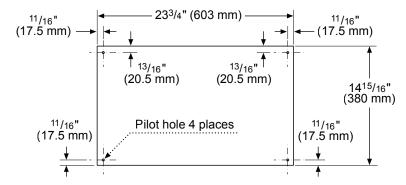
Page 3 of 4 11 / 24



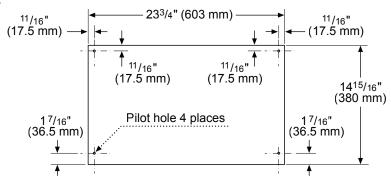
**CUSTOM PANEL-READY** 

#### DOUBLE DRAWER REFRIGERATOR / FREEZER CUSTOM PANEL DIMENSIONS - TOP AND BOTTOM DRAWER PANELS

Top Drawer



**Bottom Drawer** 



#### Important:

- The thickness of both the overlay panels must be 3/4" (19 mm).
- Overlay panel must not weigh more than 10 lbs (4.54 kg) each.
- Overlay panels weighing more than recommended may cause damage to your appliance.
- It is recommended to have the help of a second person to install the panel.
- Use the recommended tools in the installation manual to facilitate the installation
  of the panel. Failure to use the recommended tools or the help of a second person may
  result in damage to panel and/or the appliance.
- To install the panel, use only the screws included in the "Installation Kit".

Create the custom overlay panel using the dimensions shown.

measurements in inches (mm)

### **ACCESSORIES (OPTIONAL)**

HANDLES





Professional Collection Handle Kit, Set of 2 (20 13/16" wide)



MS20HNDL20

Masterpiece® Collection Handle Kit, Set of 2 (20 1/2" wide)





UCTRFLTR10 Water Filter

These warranties give you specific legal rights and you may have other rights that vary from state to state. Limited warranty from date of delivery. For complete warranty details, refer to your Use & Care manual, or ask your dealer.

Specifications are for planning purposes only. Refer to installation instructions and consult your countertop supplier prior to making counter opening. Consult with a heating and ventilation engineer for your specific ventilation requirements. For the most detailed information, refer to installation instructions accompanying product or write to Thermador indicating the model number. Specifications are correct at time of printing. Thermador reserves the right to change product specifications or design without notice. Some models are certified for use in Canada. Thermador is not responsible for products that are transported from the U.S. for use in Canada.

 $1\,800\,735\,4328 \mid USA\,THERMADOR.COM\mid CANADA\,THERMADOR.CA\mid @2024\,BSH\,HOME\,APPLIANCES\,CORPORATION.\,ALL\,RIGHTS\,RESERVED.\,AUCTOR (CORPORATION)$ 

Page 4 of 4 11 / 24