

## ASSEMBLY INSTRUCTIONS COASTER FINE FURNITURE



Fine Furniture for every stage of life

# 108051 <u>Dining Table</u>

REVISION 0: 05/09/2023 PAGE 1 OF 3 COASTERFURNITURE.COM

## ITEM: 108051



#### **ASSEMBLY INSTRUCTIONS**

#### **ASSEMBLY TIPS:**

- 1. Remove hardware from box and sort by size.
- 2. Please check to see that all hardware and parts are present prior to start of assembly.
- 3. Please follow attached instructions in the same sequence as numbered to assure fast & easy assembly.



#### **WARNING!**

- 1. Don't attempt to repair or modify parts that are broken or defective. Please contact the store immediately.
- 2. This product is for home use only and not intended for commercial establishments.



ASSEMBLY TIME

15 MINUTES

#### **PARTS IDENTIFICATION**

A TOP



1PC

B LEG



4PCS

#### **HARDWARE IDENTIFICATION**

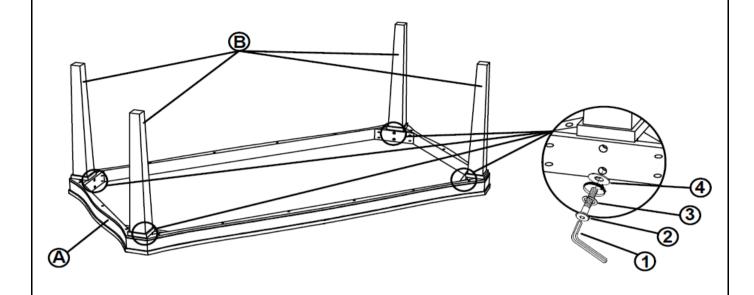
1	ALLEN WRENCH (M5 - BLK)	1PC
2	BOLT (M8 x 50mm - RBW)	8PCS
3	LOCK WASHER (M8 - RBW)	8PCS
4	FLAT WASHER (M8 - RBW)	8PCS

## ITEM: 108051

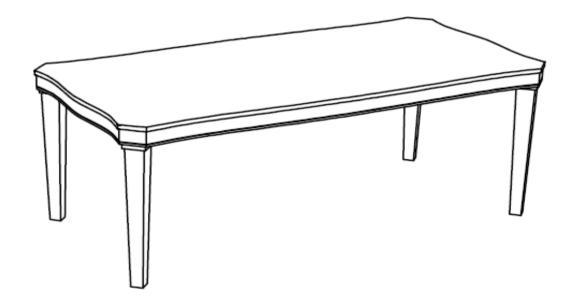


## ASSEMBLY INSTRUCTIONS

## STEP 1



# STEP 2 COMPLETE

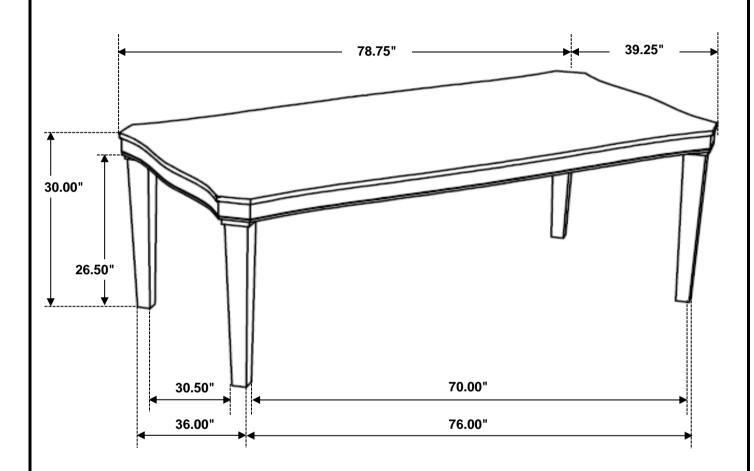




COASTERFURNITURE.COM

# IТЕМ:**108051**





Note: Dimension tolerance ±5%

COASTERFURNITURE.COM