GTE16DTH

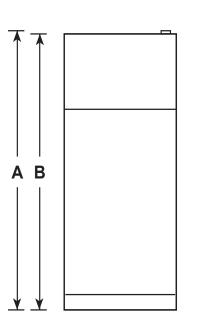
GE Appliances ENERGY STAR[®] 15.5 Cu. Ft. Top-Freezer Refrigerator

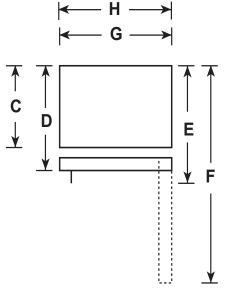
DIMENSIONS AND INSTALLATION INFORMATION (IN INCHES)

FRONT VIEW

TOP VIEW

OVERALL	Height to top of hinge (in.) A	64-3/4
	Height to top of case (in.) B	64-1/4
	Case depth without door (in.) C	25-3/4
	Case depth less door handle (in.) D	29-1/2
	Case depth with door handle (in.) E	31-5/8
	Depth with fresh food door open 90 $^{\circ}$ (in.) ${\rm \textbf{F}}$	55-7/8
	Width (in.) G	28
	Width with door open 90° with door handle (in.) ${\bf H}$	30-5/8
AIR CLEARANCES	Each side (in.)	3/4
	Top (in.)	1
	Back (in.)	2







For answers to your Monogram, GE Café[™] Series, GE Profile[™] Series or GE Appliances product questions, visit our website at geappliances.com or call GE Answer Center[®] Service, 800.626.2000.





GTE16DTH GE Appliances ENERGY STAR[®] 15.5 Cu. Ft. Top-Freezer Refrigerator

FEATURES AND BENEFITS

2014 ENERGY STAR® qualified

High-gloss handle - Provides a polished appearance that can cleaned with ease Upfront temperature controls - Easy-to-use controls regulate both fresh food and freezer sections

Full-width and multi-level adjustable wire shelves - Conveniently holds tall or odd-shaped items in the fresh food section

Equipped for optional icemaker - Easily accommodates the installation of an icemaker

Adjustable-humidity drawers - Controls helps food stay fresh

Gallon door storage - Larger items are easily accommodated in the door

Adjustable wire freezer shelf - Easily adjusts between two positions to accommodate items of all shapes and sizes

Spillproof freezer floor - Seamless design of the freezer floor wipes up easily for quick cleanup

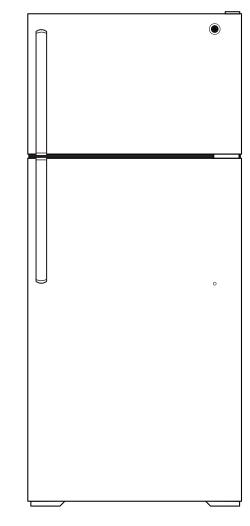
Model GTE16DTHWW - White

Model GTE16DTHCC - Bisque

Model GTE16DTHBB - Black









As an ENERGY STAR® partner, GE has determined that this product meets the ENERGY STAR guidelines for energy efficiency.