

email: info@riverside-furniture.com

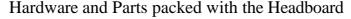
SARIEL Bedroom Assembly Instructions

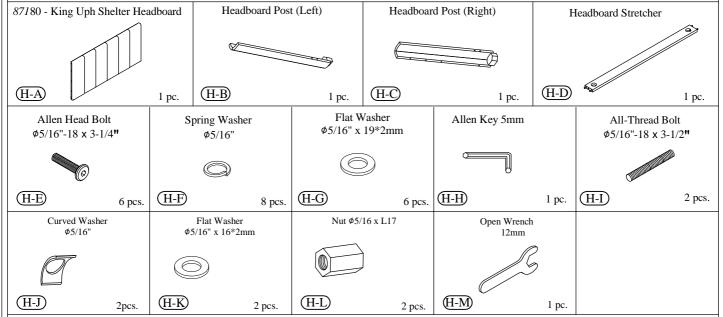
Page 1 of 4

Made in Viet Nam
King Uph Bed

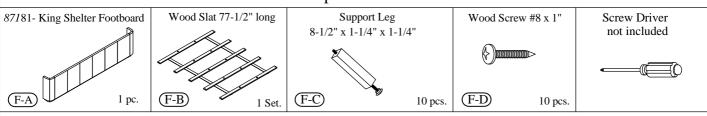
Warning

- Be sure to check all packing material carefully for small parts, which may have come loose inside the carton during shipment.
- To prevent possible scratches and damage, this furniture MUST BE ASSEMBLED BY TWO PEOPLE on a soft surface such as a blanket or carpet.

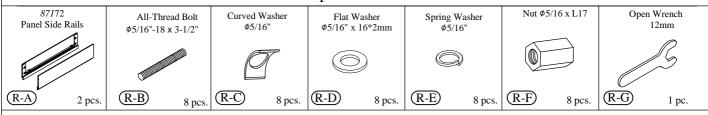




Hardware and Parts packed with the Footboard



Hardware and Parts packed with the Bed Rail

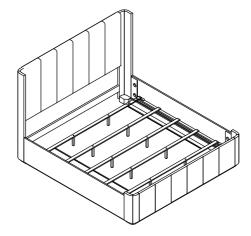


King Bed

87180 -- King Uph Shelter Headboard

87181 -- King Shelter Footboard

87172 -- Queen-King Side Rails





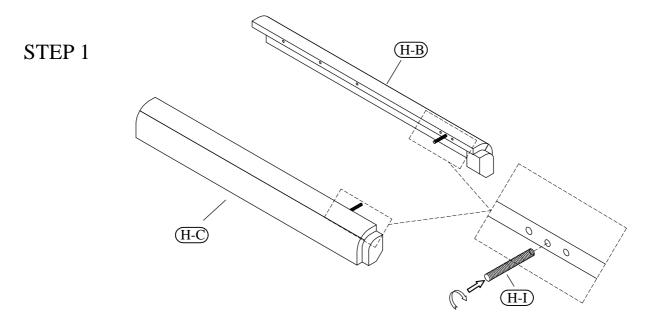
email: <u>info@riverside-furniture.com</u>

SARIEL Bedroom Assembly Instructions

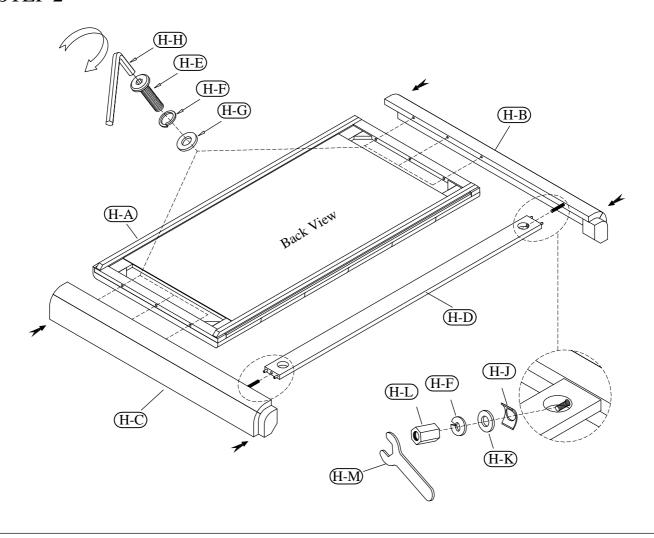
Made in Viet Nam King Uph Bed

King Bed

87180 -- King Uph Shelter Headboard



STEP 2





email: info@riverside-furniture.com

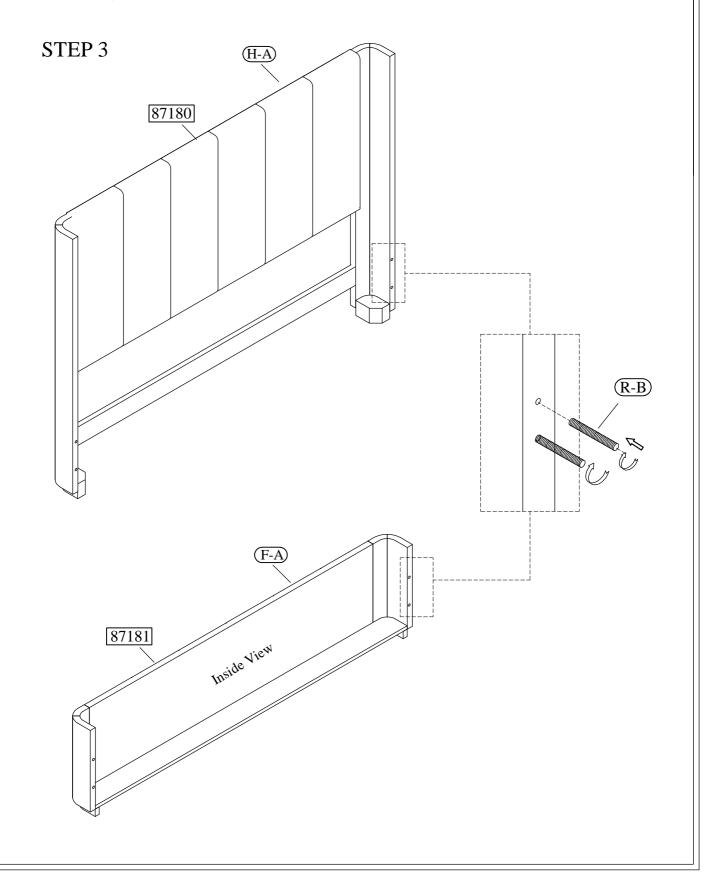
SARIEL Bedroom Assembly Instructions

Made in Viet Nam King Uph Bed

King Bed

87180 -- King Uph Shelter Headboard

87181 -- King Shelter Footboard



email: info@riverside-furniture.com

SARIEL Bedroom Assembly Instructions

Page 4 of 4

Made in Viet Nam
King Uph Bed

