





reddot winner 2024 best of the best

GOURMET AI[™] & WI-FI ENABLED

Innovative Gourmet AI[™] technology¹ identifies your food and automatically makes 10 delicious recipe suggestions.² The high-definition Gourmet AI[™] Camera allows you to remotely view inside the cavity in real-time via your smart device, record time-lapses, take pictures and even share them online.³

STEAM-COMBI CONVECTION OVEN

Versatile oven combines steam and convection cooking for gourmet results. The convection system cooks food quickly and evenly while steam helps to preserve texture, appearance and taste.

STEAM SOUS VIDE COOKING MODE

Enjoy sous vide results right in the spacious oven, without preheating. Achieve delicious results that are moist and tender on the inside, crisp and flaky on the outside, all with minimal effort.

SPEED-CLEAN[™]

Makes fast work of cleaning a lightly-soiled oven with just a ten minute cycle, using only water.

AIR FRY

Air Fry crunchy favorites like hors d'oeuvres, wings, fries and more while saving counter space. High temperatures and the convection fan work together to deliver the flavor and crunch you crave with little to no oil.

Innovation

Wi-Fi Enabled for ThinQ° Control with iPhone / Android App	Yes
ThinQ Care	Yes
ThinQ UP	Yes
Voice Control	Yes (Google Assistant, Amazon Alexa)
Scan-to-Cook	Yes
Gourmet Al [™] Camera	Yes
Gourmet Al [™] Features	· · · ·

Menu Recommendation, RealTime View Monitoring (Snapshot), Cook Record

Remote Operation	Yes
Smart Diagnosis	Yes

Style

Color	Satin Stainless Steel
Handle Design	Transitional
Door Feature	InstaView [®] Window
GlideShut [™] Door	Yes

Oven Features & Performance

Oven Type	Steam-Combi Convection
Capacity	4.7 cu. ft.
Cooking Modes	· · · · · · · · · · · · · · · · · · ·

Convection Bake, Convection Roast, Bake, Broil, Steam Cook (Steam-Combi, Steam Sous Vide), Warm, Proof, My Recipe, RapidHeat Roast+, Auto Cook, Air Fry

Interior Color	Blue
Oven Cleaning	Self Cleaning & Speed-Clean™

©2025 LG Electronics USA, Inc. All rights reserved. "Signature Kitchen Suite" and the Signature Kitchen Suite logo are registered trademarks of LG Electronics Inc. Design, features and specifications are subject to change without notice. Specifications are for planning purposes only. Consult the product's installation instructions for final dimensional data and other details prior to making cutouts or custom panels. Consult with a heating and ventilation engineer for your specific ventilation requirements. Non-metric weights and measurements are approximate. Smart features require Internet access.

1-855-790-6655 | www.signaturekitchensuite.com

¹Wi-Fi connection and loading the ThinQ^{*} app on a smart device is required to access Gourmet Al[™] feature. ² Recipe suggestion is made from pre-loaded 80 Auto Cook recipes. Keep camera lens and oven door clean and free of obstruction. Accuracy may vary based on usage conditions. ³ Signal may vary depending on Wi-Fi connection. Time-lapse videos are available in 5/10/20 seconds increments and will be captured starting at least 4 minutes into the cook time. Time-lapse videos are stored for 72 hours, and up to 10 videos can be stored at once.

Oven Features & Performance (Continued)

Variable Cleaning Time	Self Cleaning (3,4,5 hrs), Speed-Clean [™] (10 min.)
Variable Broil	Yes (Full,Center / High,Med,Low)
Broil Element	2,900 W / 1,500 W
Bake Element	2,500 W
Steam Element	1,960 W
Oven Racks	1 Gliding, 1 Heavy Duty, 1 Offset
Rack Positions	5
Oven Meat Probe	Yes
Automatic Shut Off (After 12 hrs.)	Yes
Star-K Certified Sabbath Mode	Yes
Interior Oven Lights (Auto & Manual)	4 LED, 2 Halogen
Convection System	True Convection
Convection Conversion	Yes
Convection Element	2,000 W
Proof	Yes
Variable Warm	Yes (High: 200°F, Med: 170°F, Low: 140°F)

Controls

Controis	
Oven Controls & Display	7 Inch TFT LCD Touch Screen
Electronic Clock & Timer	Yes
Control Lock Function	Yes
Delay Start Time	Yes
My Recipe Menu	40
Preheat Alarm Light	Yes
Audible Preheat Signal	Yes
Cooking Complete Reminder	Yes (Mute, Low, High)
Temperature Display (F or C)	Yes
Language Options	English, Spanish, French
Smart Function	Wi-Fi / Smart Buzzer

Technical Specs

Rating (240V / 208V)	6.1 kW / 4.6 kW
Required Power Supply	240V / 208V, 30 Amp

SKS SIGNATURE KITCHEN SUITE

Dimensions and Weight

Overall Width (inches)	29 3/4
Overall Depth Including Door (inches)	24 5/8
Overall Depth Including Handle (inches)	26 29/32
Overall Depth with Door Open (inches)	46 3/8
Overall Height (inches)	29 7/16
Size of Water Tank	1 Liter
Net Weight (approx.)	139 lbs
Shipping Weight (approx.)	183 lbs

Accessories

Included Accessories

Broiler Pan, Grid, Meat Probe, Heavy Duty Rack, Offset Rack, 1 Gliding Rack, Air Fry Rack

Warranty Summary*

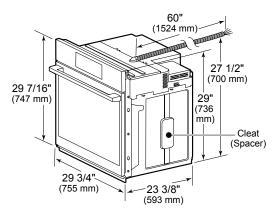
Limited Warranty, Parts & Labor

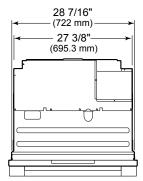
3 Years

*These warranties give you specific legal rights and you may have other rights that vary from state to state. For complete warranty details, refer to your Use & Care manual.



PRODUCT DIMENSIONS





CUTOUT DIMENSIONS - PROUD INSTALLATION IN WALL CABINET 5 (127 mm) C 1" . (25 mm) Junction • FP FP Box Conduit 30" Opening (762 mm) 28 1/2" Min. (724 mm)< 29 1/8" Min. 23" 28 5/8" Max. (740 mm) (584 mm) (727 mm) 29 3/16" Max. (741 mm) 24" (610 mm) -6 31" (787 mm)

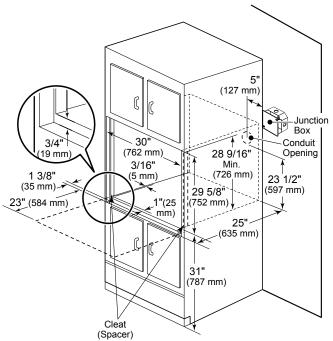
CUTOUT DIMENSIONS - UNDER-COUNTER PROUD INSTALLATION

Gas or electric cooktops may be installed over this oven. See cooktop installation instructions for cutout size. See label on top of oven for approved cooktop models. 240 V / 208 V junction box location 25" (Junction box may be in adjacent cabinet.) For a 30" (762 mm) gas cooktop, gas (635 mm) and electrical connections must be located in an adjacent accessible location to the right. 5 For a 36" (914 mm) gas cooktop, the connections may be made to the left. 88 D 29 1/8" Min. (740 mm) -36" 23 1/2" Min. 29 3/16" Max. (914 mm) (597 mm) (741 mm) typical above support countertop platform 28 1/2" Min. height (724 mm) -28 5/8" Max. ß (727 mm) Top and/or side fillers may be necessary if unit is positioned between existing cabinets. Be sure they are 24" (610 mm) attached securely, because they will anchor the oven in the cabinets. Ĵ2 3/4" (70 mm) ~ 4" (102 mm) Allow 11/16" (1.7 cm) overlap on top of oven, 11/16" (1.7 cm) overlap on side edges of cutout and 11/16" (1.7 cm) overlap on bottom of oven.

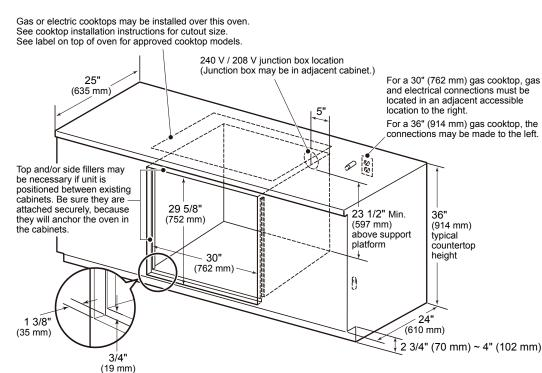
Page 3 of 4 | Effective 7/25



CUTOUT DIMENSIONS – FLUSH INSTALLATION IN WALL CABINET



CUTOUT DIMENSIONS - UNDER-COUNTER FLUSH INSTALLATION



Page 4 of 4 | Effective 7/25