42 x 72 & 42 x 56 **Portsmouth Table**

(052, 053 Dining)

(083 Balcony)

(086, 085 Bar)



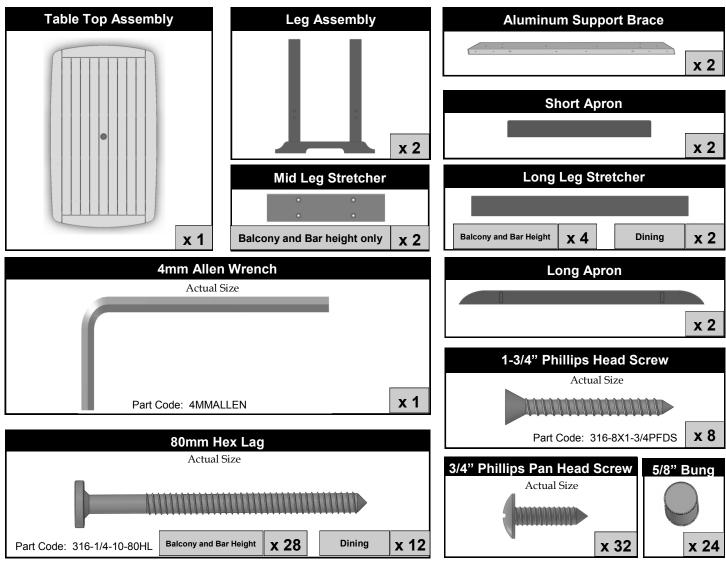


MADE IN RHODE ISLAND

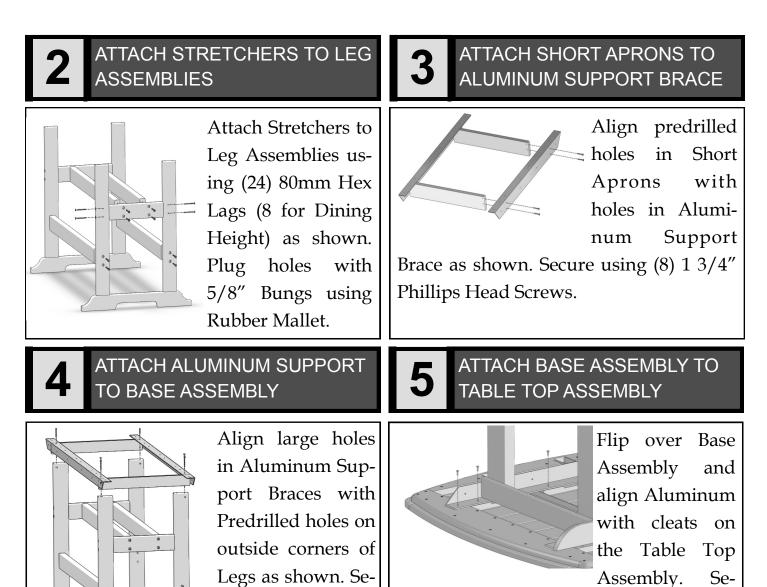
ASSEMBLY INSTRUCTIONS

PLEASE READ INSTRUCTIONS COMPLETELY BEFORE BEGINNING. Carefully remove contents from box. Make sure that all parts and hardware are included using the Parts List below.

Tools Required: 4mm Allen Wrench (included); #2 Phillips Head Screwdriver; **Rubber Mallet**



WARRANTY QUESTIONS OR COMMENTS PLEASE CALL TOLL FREE AT 1-800-809-3114



cure using (20) 3/4" Pan Head Screws.

ATTACH LONG APRONS.

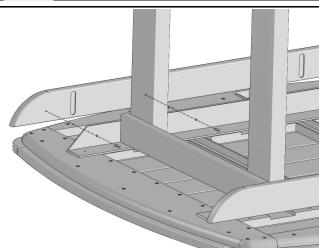
6

using

80mm Hex Lags.

(4)

cure



Align Long Aprons with Aluminum Support Brace. Ensure that pockets in Long Apron are aligned with Screws used to attach Short Aprons. Secure using (12) 3/4" Pan Head Screws thru Aluminum Support Brace.