

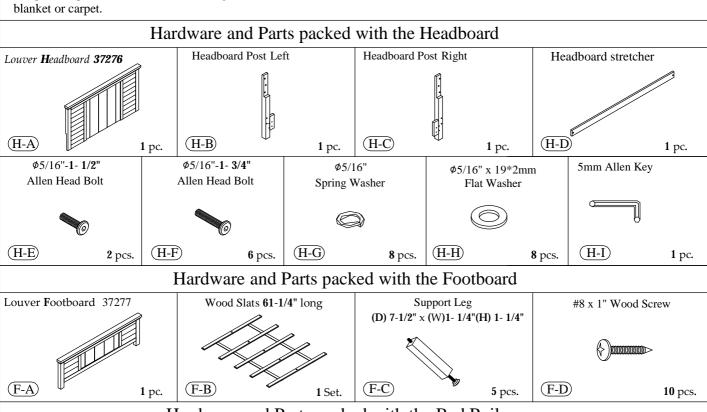
email: info@riverside-furniture.com

Cora Bedroom Assembly Instructions

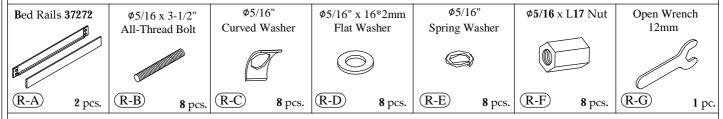
Made in Viet Nam
Queen Louver Bed

Warning:

- Be sure to check all packing material carefully for small parts, which may have come loose inside the carton during shipment.
- To prevent possible scratches and damage, this furniture MUST BE ASSEMBLED BY TWO PEOPLE on a soft surface such as a blanket or carpet.

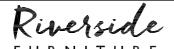


Hardware and Parts packed with the Bed Rail



5/0 Queen Bed 37276 -- 4/6-5/0 Louver Headboard 37277 -- 5/0 Louver Footboard 37272 -- 5/0-6/6 Panel Bed Rails





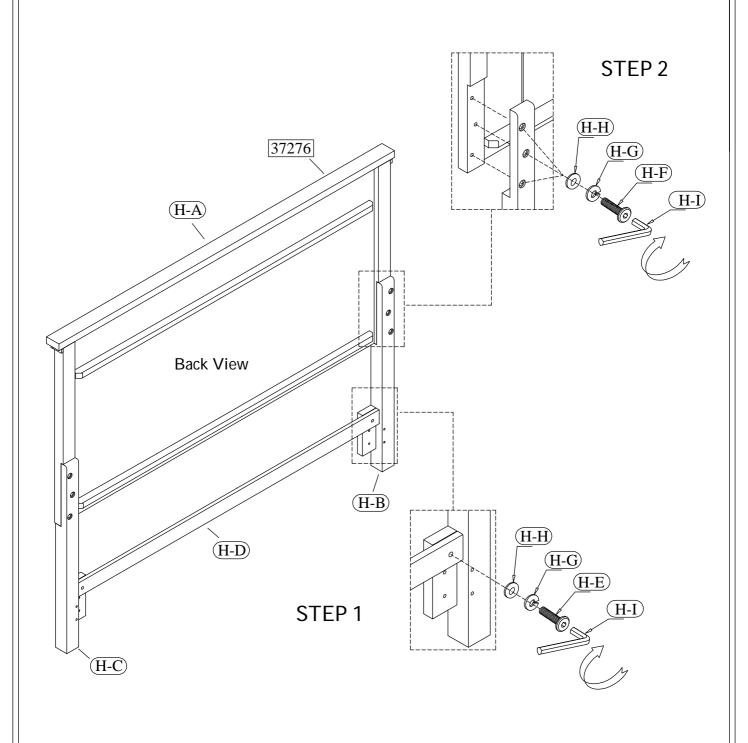
email: <u>info@riverside-furniture.com</u>

Cora **B**edroom **A**ssembly Instructions

Page 2 of 5

Made in Viet Nam
Queen Louver Bed

<u>5/0</u> Queen <u>Bed</u> <u>37276 -- 4/6-5/0</u> Louver **H**eadboard



Page 3 of 5

Riverside

email: <u>info@riverside-furniture.com</u>

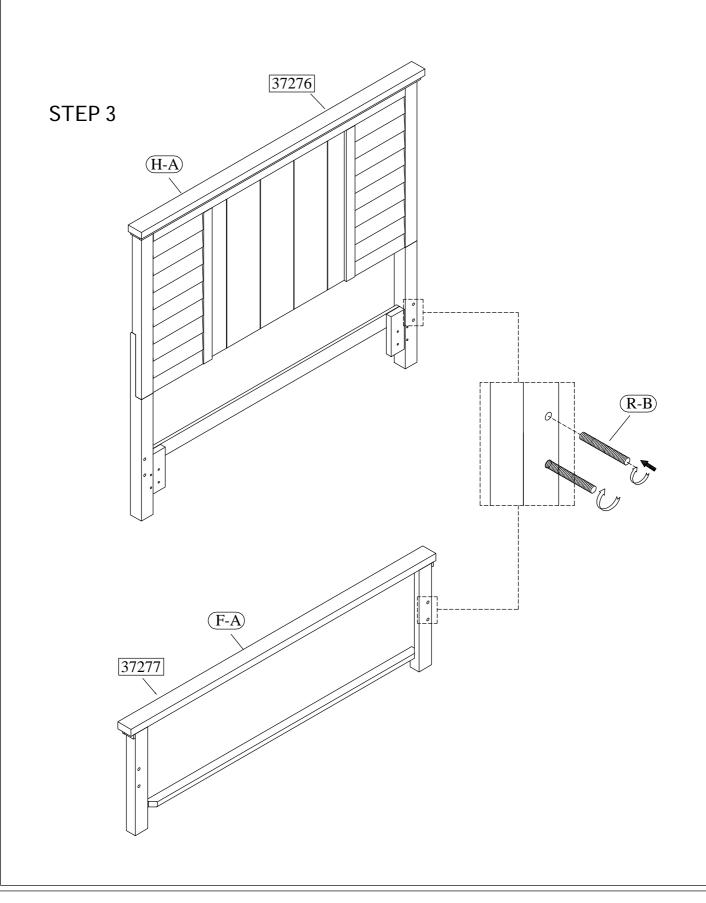
Bedroom **A**ssembly Instructions

Cora

Made in Viet Nam
Queen Louver Bed

5/0 Queen **B**ed

37276 -- **4/6-5/0** Louver **H**eadboard **37277** -- **5/0** Louver **F**ootboard



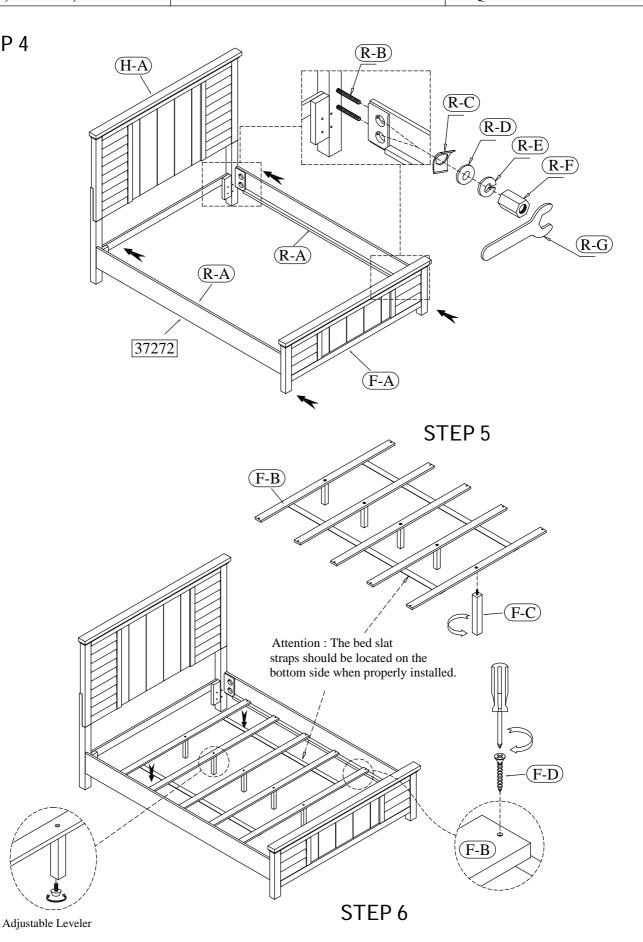
email: <u>info@riverside-furniture.com</u>

Cora **B**edroom **A**ssembly Instructions

Page 4 of 5

Made in Viet Nam
Queen Louver Bed







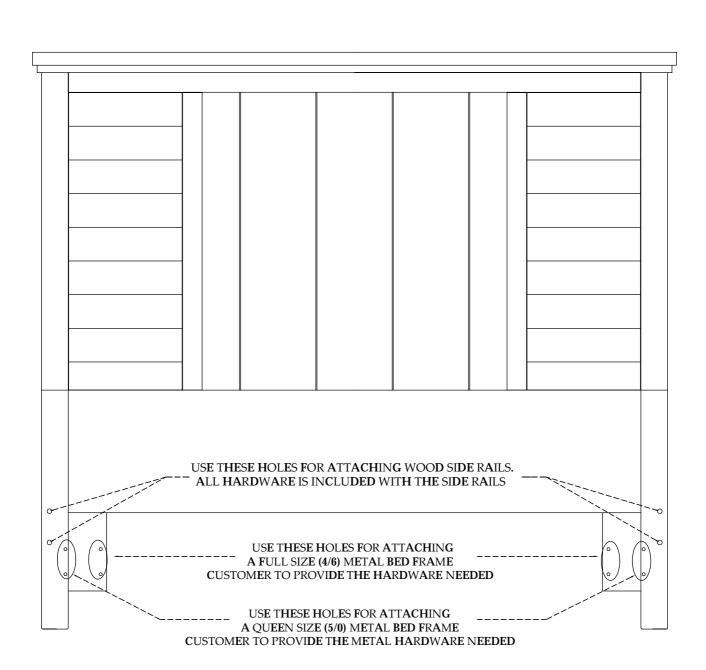
email: info@riverside-furniture.com

Cora Bedroom Assembly Instructions

Made in Viet Nam
Queen Louver Bed

Page 5 of 5

<u>5/0 Queen Bed</u> <u>37276 -- 4/6-5/0 Louver Headboard</u>



4/6 & 5/0 Bed
THE HEADBOARD MAY BE USED ALONE WITH
A QUEEN OR FULL SIZE METAL BED FRAME.