

3810-SECT in Leather 824-70



3810-SECT in Leather 824-40

FLEXSTEEL®

© Flexsteel Industries, Inc. | Last Updated 05/22

Arlo | 3810

233 58 19 57 59	FEATURES
	Flexsteel Spring Unit
•	DualFlex
	Back Construction
•	Attached
	Seat Construction
•	Attached
	Seat Cushion(s)
•	High-Density (HC)

Standard

o Optional

PRODUCT DIMENSIONS	OVERALL			SEAT					
	Height	Width	Depth	Height	Width	Depth	Arm Height	Open Depth	Wall Clearance
Straight Console -72	43″	8″	36″	24″	8″	22″	24″		
Full Wedge -233	43″	65″	42″	20″	42″	25″	20″		
RAF Recliner -58	43″	32″	42″	20″	24″	22″	26″	70″	8″
Armless Chair -19	43″	26″	42″	20″	26″	23″	21″		
LAF Recliner -57	43″	32″	42″	20″	24″	22″	26″	70″	8″
Armless Recliner -59	43″	26"	42″	20″	26″	22″	20″	70″	8″

NOTES

Storage console features two cup holders and space to house remotes, magazines and other items

Handle-activated recline system on the side of both arms allows you to manually adjust between sitting and reclining

Pull-tufted, triple-divide back cushions support your back and have distinctive look

Rounded pad-over track arms enhance comfort and provide additional forearm support $% \left(1\right) =\left(1\right) \left(1\right$

Contoured seats with chaise pads for a comfortable, tailored look

Built to last with our DualFlex Spring System $^{\text{TM}}$ —sturdy steel ribbons attached to flexible coils that offer a wide range of motion and durability

Attached back and seat cushions stay right where you want them, keeping you comfortable and your space tidy

High-density cushions consist of a high-resiliency, high-density polyurethane foam core with a soft fiber wrap that ensures comfort as you sit and recline

Available in durable leather upholstery that holds up in the most demanding environments

Available in more than 50 leather options to suit any décor

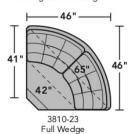
Removable backs allow for easy lifting and maneuvering through doorways $% \left(1\right) =\left(1\right) \left(1\right) \left($

Footrest easily lowers when you apply pressure in a downward motion

3810 Arlo Sectional | Components & Configurations

Sectional Components

LAF = Left-Arm-Facing RAF = Right-Arm-Facing

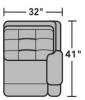




32" 41"

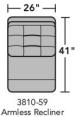
3810-57 LAF Recliner 3810-57M LAF Power Recliner 3810-57H LAF Power Recliner with Power Headrest 3810-57L LAF Power Recliner with Power Headrest

and Lumbar

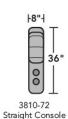


3810-58 RAF Recliner 3810-58M RAF Power Recliner 3810-58H RAF Power Recliner with Power Headrest 3810-58L RAF Power Recliner with Power Headrest

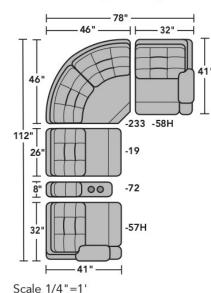
and Lumbar




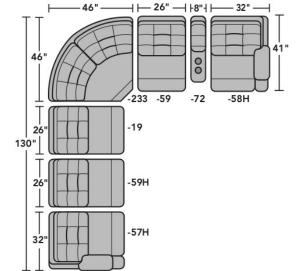
3810-59 Armless Recliner 3810-59M Armless Power Recliner



Sectional Sample Configurations







-41"----

