# FRIGIDAIRE.

# FFTA1033U2



### SIGNATURE FEATURES

# Effortless™ Remote Temperature Control

Remote control thermostat precisely maintains preset room temperature, so you can remain comfortable at all times.

# Programmable 24-Hour On/Off Timer

With the 24-Hour On/Off Timer, you can ensure your home will be cool and comfortable when you want it to be without having to worry about running up your utility bills. The built-in timer allows you to preset the unit to turn on and off in half-hour increments.

### **Energy Saver Mode**

Reduce your utility bills in this mode. It cools similarly to central air, with the unit turning on and off at different intervals to ensure the room temperature stays at the set temperature.

### Multi-Speed Fan

Features three different fan speeds, for more cooling flexibility.

## HOME COMFORT

THROUGH-THE-WALL AIR CONDITIONER

#### PRODUCT DIMENSIONS

Height	14-9/16"
Width	24"
Depth	20-5/8"

#### MORE EASY-TO-USE FEATURES

#### Sleep Mode

With Sleep Mode, the temperature gradually increases a few degrees over the evening, saving energy and creating a comfortable environment during the evening hours.

#### Remote Control

Offers you the flexibility to control the temperature and fan speed from anywhere in the room

# Easy-to-Clean Washable Filter

Capture dust from the air and keep your air conditioner working efficiently with our easy-to-clean washable filter.

#### Power Cord

Comes with an extra long three-prong cord — makes extension cords unnecessary.

#### Effortless™ Restart

Automatically resumes operating at its previous settings when power is restored to your unit.

#### Clean Filter Alert

Alert notifies you when your filter needs to be cleaned so you don't have to keep track of it yourself.

#### Ready-Select® Controls

Easily select options with the touch of a button.

#### **CERTIFICATIONS**

**ENERGY STAR®** 



PERFORMANCE	BTUs
Cool	10,000/9,800



					C	

BTU (Cool)	10,000/9,800
Dehumidification (Pints/Hour)	2.2
Cool Area (Up To Sq. Ft.)	450
Combined Energy Efficiency Ratio	10.6
Energy Efficiency Ratio	10.6
ELECTRICAL	
Volts	230/208
Amps (Cool)	4.5/4.8

940/920

LCDI (6-15P)

5.5'/6'

Yes

AHAM

R410a

91 Lbs.

#### FFATURES

Watts (Cool)

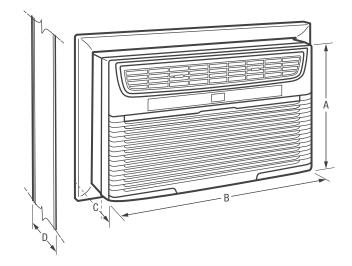
Plug Type (NEMA)


Length of Power Cord (Min./Max.)

FEATURES	
Electronic Controls	Ready-Select® Controls
Fan Speeds (Cool/Fan)	3/3
Low Voltage Start-Up	Yes
Auto Cool Function	Yes
Energy Saver Mode	Yes
Sleep Mode	Yes
Filter Check	Yes
24-Hour On/Off Timer	Yes
Clean Air Ionizer	
Remote Control	Full-Function Remote Thermostat
Air CFM (High/Med/Low)	290/265/253
Air Direction Control	6-Way
Fresh Air/Exhaust Vent/Closed	No/No/Yes
Filter Type	Easy-to-Clean Washable Filter
Filter Access	Slide-Out
Slide-Out Chassis	
Warranty <sup>1</sup>	Yes
OPTIONAL ACCESSORIES	
Through-The-Wall 18" Sleeve Kit	PN# 5304514430
Trim Kit (for larger existing sleeve)	Included
Architectural-Style Exterior Louvered Grille	PN# 5304515640

#### PRODUCT DIMENSIONS

A-Height	14-9/16"	
B-Width	24"	
C-Depth	20-5/8"	
D-Max. Wall Thickness	18"	
SLEEVE CUTOUT DIMENSIONS		
SLEEVE CUTOUT DIMENSIONS Height	15-5/8"	





CERTIFICATIONS

ENERGY STAR®

SPECIFICATIONS

Refrigerant

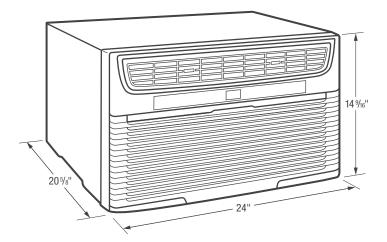
Shipping Weight (Approx.)

Warranty five (5) years full parts and labor.

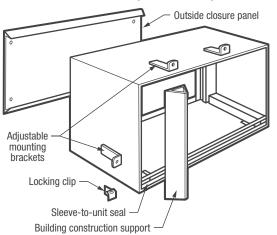
Performance



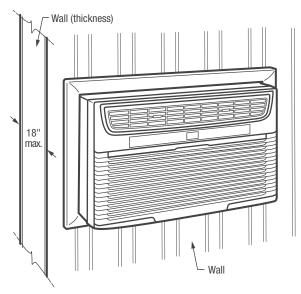




# Through-The-Wall 18" Sleeve Kit (PN# 5304514430)



# Through-The-Wall Installation





# INSTALLATION SPECIFICATIONS

- Product Shipping Weight (approx.) 91 Lbs.
- Single phase 3-wire cable, 230/208 Volt, 60 Hertz AC only electrical supply with ground required on separate circuit fused on both sides of line.
- Voltage Rating 230V/208V/60 Hz
- Amps @ 230/208 Volts = 4.5/4.8 Amps
- Recommended Circuit Breaker 15 Amps
- $^{\circ}$  Unit equipped with 230/208V 3-wire power supply cord, NEMA plug type 6-15P, approximately 72" long.
- Unit's increased performance characteristics result from two rear intakes.
   For unit to operate at maximum efficiency, carefully follow complete, detailed new or replacement installation instructions provided in Product Installation Guide on web
- Unit requires rearward slope when installation is complete, to allow condensate to drain from rear of sleeve.

#### **NEW INSTALLATION**

- For new installation, Frigidaire\* Through-The-W all 18" Sleeve Kit PN# 5304514430 available. Recommended for proper installation.
- Through-the-wall installation requires 18" maximum wall thickness.
- For energy-saving purposes, install unit in shady location, preferably a northern exposure; and do not block airflow inside with blinds, curtains or furniture; or outside with shrubs, enclosures or other buildings.

## REPLACEMENT INSTALLATION

- When replacing existing air conditioner with new unit, refer to Product Installation Guide on web to identify existing wall-sleeve manufacturer and size compatibility. If proper installation and slope are suspect, then correct installation of Frigidaire\* Through-The-Wall 18" Sleeve Kit PN# 5304514430 recommended.
- Use of existing wall sleeve to mount new unit requires original sleeve be in sound structural condition with rear grille that attaches securely, or rear flange that serves as stop for unit.
- Preferable installation option, for increased efficiency and possibility of drafts reduced, requires existing rear grille (mounted to sleeve) be replaced with new unit's rear air-directional louvered grille (provided in accessory kit, shipped with unit). Non-preferable installation option of directly mounting rear louvered grille to unit can be considered, requiring grille be mounted to unit prior to sleeve installation.
- Existing decorative exterior grille may be left in place, provided that proper air-directional rear louvered grille is installed.
- For installation into larger existing sleeve, optional Trim Kit is included.

#### **OPTIONAL ACCESSORIES**

- Through-The-Wall 18" Sleeve Kit (PN# 5304514430).
- Trim Kit (for larger existing sleeve) Included.
- Architectural-Style Exterior Louvered Grille (PN# 5304515640).



Note: For planning purposes only. Always consult local and national electric, gas and plumbing codes. Refer to Product Installation Guide for detailed installation instructions on the web at frigidaire.com.

Specifications subject to change. Accessories information available on the web at frigidaire.com.