

# 36" Built-In All Refrigerator

In a dual installation with all freezer model BI-36F, the all refrigerator model BI-36R offers maximum refrigeration capacity. The new air purification system continuously scrubs odors, bacteria, ethylene gas and contaminants to keep food fresh. Framed, overlay, flush inset and stainless steel design options are available. The flush inset installation option allows the unit to sit flush with surrounding cabinetry. Model BI-36R is ENERGY STAR® qualified.



#### **FEATURES**

- Electronic microprocessor constantly monitors entire unit to ensure proper food storage environment.
- Air purification system reduces odors, bacteria, viruses and ethylene gas.
- Illuminated touch control panel.
- Bright interior lighting throughout, including storage drawer area.
- Adjustable spill-proof glass shelves, door shelves and dairy compartment.
- Soft-close crisper and deli drawers form a lower temperature zone ideal for produce and meats.
- Easy-access flip-up grille.
- Informational freshness cards.

MODEL OPTIONS	BI-36R/O	BI-36R/S/TH	BI-36R/S/PH
Design	Overlay/Framed/Flush Inset	Stainless	Stainless
Grille	Panel	Stainless	Stainless
Handle	*	Tubular	Pro

<sup>\*</sup>Handle not included to allow for design flexibility.

### **INTERIOR FEATURES**

Refrigerator

23.3 cu ft Capacity

Air Purification System

- 4 Adjustable Glass Shelves
- 1 Stationary Glass Shelf
- 1 High-Humidity Drawer with Dividers
- 2 Storage Drawers with Dividers
- 3 Adjustable Door Shelves
- 2 Stationary Door Shelves
- Adjustable Dairy Compartment

# ACCESSORIES

- Grilles for 83" or 88" finished height (84" is standard).
- Framed front panel in white or stainless steel.
- Flush inset and dual flush inset panels in stainless steel with tubular or pro handle.
- · Custom front panel mounting kit.
- Dual installation kit with or without dual wide grille, 84" finished height.
- Side panel in white or stainless steel.
- Stainless steel kickplate.
- Framed grille insert and full-length handle.
- Stainless steel tubular and pro handles.
- · Dozen egg container.
- · Replacement air purification cartridge.
- Retrofit kit for 600 series panels.
- 90° door stop.

Accessories are available through your Sub-Zero dealer. For local dealer information, visit the find a showroom section of our website, subzero.com.





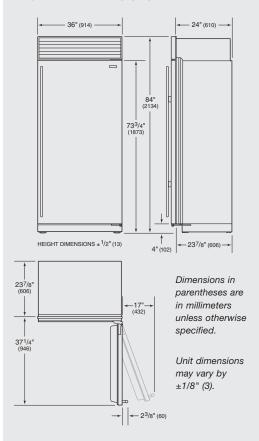
Flip-up grille.

Air purification system.





# **OVERALL DIMENSIONS**



## **SPECIFICATIONS**

Overall Dimensions	36"W x 84"H x 24"D	
Door Clearance	Standard 37 <sup>1</sup> / <sub>4</sub> " Flush Inset 37 <sup>3</sup> / <sub>4</sub> "	
Opening Width Flush Inset Width	35 <sup>1</sup> /2" 38"	
Opening Height Flush Inset Height	83 <sup>3</sup> / <sub>4</sub> " 84"	
Opening Depth Flush Inset Depth	24" 26 <sup>3</sup> / <sub>16</sub> "	
Electrical Requirements	115 V AC, 60 Hz 15 amp circuit	
Shipping Weight	420 lbs	

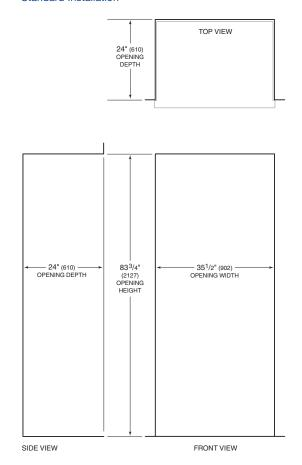
# **INSTALLATION NOTES**

Built-In models may be used in a standard installation or in a flush inset installation which allows the unit to be flush with surrounding cabinetry.

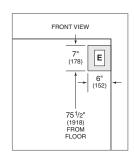
Complete installation specifications, including panel sizes, can be found on our website, subzero.com/specs.

### INSTALLATION SPECIFICATIONS

### Standard Installation



### Location of Electrical Supply



## Flush Inset Installation

