

BEDROOM COLLECTION







# Beautiful furniture starts with a blank

palettesbywinesburg.com

# COLLECTION







Jandwood Options Before construction, style, design, or color

Before construction, style, design, or color combinations, a furniture builder must understand wood species.

Our experts have developed a Wood Guide to inform you about each individual species of wood: their history, usage, natural markings, coloration and other common facts including proper care and the use of polishes and cleaners.

The beauty of solid wood is the natural markings, giving each piece its own unique fingerprint, making no two pieces alike.

inigh Options

Fine finishing is our last step, but it makes the biggest difference. Our expert craftsmen can apply over 22 different stains or paint colors to each of the wood species. We then carefully apply the highest quality conversion varnish in our dust-proof facility, providing you with a beautiful product. It is recommended to always view actual wood samples for accurate color representation.

### starts with you

#### BEDS

Our

TR

120

Spindle Beds			4
Panel Beds			6
Gridwork Beds	 	 	8

NIGHTSTANDS	12
CHIFFEROBES	14
DRESSERS & MIRRORS	15
CHESTS	16
ARMOIRES	18
FINISHING OPTIONS	19



The Atwood Spindle collection updates the Craftsman style interior with the added interest of a contemporary loft. The simple, quality workmanship is the hallmark of this collection.

ATWOOD SPINDLE BED ITEM NUMBERS	CALIFORNIA KING	KING	QUEEN	FULL	TWIN
Bed with High Footboard	08111	08112	08113	08114	08115
Bed with Low Footboard	08121	08122	08123	08124	08125
Bed with Rail Footboard	08131	08132	08133	08134	08135
Bed with Drawers on Right (18" H)	08141	08142	08143	08144	08145
Bed with Drawers on Left (18" H)	08151	08152	08153	08154	08155
Bed with Drawers on Both Sides (18" H)	08161	08162	08163	08164	N/A
Bed with Drawers on End (22" H)	08171	08172	08173	08174	08175

Twin size beds are not available with drawers on both sides. Twin size beds with drawers on end only come with one drawer due to size limitations.

Pictured from left to right: Atwood Dresser 7, item ATD08280 with Mirror 4, item ATD08304, Atwood Chest 9, item ATD08272, Atwood Spindle Queen bed with Low Footboard, item ATD08123, Atwood Nightstand 1, item ATD08241. This group was crafted using solid Rustic Cherry with our #104 Seely stain, Atwood standard hardware, item BP19008-SS.

Headboard



California King Spindle Bed, High Footboard Item ATD08111 | 75.75" (W) x 89.75" (D) x 52" (H)



King Spindle Bed, High Footboard Item ATD08112 | 80.25" (W) x 85.75" (D) x 52" (H)



Queen Spindle Bed, High Footboard Item ATD08113 | 63.75" (W) x 85.75" (D) x 52" (H)



Full Spindle Bed, High Footboard



Twin Spindle Bed, **High Footboard** Item ATD08114 | 58.25" (W) x 80.75" (D) x 52" (H)) Item ATD08115 | 42.75" (W) x 80.75" (W) x 52" (H)



King Spindle Bed, Rail Footboard Item ATD08132 | 80.25" (W) x 85" (D) x 52" (H)





King Spindle Bed, End Drawers Item ATD08172 | 80.25" (W) x 85.75" (D) x 52" (H)



King Spindle Bed, Both Side Drawers Item ATD08162 | 80.25" (W) x 85.75" (D) x 52" (H)

See pages 12-18 for available options on accessory pieces. See page 19 for available wood types, stain, and hardware options.



BEDS

The Atwood Panel collection offers a pleasing transitional look. Elegant curves compliment the shaker panels with classic spin on an ultra-modern style.

ATWOOD PANEL BED ITEM NUMBERS	CALIFORNIA KING	KING	QUEEN	FULL	TWIN
Bed with High Footboard	08411	08412	08413	08414	08415
Bed with Low Footboard	08421	08422	08423	08424	08425
Bed with Rail Footboard	08431	08432	08433	08434	08435
Bed with Drawers on Right (18" H)	08441	08442	08443	08444	08445
Bed with Drawers on Left (18" H)	08451	08452	08453	08454	08455
Bed with Drawers on Both Sides (18" H)	08461	08462	08463	08464	N/A
Bed with Drawers on End (22" H)	08471	08472	08473	08474	08475

Twin size beds are not available with drawers on both sides. Twin size beds with drawers on end only come with one drawer due to size limitations.

Pictured from left to right: Atwood Nightstand 5, item ATD08245, Atwood Panel Queen bed with End Drawers, item ATD08473, Atwood Dresser 1, item ATD08247 with Mirror 3, item ATD08303. This group was crafted using solid Maple with our #400 Belair stain (bed & dresser base) and #317 Gravel stain (nightstand, mirror, & dresser top), Atwood standard hardware, item BP19008-SS.





California King Panel Bed, High Footboard Item ATD08411 | 75.75" (W) x 89.75" (D) x 52" (H)



King Panel Bed, High Footboard Item ATD08412 | 80.25" (W) x 85.75" (D) x 52" (H)



Queen Panel Bed, High Footboard Item ATD08413 | 63.75" (W) x 85.75" (D) x 52" (H)



 
 Full Panel Bed, High Footboard
 Twin Panel Bed, High Footboard

 Number of the state of



**King Panel Bed, Rail Footboard** Item ATD08432 | 80.25" (W) x 85.25" (D) x 52" (H)



King Panel Bed, Low Footboard Item ATD08422 | 80.25" (W) x 85.75" (D) x 52" (H)



Item ATD08472 | 80.25" (W) x 85.75" (D) x 52" (H)



King Panel Bed, Both Side Drawers Item ATD08462 | 80.25" (W) x 85.75" (D) x 52" (H)

See pages 12-18 for available options on accessory pieces. See page 19 for available wood types, stain, and hardware options.

BEDS

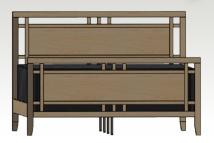
The Atwood Gridwork collection is a combination of clean lines and balanced proportions. The carefully calculated frames trim the beds with a unique and distinct approach that embellishes its sophisticated design giving an open and airy feel.

ATWOOD GRIDWORK BED ITEM NUMBERS	CALIFORNIA KING	KING	QUEEN	FULL	TWIN
Bed with High Footboard	08611	08612	08613	08614	08615
Bed with Low Footboard	08621	08622	08623	08624	08625
Bed with Rail Footboard	08631	08632	08633	08634	08635
Bed with Drawers on Right (18" H)	08641	08642	08643	08644	08645
Bed with Drawers on Left (18" H)	08651	08652	08653	08654	08655
Bed with Drawers on Both Sides (18" H)	08661	08662	08663	08664	N/A
Bed with Drawers on End (22" H)	08671	08672	08673	08674	08675

Twin size beds are not available with drawers on both sides. Twin size beds with drawers on end only come with one drawer due to size limitations.

Pictured from left to right: Atwood Dresser 3, item ATD08249 with Mirror 5, item ATD08305, Atwood Wardrobe 1, item ATD08253, Atwood Gridwork Queen bed with High Footboard, item ATD08613, Atwood Nightstand 6, item ATD08246. This group was crafted using solid Maple with our #230 Onyx stain, Atwood standard hardware, item BP19008-SS.





California King Gridwork Bed, High Footboard Item ATD08611 | 78.5" (W) x 88.5" (D) x 52" (H)

Queen Gridwork Bed, High Footboard

Item ATD08613

63.75" (W) x 86.5" (D) x 52" (H)



King Gridwork Bed, High Footboard Item ATD08612 | 80.25" (W)  $\times$  86.5" (D)  $\times$  52" (H)



 Twin Gridwork Bed, High Footboard

 Item ATD08615

 42.5" (W) x 79.5" (D) x 52" (H)



Full Gridwork Bed, High Footboard Item ATD08614 58.25" (W) x 81.5" (D) x 52" (H)



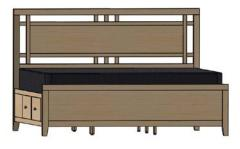
King Gridwork Bed, Rail Footboard Item ATD08632 | 80.25" (W) x 85.25" (D) x 52" (H)



King Gridwork Bed, End Drawers Item ATD08672 | 80.25" (W) x 86.5" (D) x 52" (H)



King Gridwork Bed, Low Footboard Item ATD08622 | 80.25" (W) x 86.5" (D) x 52" (H)



King Gridwork Bed, Both Side Drawers  $\mbox{Item}$  ATD08662  $\mid$  80.25" (W)  $\times$  86.5" (D)  $\times$  52" (H)

See pages 12-18 for available options on accessory pieces. See page 19 for available wood types, stain, and hardware options.





Pictured from left to right: Atwood Dresser 3, item ATD08249 with Mirror 5, item ATD08305, Atwood Wardrobe 1, item ATD08253, Atwood Gridwork Queen bed with High Footboard, item ATD08613, Atwood Nightstand 6, item ATD08246. This group was crafted using solid Maple with our #230 Onyx stain, Atwood standard hardware, item BP19008-SS.

Pictured: Atwood Nightstand 1, item ATD08241 with standard hardware, item BP19008-SS. Crafted using solid Rustic Cherry with #104 Seely stain.

1,1

ZALD THOLSH BTOST SHART

Style Options



Atwood Nightstand 1 Item ATD08241 24" (W) x 20" (D) x 26" (H)



Atwood Nightstand 2 Item ATD08242 24" (W) x 20" (D) x 26" (H)



Atwood Nightstand 3 Item ATD08243 24" (W) x 20" (D) x 26" (H)



Atwood Nightstand 7 Item ATD08240 24" (W) x 20" (D) x 26" (H)



Atwood Nightstand 6 Item ATD08246 28" (W) x 20" (D) x 30" (H)



Atwood Nightstand 5 Item ATD08245 28" (W) x 20" (D) x 30" (H)



Atwood Nightstand 4 Item ATD08244 28" (W) x 20" (D) x 30" (H)





Atwood Chifferobe 1 Item ATD08256 48" (W) x 20" (D) x 63" (H) Behind the door are two adjustable shelves.



Atwood Chifferobe 3 Item ATD08258 48" (W) x 20" (D) x 63" (H)



Atwood Chifferobe 2 Item ATD08257 48" (W) x 20" (D) x 63" (H) Behind the door are two adjustable shelves.



Atwood Chifferobe 4 Item ATD08259 48" (W) x 20" (D) x 63" (H) Behind each door are two adjustable shelves.





Atwood Dresser 1 Item ATD08247 62" (W) x 20" (D) x 36" (H)



Atwood Dresser 4 Item ATD08250 62" (W) x 20" (D) x 45" (H)



Atwood Dresser 2 Item ATD08248 66" (W) x 20" (D) x 36" (H)



Atwood Dresser 5 Item ATD08251 66" (W) x 20" (D) x 45" (H)



Atwood Dresser 3 Item ATD08249 72" (W) x 20" (D) x 36" (H)



Atwood Dresser 6 Item ATD08252 72" (W) x 20" (D) x 45" (H)



Atwood Dresser 7 Item ATD08280 56" (W) x 20" (D) x 36" (H)

Mirror 1 & 2 are recommended for use with Dresser 4, 5, and 6. Mirror 3 and 4 are recommended for use with Dresser 1, 2, 3, and 7. Mirror 5 is suitable for use with all our dressers.



Atwood Mirror 1 Item ATD08301 36" (W) x 1" (D) x 30" (H)



Atwood Mirror 2 Item ATD08302 42" (W) x 1" (D) x 30" (H)



Atwood Mirror 3 Item ATD08303 36" (W) x 1" (D) x 40" (H)



Atwood Mirror 4 Item ATD08304 42" (W) x 1" (D) x 40" (H)



Atwood Mirror 5 Item ATD08305 56" (W) x 1" (D) x 36" (H)



Style



**Atwood Chest 1** Item ATD08260 42" (W) x 20" (D) x 36" (H)



Atwood Chest 2 Item ATD08261 42" (W) x 20" (D) x 45" (H)



**Atwood Chest 3** Item ATD08262 42" (W) x 20" (D) x 56" (H)



**Atwood Chest 4** Item ATD08263 42" (W) x 20" (D) x 63" (H)



Atwood Chest 5 Item ATD08264 42" (W) x 20" (D) x 36" (H)



Atwood Chest 6 Item ATD08265 42" (W) x 20" (D) x 45" (H)



**Atwood Chest 7** Item ATD08266 42" (W) x 20" (D) x 56" (H)



**Atwood Chest 8** Item ATD08267 42" (W) x 20" (D) x 63" (H)



**Atwood Chest 9** Item ATD08272 36" (W) x 20" (D) x 56" (H)





Atwood Armoire 1 Item ATD08254 42" (W) x 22" (D) x 72" (H) Behind these doors are two adjustable shelves and a coat rod. Armoire 1 Top Only item ATD08254T Armoire 1 Bottom Only Chest item ATD08268B



Atwood Armoire 2 Item ATD08255 48" (W) x 22" (D) x 78" (H) Behind these doors are two adjustable shelves and a coat rod. Armoire 2 Top Only item ATD08255T Armoire 2 Bottom Only Chest item ATD08269B



Atwood Wardrobe 1 Item ATD08253 42" (W) x 22" (D) x 72" (H) Behind the doors is a fixed shelf 8" from the bottom, and two adjustable shelves plus a coat rod.



Atwood Lingerie Chest 1 Item ATD08270 28" (W) x 20" (D) x 56" (H)

Wood pion



We offer a variety of American Hardwoods.

Stain



Choose from a large palette of standard stains ranging from a natural light-honey, to a dark ebony style. To view color options visit your local store's Creation Center. Always view actual samples for color accuracy.

# Standard Hardware

plon



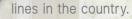
Each case includes a standard set of hardware specifically selected by our designers to compliment each style. Other hardware can be substituted. Visit your local Creation Center for additional options and pricing.

# Today we have evolved

From start to finish Palettes by Winesburg delivers a homegrown level of excellence that is available throughout the U.S. We know the processes of building solid wood furniture all the way down to its roots.

Winesburg Lumber began as a two-man logging operation more than three generations ago. Today we have evolved into one of the most complete custom dining lines in the country.

We help you create your own masterpiece that your family will enjoy for generations to come.





2871 US Route 62 Dundee, Ohio 44624 Authorized Dealer

