



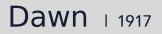


1917-55 in fabric 342-02

1917-55 in fabric 342-75



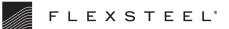
© Flexsteel Industries, Inc. | Last Updated 04/06/2021




Dawn | 1917

55	FEATURES Flexsteel Spring Unit DualFlex	PRODUCT DIMENSIONS	OVER Heigh		h Depth	SEAT Heigł	nt Widt	h Depth		Open t Depth	Wall Clearance
•	Back Construction Attached	Power Lift Recliner -55	41″	30″	36″	19″	19″	20″	24″	62″	16″
•	Seat Construction Attached										
•	Seat Cushion(s) High-Density (HC)										

• Standard • Optional



Stocked Colors



Grey **342-02** Fabric

2		

Stone **342-75** _{Fabric}

Printed samples may vary from actual swatches. Please refer to swatches for actual color.

NOTES

Transitional style

Colors: Grey and Stone

Upholstery Material: Fabric

Two-button, single motor hand wand controls lift and recline functions $% \left({{{\rm{TW}}}_{\rm{s}}} \right)$

A lay-flat mechanism will accommodate occupants weighing up to 350 pounds.

Power mechanisms allow you to smoothly recline to any position.

Two-button wired hand control on the right-hand side of the recliner allows you to control the recline and lift mechanisms. A single USB port is included on the top of the hand control.

A home feature returns the recliner to its original position.



